RESILIENT SEAT SWING CHECK LEVER WEIGHT DN80 - DN375 MODEL RSSC



FEATURES AND BENEFITS

- Idea for use on potable water and sewerage applications.
- Designed to prevent backflow in a pipeline
- Positive pressure holds the disc open avoiding fluctuations.
- Designed and tested in accordance with AS4794.
- AS4794 StandardsMark Certified product by SAI Global Licence No:SMK40161
- WaterMark Approved product by SAI Global Licence No: WMK26065
- Body and bonnet are made of high grade ductile iron to AS1831.
- Fusion Bonded Epoxy coating to AS4158 internally and externally providing longer life and excellent corrosion resistance.
- Full bore non clogging design restricts debris accumulation and reduces head loss.
- Ductile iron disc encapsulated with EPDM rubber approved to AS4020 suitable for contact with potable water.
- The EPDM encapsulated disc prevents corrosion, ensures drip tight closure and a long life.
- Extended shaft design allows installation of limit switches.
- Bonnet allows for easy access for cleaning and maintenance without having to remove from pipeline.
- Lifting lugs and Support feet for easy handling.

Options

- Alternative flange connections available on request
- Free Acting
- Open / Closed mechanical switches
- No Flow Proximity Sensors



TECHNICAL SPECIFICATION

Construction: Resilient Seat Swing Check Valve Size: 80mm - 375mm Pressure Rating: PN16 Face to Face: According to AS4794 Flange Drilling: AS4087 B5 (Table D) Coating: AS4158 Temperature Range: 0°~ 60° Pressure Testing: Shell—24 BAR Seat—16 BAR



APPLICATIONS

Challenger Valves and Actuators are the "*Right Choice for Valves and Actuation*" when quality matters.

Servicing industries such as: Water & Waste Water, Desalination, Pumping, Industrial Processing, Irrigation and General Industries.

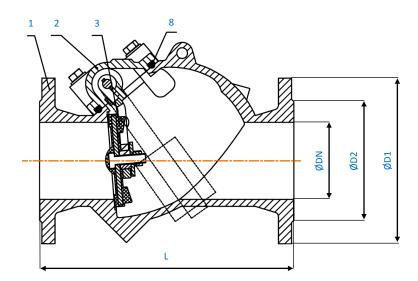
RESILIENT SEAT SWING CHECK LEVER WEIGHT DN80 - DN375 MODEL RSSC



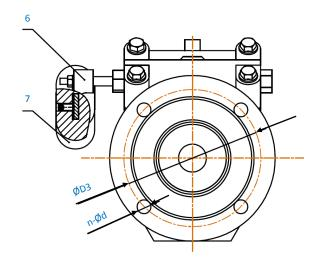
TECHNICAL : VALVE MATERIALS

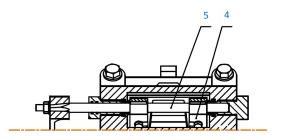
ITEM	COMPONENT	MATERIAL	GRADE
1	Body	Ductile Iron	AS1831 450-10
2	Bonnet	Ductile Iron	AS1831 450-10
3	Disc	Ductile Iron EPDM Encapsulated	AS1831 450-10 AS1646.2
4	Hinge	Stainless Steel	ASTM A351-CF8M
5	Shaft	Stainless Steel	ASTM A276-316
6	Lever	Ductile Iron	AS1831 450-10
7	Weight	Grey Cast Iron	AS1830 T220
8	Gasket	EPDM	AS1646.2





	DIMENSIONS								
DN	D1	D2	D3	n-Ød	L	Weight (Kg)			
80	185	122	146	4-18	260	20			
100	215	154	178	4-18	330	28			
150	280	211	235	8-18	410	56			
200	335	268	292	8-18	540	92			
250	405	328	356	8-22	640	164			
300	455	378	406	12-22	700	242			
375	550	463	495	12-26	820	410			





RESILIENT SEAT SWING CHECK LEVER WEIGHT DN80 - DN375 MODEL RSSC



OPTION: NO FLOW PROXIMITY SWITCH & CAM

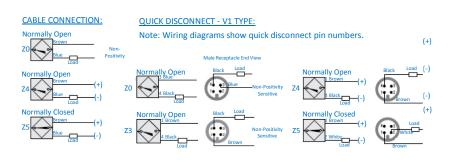
FEATURES AND BENEFITS

- 5 to 12mm sensing ranges
- 18mm threaded barrels
- LED target indication
- Normally open and normally closed models
- Cable and Micro (M12) quick disconnect models

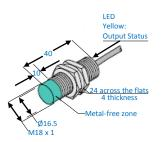
FUNCTION

The NBN8-18GM40-ZO proximity sensors achieves position sensing via SS bolt passing within 8mm of the sensor. The SS bolt is attached to the lever arm cam for positive range indication.

WIRING DIAGRAMS - 2-Wire DC



DRAWING NO.2 - 8mm Sensing Range



TECHNICAL SPECIFICATION

Supply Voltage:

Load Current (l.): Leakage Current: (Off-State) Output: (NB B/BN Models) - 5-60 VDC (NCB/NCN Models) - 3.5-30 VDC 100mA max. (NB B/BN Models) - \leq 0.5mA (NCB/NCN Models) - \geq 0.8mA

(Suffix Z0, Z3, Z4) - Normally open (sinking or sourcing) (Suffix Z1, Z5) - Normally closed (sinking or sourcing) **Voltage Drop:** (NB B/BN Models) - ≤5 VDC **At I. (Max)** (NCB/NCN Models) - ≤3.5 VDC **Hysteresis:** 1-10% (5% typical) **Short Circuit & Overload Protection:** Yes **Reverse Polarity Protected:** Yes **LED Indication:** See dimension drawings **Sensing Face Material:** PBT **Standards:** EN 60947-5-2 **Environmental Protection:** IP67 **Ambient Temperature:** -25°C to +70°C **Approvals:** CE, UL Listed, FM Approved

APPLICATIONS

Challenger Valves and Actuators are the "Right Choice for Valves and Actuation" when quality matters.

Servicing industries such as: Pulp and Paper, Mining, Water Treatment, and Sewerage.