Product Data Sheet

P/N:GS+4COF

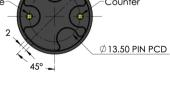


Introduction The GS+4COF is a premium high quality robust CO sensor, ideal for use in combustion gas detectors

Key Features: High stability, robust compact design, robust environmental performance, onboard filter to remove acid gases

Performance Characteristics		ϕ 20 \sim DO NOT OBSTRUCT
Output signal	70± 20 nA / ppm	
Typical Baseline Range (pure air)	<±3 ppm CO equivalent	
T90 Response Time	< 30 seconds (Typically <20secs)	
Measurement Range	0 - 5,000 ppm	
Maximum Overload	10,000 ppm	
Linearity	Linear	P/N: GS + 400 SCALE 3 : 1 S/N: 0001000 MADE IN UK
Repeatability	< ±1% CO equivalent	
Recommended Load Resistor	10 ohms	→ A Working → ↓ ↓
Resolution (Electronics dependent)	< 1 ppm typical	
		Reference

Environmental Details		
Temperature Range Continuous	-30°C to +50°C	
Pressure Range	800 to 1200 mbar	
Operating Humidity Range	15% to 90% RH	



Product Dimensions All dimensions in mm All tolerances ±0.15 mm

DD Scientif

Important Note:

All performance data is based on conditions at 20°C, 50%RH and 1 atm, using DD Scientific recommended circuitry.

Sensor performance is temperature dependent, and please contact DD Scientific for temperature performance other than 20°C.

Product Data Sheet

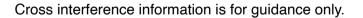
P/N:GS+4COF

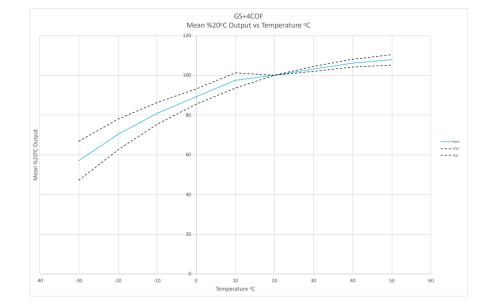
GS+4COF Carbon Monoxide Sensor (CO)

Lifetime Details		
Long Term Output Drift	< 5% per annum	
Recommended Storage Temp	0°C to 20°C	
Expected Operating Life	> 48 months in air	
Standard Warranty	24 months from date of dispatch	
Filter Life	>30,000 ppm hours vs. NO	

Cross - Sensitivity Data

GAS	CONC.	GS+4COF
Hydrogen Sulphide	25 ppm	±0.2ppm
Sulphur dioxide	5 ppm	±0.2ppm
Nitrogen Dioxide	5 ppm	-0.5 to +1ppm
Nitric Oxide	50 ppm	<3ppm
Hydrogen	100 ppm	<25 ppm
Chlorine	1 ppm	0 ppm
Ethylene	100 ppm	<90 ppm





Poisoning:

DD Scientific sensors are designed to operate in a wide range of harsh environments and conditions. However, it is important that exposure to high concentrations of solvent vapours is avoided, both during storage, fitting into instrument and operation. When using sensors on printed circuit boards (PCB's), degreasing agents should be used prior to the sensor being fitted.

Please note gluing or soldering direct to the pins of DD Scientific Ltd gas sensors will void warranty, please use PCB sockets when connecting DD Scientific sensors.

Intrinsic Safety Data		
Maximum at 2000 ppm	0.3 mA	
Maximum o/c Voltage	1.3 V	
Maximum s/c Current	<1.0 A	

WARNING: By the nature of the technology used, any electrochemical gas sensor offered by DD Scientific can potentially fail to meet specification without warning. Although DD Scientific Ltd makes every effort to ensure the reliability of our products of this type, where life safety is a performance requirement of the product, we recommend that all sensors and instruments using these sensors are checked for response to gas before use

Every effort has been made to ensure the accuracy of this document at the time of printing. In accordance with the company's policy of continued product improvement DD SCIENTIFIC Limited reserves the right to make product changes without notice. No liability is accepted for any consequential losses, injury or damage resulting from the use of this document or from any omissions or errors herein. The data is given for guidance only. It does not constitute a specification or an offer for sale. The products are always subject to a program of improvement and testing which may result in some changes in the characteristics quoted. As the products may be used by the client in circumstances beyond the knowledge and control of DD SCIENTIFIC Limited, we cannot give any warranty as to the relevance of these particulars to an application. It is the clients' responsibility to carry out the necessary tests to determine the usefulness of the products and to ensure their safety of operation in a particular application. Performance characteristics on this data sheet outline the performance of newly supplied sensors. Output signal can drift below the lower limit over time

