

* STUDENT NOTEBOOK *



Paths of Exploration Student Notebook

by Debbie Strayer and Cindy Wiggers

Unit 1: Columbus
Otter
3rd Grade

Copyright 2009, 2011, 2013, Third Edition 2016

ISBN: 9781628630299

All rights reserved. Pages from this document may be copied by the original purchaser for personal and household use only. Such reproductions may not be sold or given away. Except for the limited authorization stated above, no part of these pages may be reproduced or transmitted in any form or by any means, electronic or mechanical, including photocopying, recording, or by any information storage and retrieval system, without permission from the publisher in writing.

Published by Geography Matters® 800-426-4650 www.geomatters.com

Instructions

These Student Notebook pages are designed to be used with *Paths of Exploration*, a complete elementary curriculum for grades 3 through 5. Each page is designed specifically to correspond to assignments given in the curriculum. Use the lesson, part, and subject noted at the bottom of each page to match notebook pages with assignments.

Columbus Reading Log

	name		

PAGES	TITLE	Author	DATE

A Journey of Adventure

The walls of the mightiest fortress.

The wake of a ship on the sea,

Charts lead to the busiest seaports.
Trails light up the paths of the free.

	d pages 1–2 in my reader.				
			·		
Tilroad pag	oc 1 2 in my	roador			
- nead pag	JC3 1-2 111 1119	ieaaei.			

☐ I participated in the discussion activity.

□ I put the "North" card on the north wall.

A Journey of Adventure

The walls of the mightiest fortress.


The wake of a ship on the sea,

Charts lead to the busiest seaports, Trails light up the paths of the free.

Spelling

Long, silly senter	nce		

Compass



Label:

North with N

East with E

South with S

West with W

Birtho	day
--------	-----

Christopher's Birthday	My Birthday

are mad	e for a	
Spelling	Pictures	

A Journey of Adventure

To the east or the west where the compass rose points, A bazaar of strange foods we shall see.

A Journey of Adventure

To the east or the west where the compass rose points, A bazaar of strange foods we shall see.

What am I?

high light fight right night might flight sight

I am dark and come after daytime. What am I?

I am not down low. I am up. What am I?

I am not a good thing for you to do with someone else. What am I?

I am not on your left side, I am on the other side. What am I?

I am what the sun brings each day. What am I?


I am a trip on an airplane. What am I?

	Wh	at am 13	•	
1				
2				

	Trip to a Favorite Store				

If you want, you can include a picture of your trip here.

Rug Design



Steps for Thinking Review

Knowing the _____ for a journey helps you understand the ____ people make along the way.

Spelling Scramble

- 1. gihh _____ 5. ftgih _____
- 2. hitfgl_____ 6. thgsi _____
- 3. tgirh _____ 7. hight _____
- 4. hntig _____ 8. ghtim _____

A Journey of Adventure

A journal they write gives us faraway sight;
The fame of their travels leads on.

From Cathay to Venice to points on the way. The steps of the Polos are drawn.

□ I read Chapter 3 in my reader.
☐ I participated in the discussion activity.
□ I completed the globe activity.

A Journey of Adventure

A journal they write gives us faraway sight;
The fame of their travels leads on

The fame of their travels leads on.
From Cathay to Venice to points on the way, The steps of the Polos are drawn.

Word Study

One syllable words	Two syllable words
	Three syllable word
Spelling practice	

Writing

October 1, 2006 – Ashley and I got up early. We packed our suitcases and went downstairs to eat breakfast. It was a beautiful morning, even though it was chilly outside. After eating, I checked out of the hotel and Ashley put our things in the car. By 7:30 A.M. we were leaving Cheyenne, Wyoming, driving east towards St. Louis, Missouri. The leaves on the trees were bright red, yellow, and orange.

Places	
Person	

Writing

October 1, 2006 – Ashley and I got up early. We packed our suitcases and went downstairs to eat breakfast. It was a beautiful morning, even though it was chilly outside. After eating, I checked out of the hotel and Ashley put our things in the car. By 7:30 A.M. we were leaving Cheyenne, Wyoming, driving east towards St. Louis, Missouri. The leaves on the trees were bright red, yellow, and orange.

Begin the Sentence	Abbreviation

Steps for Thinking Review

ahead and makin	g
-----------------	---

are essential for a successful journey.

Spelling Search

X M Q X L H K D W H H G S M E Z B G 0 Y I 0 U J \mathbf{H} Y D $\mathbf{W} \mathbf{Y}$ \mathbf{C} L Ι F \mathbf{Z} B K N I R N \mathbf{C} \mathbf{M} 0 Z H H X L R T K \mathbf{M} F I \mathbf{T} K R H J I W \mathbf{M} T Y Y G G P \mathbf{Y} I I \mathbf{G} Z H H T N H G I G D I H I L I U B X U K T D H R T Q J H A G X \mathbf{T} B \mathbf{F} L S B V U E G F H L \mathbf{M} S G S Y I F S H D F J S \mathbf{T} H G Ι G \mathbf{W} X \mathbf{Z} Ι S G I \mathbf{C} N H S N F B K Y I J Y \mathbf{V} \mathbf{T} Q K Ι T \mathbf{Z} G J 0 $\mathbf{L} \mathbf{Q}$ K K ${f E}$ \mathbf{M} \mathbf{G} \mathbf{F} J D \mathbf{T} I \mathbf{L} Ι Q \mathbf{C} $\mathbf{W} \quad \mathbf{Y} \quad \mathbf{G} \quad \mathbf{D}$ ${f F}$ L W Z F N 0 J N O Y G

fight	flight	high	light
might	night	right	sight

A Journey of Adventure

Come join the explorers and travel the globe. You can add to the maps that they make

A Journey of Adventure

Come join the explorers and travel the globe. You can add to the maps that they make

Grammar Scout

Meet Christopher Columbus: page 10

_	

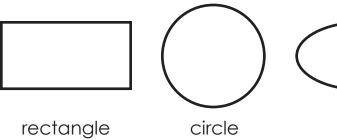
Grammar Scout points: _____

3	Syllable W	ords	
Meet Chris	stopher Columi	ous pages 8–9	

NIT 1: COLUMBUS	Date
Word Study	
Spelling practice	9

Practicing Shapes

for drawing maps





	name the place	
Use phrases to	tell why you went here.	

		name the place	
<u> </u>			
Lwant to go to			
)		because

Steps for Thinking Review

Choose one Step for Thinking, and circle it.

- 1. Journeys are made for a reason.
- 2. Knowing the reason for a journey helps you understand the decisions people make along the way.
- 3. Planning ahead and making preparations are essential for a successful journey.

How it was true	e:				
		Spelling	g Practice)	

S	pelling R	eview	

Date _____

UNIT 1: COLUMBUS

Columbus Word Search

A L V A D O R U H V D H V E G G S K \mathbf{E} \mathbf{X} P L O R E R O O I F H \mathbf{X} B D U L W C M L I W A Q R X Y O K T G P L $\mathbf{R} \mathbf{W} \mathbf{B}$ F R \mathbf{B} O H D L H O \mathbf{C} \mathbf{M} P Ι C \mathbf{E} I Ι L F \mathbf{E} R D Ι N A N D R Ι B \mathbf{F} D 0 V N N F Ι L E ${f F}$ R N V A B J \mathbf{V} \mathbf{Z} \mathbf{C} U B \mathbf{Y} Y A L I H 0 \mathbf{F} N Z 0 \mathbf{C} Z R \mathbf{C} T P Η \mathbf{F} V D \mathbf{M} A 0 P J H T \mathbf{M} \mathbf{Y} K S A N \mathbf{T} $\mathbf{A} \mathbf{M}$ $\mathbf{A} \mathbf{R}$ Ι R Ι \mathbf{M} D A P K \mathbf{U} \mathbf{V} R K L Z A L Z K Z \mathbf{A} \mathbf{A} L \mathbf{E} \mathbf{U} A G P \mathbf{E} X E \mathbf{E} A \mathbf{M} \mathbf{M} \mathbf{H} S \mathbf{W} \mathbf{Z} N G \mathbf{O} I L Q N W XS A A K 0 Z U S T \mathbf{C} D T N K H \mathbf{X} P N K P I N J X U L L Z U \mathbf{H} F B A J A \mathbf{E} B A S \mathbf{M} E I \mathbf{M} \mathbf{D} B G \mathbf{E} 0 \mathbf{E} J N G Y Q \mathbf{E} N A 0 \mathbf{V} \mathbf{M} Q \mathbf{W} T Ι T Ι P Z \mathbf{C} \mathbf{M} \mathbf{K} \mathbf{X} R P N R H J Y Ι N V Ι Y \mathbf{E} A Z \mathbf{C} N \mathbf{E} H V Y J \mathbf{V} \mathbf{O} \mathbf{Y} $\mathbf{A} \mathbf{G}$ \mathbf{E} N \mathbf{E} \mathbf{H} J B V 0 S H C \mathbf{L} H P 0 T I R R N \mathbf{O} Z \mathbf{E} U ${f E}$ O H \mathbf{E} \mathbf{M} \mathbf{E} \mathbf{X} \mathbf{X} \mathbf{E} J J \mathbf{C} N N 0 V T X \mathbf{E} X В $\mathbf{U} \mathbf{Z}$ Y P M H Q N B M M K G O \mathbf{O}

Admiral explorer Marco Polo sailors

America Felipa New World San Salvador


caravel Ferdinand Nina Santa Maria

Christpher Genoa Ocean Sea Spain

Columbus Isabella Pinta voyage

Bugs and Flowers

It is really wonderful to go outside and draw! That is where there is a real treasure chest of delightful things. You may want to go outside and draw some bugs. Make sure to draw them LARGE! You may want to draw some flowers. Make sure to put lots of color in them! If it is too cold to go outside, select some pictures to copy from. Use your colored pencils.



Draw bugs or flowers below.

Other Nature Studies: There are many other things that yo and draw from nature: stones, a leaf, a branch, acorns, o distance. You might want to start a nature journal. Go out subjects to draw.	or even a tree in the

Children's Art Journal by Barry Stebbing, pg. 46, used by permission.