

# \* STUDENT NOTEBOOK \*



# Paths of Exploration Student Notebook

by Debbie Strayer and Cindy Wiggers

Unit 1: Columbus
Otter
3rd Grade

Copyright 2009, 2011, 2013, Third Edition 2016

ISBN: 9781628630299

All rights reserved. Pages from this document may be copied by the original purchaser for personal and household use only. Such reproductions may not be sold or given away. Except for the limited authorization stated above, no part of these pages may be reproduced or transmitted in any form or by any means, electronic or mechanical, including photocopying, recording, or by any information storage and retrieval system, without permission from the publisher in writing.

Published by Geography Matters® 800-426-4650 www.geomatters.com

### **Instructions**

These Student Notebook pages are designed to be used with *Paths of Exploration*, a complete elementary curriculum for grades 3 through 5. Each page is designed specifically to correspond to assignments given in the curriculum. Use the lesson, part, and subject noted at the bottom of each page to match notebook pages with assignments.

# **Columbus Reading Log**

name

PAGES	TITLE	Author	DATE

### A Journey of Adventure

The walls of the mightiest fortress.

The wake of a ship on the sea,

Charts lead to the busiest seaports.
Trails light up the paths of the free.

·	

☐ I read pages 1–2 in my reader.

□ I participated in the discussion activity.

□ I put the "North" card on the north wall.

### A Journey of Adventure

The walls of the mightiest fortress.


The wake of a ship on the sea,

Charts lead to the busiest seaports, Trails light up the paths of the free.


# **Spelling**

Long, silly sentence		

# Compass



Label:

North with N

East with E

South with S

West with W

Christopher's Birthday	My Birthday

 are made for a	·
Spelling Pictures	

### A Journey of Adventure

To the east or the west where the compass rose points, A bazaar of strange foods we shall see.


### A Journey of Adventure

To the east or the west where the compass rose points, A bazaar of strange foods we shall see

vve II T	ollow Ti	ne road	's decre	ee.	

### What am I?

high light fight right night might flight sight

I am dark and come after daytime. What am I?

I am not down low. I am up. What am I?

I am not a good thing for you to do with someone else. What am I?

I am not on your left side, I am on the other side. What am I?

I am what the sun brings each day. What am I?

I am a trip on an airplane. What am I?


© Geography Matters

	What am I?			
1				
2				

Trip	to a Fav	orite Sto	re	

If you want, you can include a picture of your trip here.

# **Rug Design**



### **Steps for Thinking Review**

Knowing the \_\_\_\_\_ for a journey helps you understand the \_\_\_\_ people make along the way.

### **Spelling Scramble**

- 1. gihh \_\_\_\_\_ 5. ftgih \_\_\_\_\_
- 2. hitfgl\_\_\_\_\_ 6. thgsi \_\_\_\_\_
- 3. tgirh \_\_\_\_\_ 7. hight \_\_\_\_\_
- 4. hntig \_\_\_\_\_ 8. ghtim \_\_\_\_\_

### A Journey of Adventure

A journal they write gives us faraway sight; The fame of their travels leads on.

From Cathay to Venice to points on the way. The steps of the Polos are drawn.

☐ I read Chapter 3 in my reader.	

□ I participated in the discussion activity.

☐ I completed the globe activity.

### A Journey of Adventure

A journal they write gives us faraway sight; The fame of their travels leads on.

From Cathay to Venice to points on the way, The steps of the Polos are drawn.	

# **Word Study**

One syllable words	Two syllable words
	Three syllable word
Spelling practice	

### Writing

October 1, 2006 – Ashley and I got up early. We packed our suitcases and went downstairs to eat breakfast. It was a beautiful morning, even though it was chilly outside. After eating, I checked out of the hotel and Ashley put our things in the car. By 7:30 A.M. we were leaving Cheyenne, Wyoming, driving east towards St. Louis, Missouri. The leaves on the trees were bright red, yellow, and orange.

Places
Person

# Writing

October 1, 2006 – Ashley and I got up early. We packed our suitcases and went downstairs to eat breakfast. It was a beautiful morning, even though it was chilly outside. After eating, I checked out of the hotel and Ashley put our things in the car. By 7:30 A.M. we were leaving Cheyenne, Wyoming, driving east towards St. Louis, Missouri. The leaves on the trees were bright red, yellow, and orange.

Begin the Sentence	Abbreviation

## **Steps for Thinking Review**

ahead and making	
------------------	--

are essential for a successful journey.

### **Spelling Search**

X M Q X L H K D W H H G S M E Z J H Y B G 0 Y I 0 U Y D  $\mathbf{W}$  $\mathbf{C}$ L Ι  $\mathbf{F}$  $\mathbf{Z}$ B K N Ι R  $\mathbf{C}$ L  $\mathbf{Z}$ T K  $\mathbf{C}$ H H X R J Y Ι  $\mathbf{T}$ K  $\mathbf{W}$  $\mathbf{M}$ R H T D Y  $\mathbf{G}$ G P Y I I G  $\mathbf{Z}$ H H T Y K H Η I L G I I G D U  $\mathbf{M}$ I  $\mathbf{H}$  $\mathbf{T}$ J 0 B  $\mathbf{X}$ U K T D R I Q Η R B G U X T B  $\mathbf{F}$  $\mathbf{L}$ S  $\mathbf{E}$ G F S G H S Y I S H O L M  $\mathbf{F}$ D G F J G  $\mathbf{W}$ P  $\mathbf{Z}$ H S G I  $\mathbf{C}$ S  $\mathbf{F}$ N H N  $\mathbf{T}$  $\mathbf{Z}$ G J S K Y Ι J Y V T Q K I  $\mathbf{W}$ 0 I L Ι K  ${f E}$  $\mathbf{M}$   $\mathbf{G}$  $\mathbf{L}$ Q K  ${f F}$ J D T 0  $\mathbf{C}$ L W Z F J N O Y G E WYGD  ${f F}$  $\mathbf{N} \mathbf{Q}$ 

fight	flight	high	light
might	night	right	sight

### A Journey of Adventure

Come join the explorers and travel the globe. You can add to the maps that they make


### A Journey of Adventure

Come join the explorers and travel the globe. You can add to the maps that they make

s, or the he bright	<u>,                                      </u>	

UNIT 1: COLUMBUS

### **Grammar Scout**

Meet Christopher Columbus: page 10

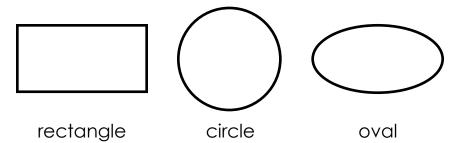
Nouns:	
Give yourself one point for each r	noun you find.
Grammar Scout points:	

# **Word Study** 3 Syllable Words Meet Christopher Columbus pages 8–9

Word Study				
	Spelling	practice		

# **Practicing Shapes**

for drawing maps



	name the place	
Use phrase	s to tell why you went here.	
Use phrase	s to tell why you went here.	
Use phrase	s to tell why you went here.	
Use phrase	s to tell why you went here.	
Use phrase	s to tell why you went here.	
Use phrase	s to tell why you went here.	
	s to tell why you went here.	

	name the place	
I want to go to		because

## **Steps for Thinking Review**

Choose one Step for Thinking, and circle it.

- 1. Journeys are made for a reason.
- 2. Knowing the reason for a journey helps you understand the decisions people make along the way.
- 3. Planning ahead and making preparations are essential for a successful journey.

How it was true:			
	Spelling	Practice	

Spelling Review						

Date \_\_\_\_\_

**UNIT 1: COLUMBUS** 

### **Columbus Word Search**

A L V A D O R U H V D H V  ${f E}$  $\mathbf{G}$ S L O R E  $\mathbf{R} \quad \mathbf{O} \quad \mathbf{O}$ Ι  $\mathbf{F}$ H X B D K  $\mathbf{E}$  $\mathbf{X}$ P U W A Q R X Y  $\mathbf{O}$ K L  $\mathbf{W}$  $\mathbf{C}$  $\mathbf{M}$  $\mathbf{L}$ Ι U  $\mathbf{X}$ B L  $\mathbf{H}$   $\mathbf{O}$  $\mathbf{C}$ L M R W В  $\mathbf{F}$ R O H DM P Ι  $\mathbf{C}$  $\mathbf{E}$ I B  $\mathbf{F}$ I D L 0  $\mathbf{F}$  $\mathbf{E}$ R D Ι N A N D R I  $\mathbf{V}$ N N  $\mathbf{F}$ B J  $\mathbf{Z}$  $\mathbf{C}$ U B L  $\mathbf{E}$  $\mathbf{F}$ R N V A V Y I I H 0  $\mathbf{F}$ N  $\mathbf{Z}$ A T K Y A  $\mathbf{L}$ 0 F D  $\mathbf{C}$ Z  $\mathbf{M} \cdot \mathbf{A}$ R  $\mathbf{C}$ 0 P 0 P Η V L T A N T R K S  $\mathbf{A} \mathbf{M}$  $\mathbf{A}$ Ι A N A J H T M Y L R I  $\mathbf{M}$ D A P K U  $\mathbf{V}$ R K  $\mathbf{L}$ Z A L Z A L  $\mathbf{E}$  $\mathbf{U}$ A G P  $\mathbf{E}$ X  $\mathbf{E}$ L  $\mathbf{Z}$ K A M  $\mathbf{E}$ 0 M H S W  $\mathbf{Z}$ N G 0 Ι L Q N W $\mathbf{X}$ S A A K 0 Z T N K H  $\mathbf{X}$ P N K P I N U U S T  $\mathbf{C}$ D X H L S J A L  $\mathbf{E}$ B A M  $\mathbf{Z}$ U H F В A M Q  $\mathbf{E}$ N B A 0 G  $\mathbf{E}$ 0  ${f E}$ J N G M Q T D Y P Z  $\mathbf{C}$  $\mathbf{M}$   $\mathbf{K}$ X R P V R H I T N Ι Ι Y  $\mathbf{E}$ N J Y A  $\mathbf{V}$  $\mathbf{O}$  $\mathbf{Y}$  $\mathbf{A}$ G  ${f E}$  $\mathbf{E}$  $\mathbf{Z}$  $\mathbf{E}$ C  $\mathbf{E}$ H  $\mathbf{V}$ Y J N H B 0 T S I R H C R L N 0 Z U  ${f E}$ H P 0 O  $\mathbf{E}$  $\mathbf{X}$  $\mathbf{X}$   $\mathbf{E}$ H  $\mathbf{E}$  $\mathbf{M}$   $\mathbf{E}$ J 0 V J T X N N  $\mathbf{E}$ A X C S  $\mathbf{X}$ В  $\mathbf{U}$  $\mathbf{Z}$ Y P M H Q N B M M K G O 0

Admiral explorer Marco Polo sailors

America Felipa New World San Salvador


caravel Ferdinand Nina Santa Maria

Christpher Genoa Ocean Sea Spain

Columbus Isabella Pinta voyage

### **Bugs and Flowers**

It is really wonderful to go outside and draw! That is where there is a real treasure chest of delightful things. You may want to go outside and draw some bugs. Make sure to draw them LARGE! You may want to draw some flowers. Make sure to put lots of color in them! If it is too cold to go outside, select some pictures to copy from. Use your colored pencils.




Draw bugs or flowers below.

Other Nature Studies: There are many other things that you may want to study and draw from nature: stones, a leaf, a branch, acorns, or even a tree in the distance. You might want to start a nature journal. Go outside! There are endless subjects to draw.

Children's Art Journal by Barry Stebbing, pg. 46, used by permission.

3RD GRADE COLUMBUS

# \* UNIT 1: COLUMBUS \*



These Student Notebook pages are used with **Columbus**, the first unit in *Paths of Exploration*.

