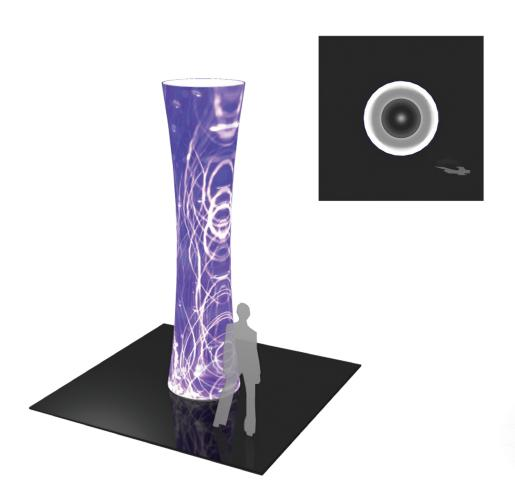
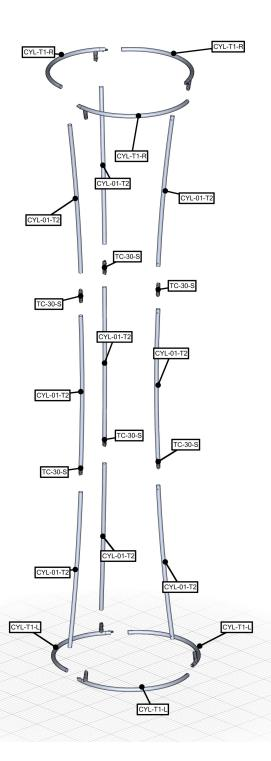
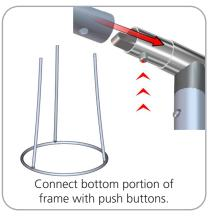
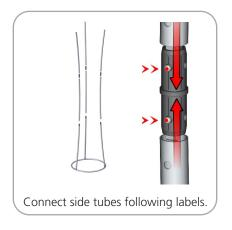
Parts Included		
Part Label	Qty	Part Code
R13015MM X 30MM CURVED TUBE	x9	CYL-01-T2
12' GRAPHIC PILLOWCASE	x1	CYL-01-G
R442MM X 30MM CURVED TUBE WITH SWAGED END AND PART C LEFT SIDE	x3	CYL-T1-R
R442MM X 30MM CURVED TUBE WITH SWAGED END AND PART C RIGHT SIDE	х3	CYL-T1-L
INLINE CONNECTOR FOR 30MM TUBING	х6	TC-30-S

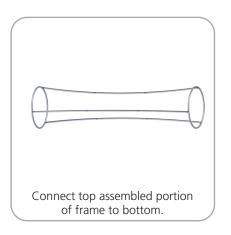




STEP 1: ASSEMBLE FRAME







STEP 2: ATTACH GRAPHIC

