

### **CHROMIUM (VI) TEST PROCEDURE**

The Chromium (VI) test procedure utilizes the **STANDARD STRIP METHOD** using the eXact iDip® Smart Photometer System®. For tips on achieving best accuracy, and additional information regarding features of the eXact iDip® photometer and the eXact iDip® app, please refer to the eXact iDip® Smart Guide. You can download a copy on our website at exactidip.com. **Test procedures can vary from test to test. Read full instructions and watch instructional video within the app.** 

#### **YOU WILL NEED**

- eXact iDip® photometer
- Your smartphone/tablet with the eXact iDip® app installed and Chromium CR test purchased in the Store
- (1) eXact® Strip Micro Chromium (Part No. 486614)
- Water sample for rinsing and testing

### SELECT CUSTOMER

- a. Select 'Customers' from the Home screen.
- b. Choose customer from list

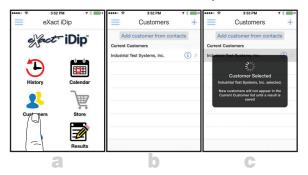
**OR** Tap 'Add customer from contacts' and choose customer from your contacts list

OR Tap '+' to create a new customer

Android users: If no address is found, tap "No addresses found"

c. Verify customer has been selected

Note: To take full advantage of the GPS and Data Storage features, each test result must be linked to a contact. Individual users may select their contact listing.

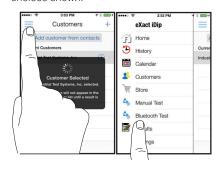


### POWER ON EXACT IDIP®

Press the (ZERO/O) button to power on the eXact iDip® photometer.

SELECT BLUETOOTH TEST

Tap the menu slide out '\(\equiv\) and select 'Bluetooth Test' from the choices shown.



# 4

### CONNECT EXACT IDIP®

The eXact iDip® app will automatically connect to the most recently used eXact iDip® photometer. If not, select your eXact iDip® from the bottom of the screen.

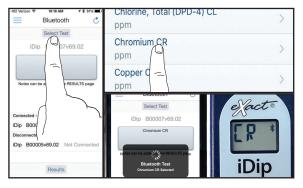
Note: Always connect your eXact iDip® photometer via the Bluetooth® connection within the app. If you experience an issue connecting your device, check that your smartphone/tablet's Bluetooth® is turned on and your device is compatible.



# 5

#### **SELECT TEST**

Tap '**SELECT** Test' at the top and select **Chromium (VI) CR** (if this is not visible, purchase the test from the Store). The eXact iDip® photometer and eXact iDip® app will both display the test selection for Chromium (VI).



# 6

#### **FILL CELL**

Before testing, rinse CELL and clean with brush thoroughly. Finally, rinse the cell 3 times with the water sample to be tested, then **FILL** cell to capacity to begin test (refer to video in app).



### **CHROMIUM (VI) TEST PROCEDURE**

CAP CELL AND ZERO METER

Place the Cell Cover onto the CELL and press (ENDI) and the eXact iDip® photometer display reads OPPM indicating the meter is ready for testing.




REMOVE STRIP

Remove one eXact® Strip Micro Chromium (Part No. 486614) and set in a dry, convenient place. Immediately replace cap on bottle.



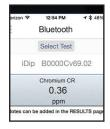
DIP STRIP

Press **RFAD** to initiate a 20 second countdown and simultaneously **DIP** the eXact® strip in the sample, gently touching the bottom of the cell. Use a gentle constant back and forth motion (2 strokes per second) until the timer displays "1". Remove and discard the strip. The eXact iDip® photometer will now display a 240 second count-up timer. Make sure your smart device does not go to sleep.



CAP CELL AND READ RESULTS

Place the Cell Cover onto the CELL and **READ** result displayed as Chromium (VI).





CLEAN CELL WITH BRUSH

After testing, rinse CELL immediately and clean with brush to remove reagents which coat the CELL wall.



**TIPS** 

- Before running test unlock Chromium test by purchasing in the Store.
- To obtain optimal accuracy when testing in direct sunlight, use the Cell Cover when zeroing and reading the sample.
- It is recommended to use the Cell Cleaning Brush with water to clean the CELL after each test to remove reagents which coat the CELL wall.
- Be careful while dipping the strip (step 9). Do not spill the sample from the CELL.
- This test has no interferences from Chromium (III).

### **MANAGE YOUR RESULTS**

Save, send, and share results instantly using the eXact iDip® app. For step-by-step instructions, refer to the eXact iDip® Smart Guide. You can download a pdf copy on-line at exactidip.com.



