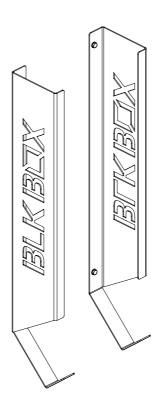
# BLK BOX ROLLER STORAGE

21-0176



### PRODUCT SPECIFICATION

OWNERS MANUAL & QUICK START GUIDE

PRODUCT WEIGHT

5kg

DIMENSIONS

- 926mm x 190mm x 346mm

NOTE: PLEASE READ ALL THE INSTRUCTIONS CAREFULLY BEFORE ASSEMBLING THIS PRODUCT.

BLK BIX #MADEINBELFAST

#### **WARNING**

SERIOUS OR FATAL INJURIES MAY OCCUR FROM INCORRECTLY ASSEMBLED EQUIPMENT. ALWAYS ENSURE BOLTS ARE TIGHTENED CORRECTLY AND ALL PARTS ARE LEVEL AND PLUMB. TO FURTHER REDUCE RISK OF INJURIES OR DEATH PLEASE USE OUR SUGGESTED TOOLS AND PERSONAL PROTECTIVE EQUIPMENT (PPEN WE SUGGEST THAT A MINIMUM OF THREE PEOPLE ARE INVOLVED IN THE ASSEMBLY OF THIS PRODUCT. EACH PERSON SHOULD BE EQUIPPED WITH SAFETY GLASSES, STEEL TOE CAP BOOTS AND EAR PLUGS.

THIS SYMBOL IS AN INDICATION OF THE RECOMMENDED TORQUE EACH BOLT SHOULD BE TIGHTENED TO. THIS VALUE WILL BE DEPENDENT ON THE BOLT TYPE. PLEASE HAND TIGHTEN ALL BOLTS UNTIL YOU SEE THIS SYMBOL.



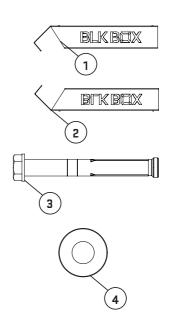
#### TOOLS REQUIRED





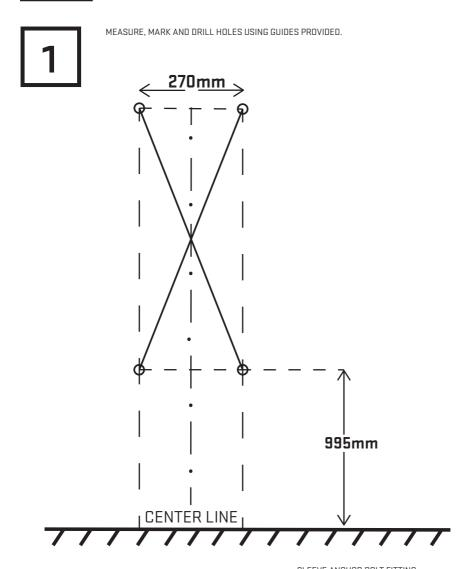
No.	Name	SKU	ŌТY
1	WM ROLLER STORAGE LHS	20-0080	1
2	WM ROLLER STORAGE RHS	20-007	1
3	M10X80 SLEEVE ANCHOR	10-0031	4
4	M10 FLAT WASHER	10-0016	4

### **PARTS & ATTACHMENTS**

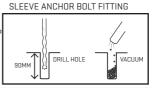


BLK BOX #MADEINBELFAST

## **INSTALL**ATION

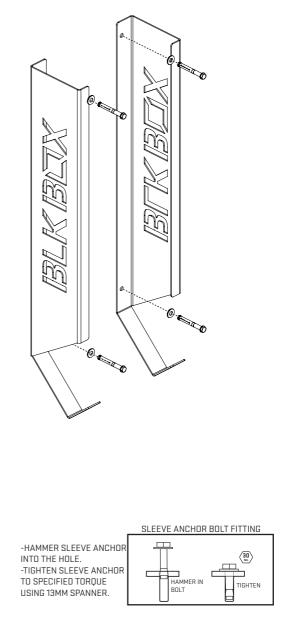


-DRILL 10MM HOLE INTO THE WALL, 90MM DEEP -VACUUM OUT THE DUST.




2

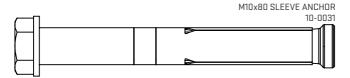
ATTACH ROLLER STORAGE TO THE WALL USING BOLTS AS SHOWN. TIGHTEN ALL BOLTS TO SPECIFIED TORQUE.







# 1:1 SCALE FASTENERS





FOR TERMS AND CONDITIONS VISIT OUR WEBSITE AT www.blkboxfitness.com/pages/terms-conditions

GET IN TOUCH

TEL: 028 9045 4123

EMAIL: info@blkboxfitness.com

DISCOVER MORE AT: www.blkboxfitness.com

BLK BDX #MADEINBELFAST