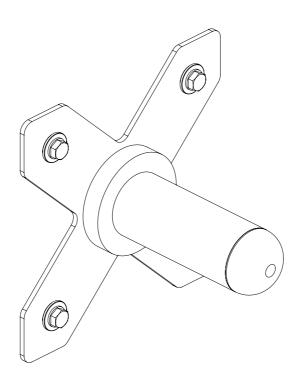
BLK BOX MINI X - HORN

21-0180



OWNERS MANUAL & QUICK START GUIDE

NOTE: PLEASE READ ALL THE INSTRUCTIONS CAREFULLY BEFORE ASSEMBLING THIS PRODUCT.

PRODUCT SPECIFICATION

PRODUCT WEIGHT - 2kg

DIMENSIONS - 200mm x 200mm x 155mm

BLK BIX #MADEINBELFAST

WARNING

SERIOUS OR FATAL INJURIES MAY OCCUR FROM INCORRECTLY ASSEMBLED EQUIPMENT. ALWAYS ENSURE BOLTS ARE TIGHTENED CORRECTLY AND ALL PARTS ARE LEVEL AND PLUMB. TO FURTHER REDUCE RISK OF INJURIES OR DEATH PLEASE USE OUR SUGGESTED TOOLS AND PERSONAL PROTECTIVE EQUIPMENT (PPE). WE SUGGEST THAT A MINIMUM OF THREE PEOPLE ARE INVOLVED IN THE ASSEMBLY OF THIS PRODUCT. EACH PERSON SHOULD BE EQUIPPED WITH SAFETY GLASSES, STEEL TOE CAP BOOTS AND EAR PLUGS.

THIS SYMBOL IS AN INDICATION OF THE RECOMMENDED TORQUE EACH BOLT SHOULD BE TIGHTENED TO. THIS VALUE WILL BE DEPENDENT ON THE BOLT TYPE. PLEASE HAND TIGHTEN ALL BOLTS UNTIL YOU SEE THIS SYMBOL.



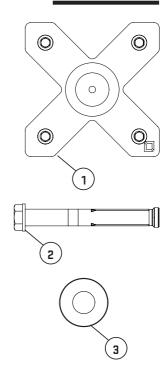
TOOLS REQUIRED





No.	Name	SKU	ŌТY
1	MINI X-HORN - SA	21-0248	1
2	M10X80 SLEEVE ANCHOR	10-0031	4
3	M10 FLAT WASHER	10-0019	4

PARTS & ATTACHMENTS

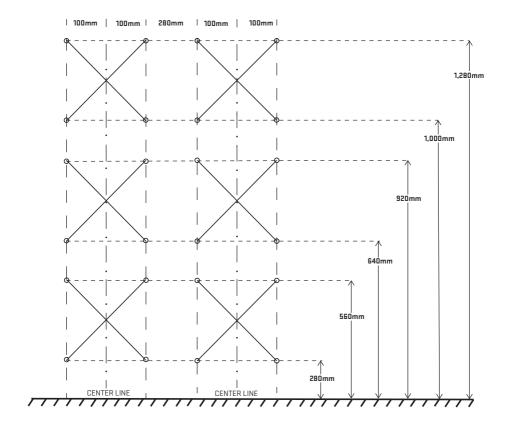


BLK BCX #MADEINBELFAST

INSTALLATION



MEASURE, MARK AND DRILL HOLES USING GUIDES PROVIDED.



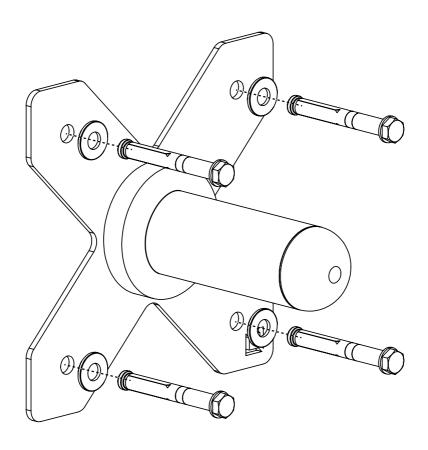


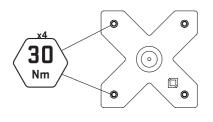
BLK BIX #MADEINBELFAST

2

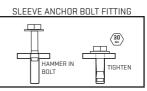
ATTACH MINI X-HORN (21-0248) TO THE WALL USING SLEEVE ANCHORS (10-0031) AS SHOWN

TIGHTEN ALL BOLTS TO SPECIFIED TORQUE.





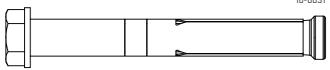
-HAMMER SLEEVE ANCHOR INTO THE HOLE. -TIGHTEN SLEEVE ANCHOR TO SPECIFIED TORQUE USING 13MM SPANNER.



BLK BDX #MADEINBELFAST

1:1 SCALE FASTENERS

M10x80 SLEEVE ANCHOR 10-0031





FOR TERMS AND CONDITIONS VISIT OUR WEBSITE AT www.blkboxfitness.com/pages/terms-conditions

GET IN TOUCH

TEL: 028 9045 4123

EMAIL: info@blkboxfitness.com

DISCOVER MORE AT: www.blkboxfitness.com

BLK BIX #MADEINBELFAST