

I'm Not Hatching



Activity kit with mazes, matching, and more!





HELP EGG FIND PEEP!


Since Egg won't come out of her shell, she needs your help to find her sister, Peep.

Draw a line through the maze to show Egg the way!

"I'M NOT HATCHING!"

DECORATE EGG!

Egg wants you to help her look pretty. Draw your own special design on her shell!







MAKE A PEEP EGG HOLDER!

Color in Peep and let her hold your Easter eggs!

With an adult's help, cut out each Easter Egg holder by cutting along the dotted line. Then, with a small piece of tape, attach the ends together.





MATCH THE ANIMALS TO THEIR SOUND!

Draw a line from the animal on the right column to the sound they make in the left column.













Moo



Cluck cluck




Baa





TRACE PEEP AND EGG!

Trace along the dotted outline to draw Peep and Egg!



Peep and Egg: I'm Not Hatching by Laura Gehl, Illustrated by Joyce Wan

Ages 2-6 • 9780374301217 • Farrar, Straus and Giroux Books for Young Readers 🥽 An imprint of Macmillan Children's Publishing Group