


Fall Trimester Week 10



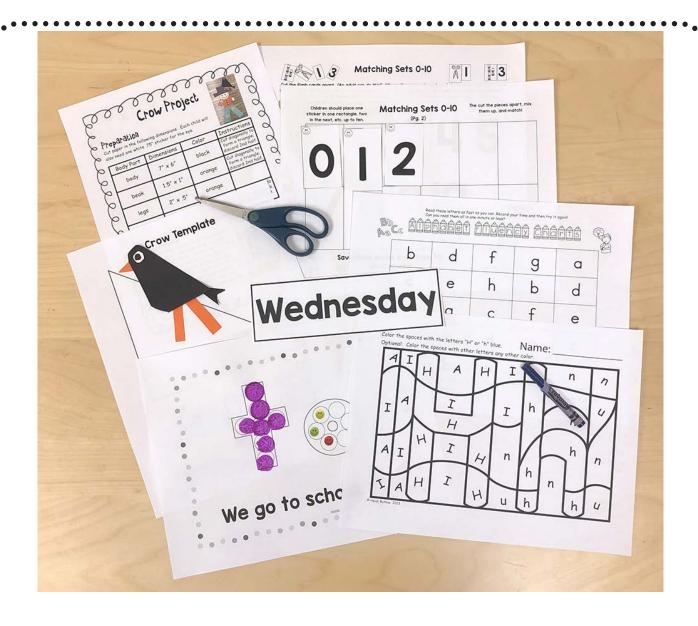
- I. Weekly Lesson Plan
- 2. Weekly Reading Chart
- 3. Follow along on HeidiSongs Uscreen



- I. Letter H Worksheet Find and Color
- 2. Counting Creatures write number 8 and find groups of 8
- 3. Scarecrow Art Project Head & Hat
- 4. Alphabet fluency chart practice: A-H, Capitals
- 5. Read a book and write it on the reading chart



- I. Sound Search: find and color things that start with H worksheet
- 2. Sort by color, shape, and size fall leaves
- 3. Scarecrow Art Project Shirt, Arms, & Pants
- 4. Number fluency & Shape fluency chart practice:
- 0-8, circle/square/triangle/rectangle/oval
- 5. Read a book and write it on the reading chart



- I. Hidden Alphabet Worksheet Hh
- 2. Match Sets 0-10 worksheet cut & glue
- 3. Crow Art Project
- 4. Dot Marker or Stickers for the word "to"
- 4. Alphabet fluency chart practice: A-H, Lowercase
- 5. Read a book and write it on the reading chart



- I. Letter H practice on Sky-Grass-Dirt paper
- 2. Number Writing from Memory worksheet
- 3. Cut out sight words & glue down a sentence.
- 4. Number fluency & Shape fluency chart practice:
- 0-8, circle/square/triangle/rectangle/oval
- 5. Read a book and write it on the reading chart



- I. Rhyming Words Worksheet
- 2. Number Hunt find numbers & glue down in order
- 3. Watercolor/paint/color- Fall Leaves
- 4. Alphabet fluency chart practice: A-H, capital & lowercase mixed
- 5. Read a book and write it on the reading chart