barkman





| Pavers | 5 |
|-----------------------------------|----|
| Bullnose | 6 |
| Flagstone | 6 |
| Holland | 7 |
| Roman | 8 |
| Roman Circle | 9 |
| Verano | 11 |
| Broadway 65mm | 12 |
| Fjord | 14 |
| Hexagon 65mm NEW | 15 |
| Boardwalk | 16 |
| Cobble | 17 |
| Holland 80mm | 18 |
| Mesa Flagstone | 19 |
| Navarro | 20 |
| Broadway 100mm | 21 |
| Broadway Planks 100mm | 21 |
| Broadway Contour 100mm NEW | 21 |
| Colonial Eco | 24 |
| Holland Eco | 24 |
| Turfstone Eco | 24 |
| Paver Material Requirements | 25 |
| Slabs | 26 |
| Arborwood | 27 |
| Bridgewood | 28 |
| Brookside | 29 |
| Diamond Face | 30 |
| Footing Pads | 30 |
| Lexington | 31 |
| Rosetta® Dimensional Flagstone 🔍 | 32 |
| Rosetta® Grand Flagstone 🔍 | 33 |
| Stepping Stones | 33 |
| Terrace NEW | 34 |

| Walls & Steps | 35 |
|--|----|
| Architextures | 36 |
| Architextures Atlas | 36 |
| Bridgewood Wall | 37 |
| Keystone Compac [®] III | 37 |
| MagnumStone™ | 38 |
| Quarry Stone | 39 |
| RomanStack* | 39 |
| Rosetta Belvedere | 40 |
| Rosetta® Dimensional Wall 🖳 | 41 |
| Rosetta Kodah 🖳 | 41 |
| Rosetta® Outcropping 🔍 | 42 |
| StackStone [®] | 43 |
| Retaining Wall Material Requirements | 43 |
| Bridgewood Steps | 44 |
| Rosetta® Dimensional Steps 🔍 | 44 |
| Rosetta [®] Irregular Steps 🔍 | 44 |
| Finishing Touches | 45 |
| Granite Edger | 46 |
| I-Con Edger | 46 |
| Adhesive | 47 |
| Edge Restraint | 47 |
| Installation Tools | 48 |
| Landscaping Materials | 48 |
| Polymeric Sand | 48 |
| Installation Recommendations | 49 |
| Colours | 50 |
| Base | 52 |

| Landscape Kits | 53 |
|---|----|
| Quarry Stone Fireplace | 54 |
| Quarry Stone Compact Fireplace | 54 |
| Architextures Fire Pit | 55 |
| Bridgewood Fire Pit | 55 |
| Quarry Stone Fire Pit | 56 |
| Smooth Quarry Stone Fire Pit | 56 |
| Rosetta® Belvedere Fire Pit | 57 |
| Rosetta® Dimensional Fire Pit | 57 |
| StackStone Fire Pit | 58 |
| StackStone Fire Pit Accessories NEW | 58 |
| Barkman Outdoor Kitchen Kits | 59 |
| Specialty Products | 62 |
| Barrier Curbs | 62 |
| Highway Barrier Curbs | 62 |
| Curbs | 62 |
| Boat Ramp Pads | 62 |
| Splash Pads | 62 |
| Pallet Return Guide | 63 |
| Returnable Pallet | 63 |
| Unreturnable Pallet | 63 |
| Important Information | 64 |
| The Environment | 64 |
| Barkman Warranty | 64 |
| Quality and Support Pledge | 64 |
| How to Order | 64 |
| Installation and Project Estimation Support | 64 |
| Colour Blend Information | 64 |
| Product Changes for 2023 | 64 |

Rosetta® Signature Collection

Download the App Today. 2-2023



Features

- Traditional applications, **Rain safe 15 minutes** after water activation
- Overlay applications, **Rain safe 24 hours** after water activation



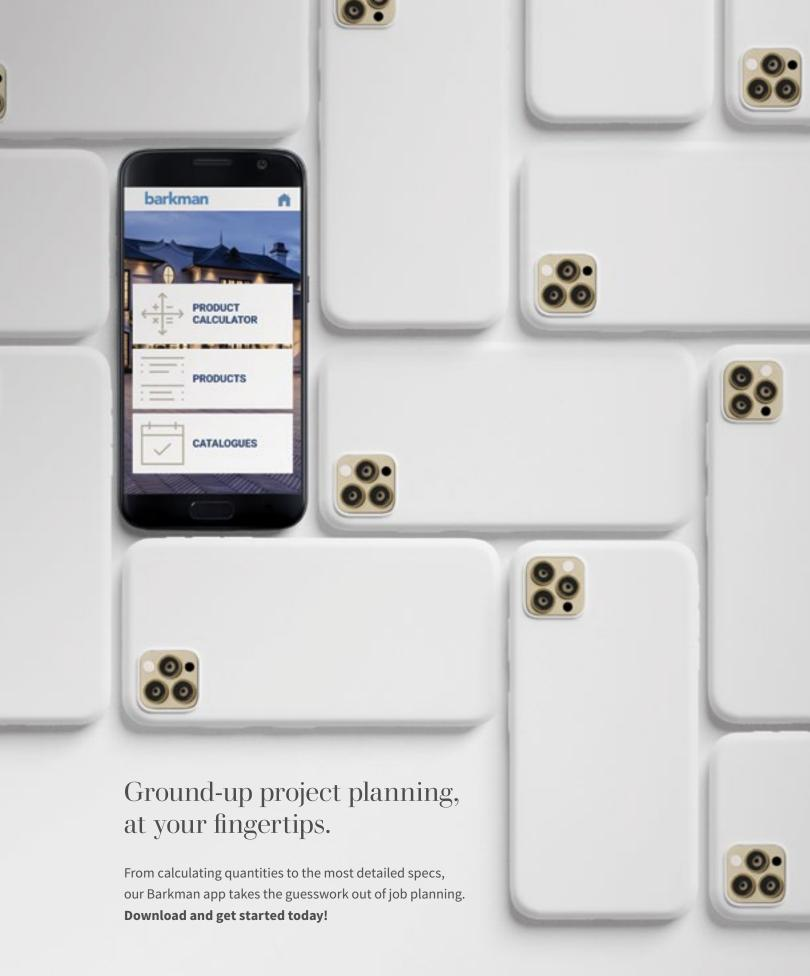


IVORY WHITE









barkman

PRODUCTS

Being at the cutting edge of design and technology means we are continually updating and expanding our product line. Please enjoy our new offerings for 2023:

Hexagon 65mm

Creative opportunities are made possible with our new Hexagon 65mm paver. This product matches well with our Broadway 65mm to make your own unique spaces.

Broadway Contour 100mm

This product is our latest addition to the Broadway family which has the versatility of Broadway with a new, textured face.

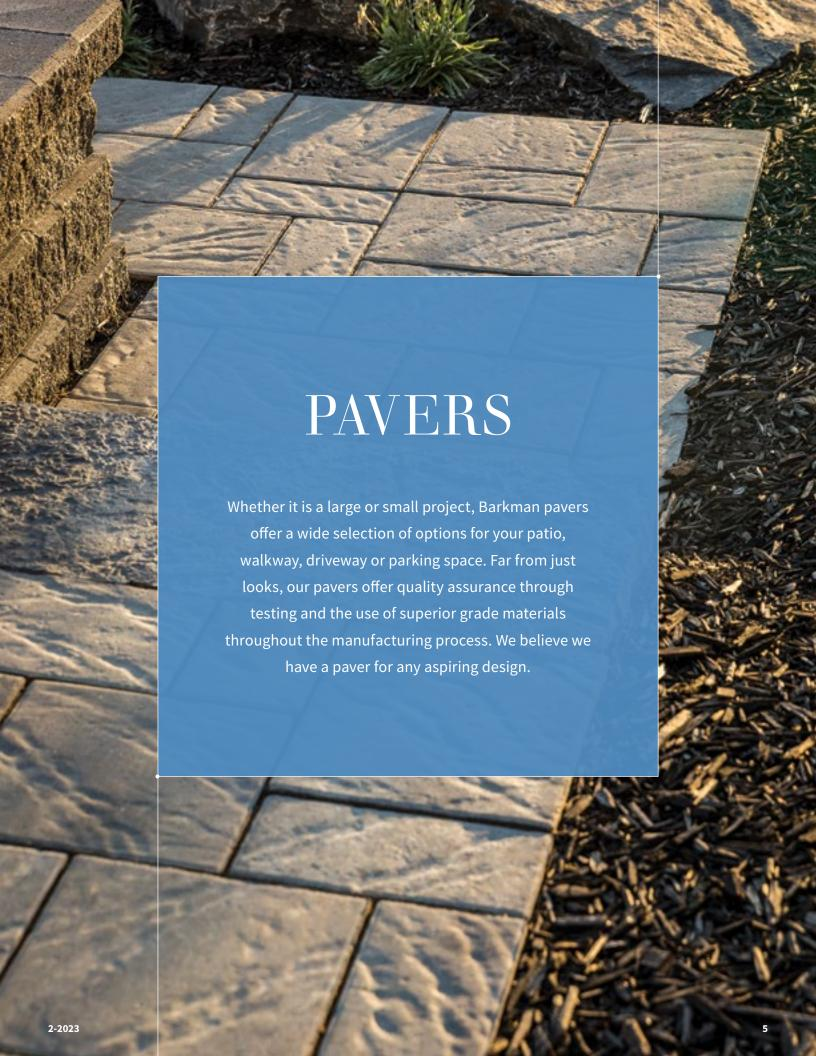
StackStone Fire Pit Coping and Liner

Upgrade your fire pit and increase its longevity with our Coping and Liner for our StackStone fire pits.









Bullnose

| | UNIT | | | | | | PALLET | | | | | | |
|-----------------|----------------|---------------|-----------|----------|--------------|-------|-------------------|--------|--------|---------|-------|--------|-------|
| DESCRIPTION | SIZE (L. | X W X H) | FACE AREA | | FACE AREA WE | | WEIGHT | NO. OF | NO. OF | TOTAL I | ENGTH | WEIGHT | PRICE |
| | MM | IN | M2 | SQ FT LB | | UNITS | HORIZONTAL LAYERS | M | LNFT | LB | | | |
| Roman (Tumbled) | 305 x 152 x 60 | 12 x 6 x 2.36 | 0.04 | 0.5 | 13 | 144 | 9 | 21.95 | 72 | 1872 | | | |
| Smooth | 305 x 152 x 60 | 12 x 6 x 2.36 | 0.04 | 0.5 | 13 | 144 | 3 | 21.95 | 72 | 1872 | | | |

| COLOURS | ITEM NO. SMOOTH | ITEM NO. ROMAN |
|----------|-----------------|----------------|
| Charcoal | 202691 | 213727 |





Notes: Product available to order in full pallets only. A \$35.00 returnable pallet fee will be charged to any bundle of Smooth and Roman Bullnose pavers. Special order minimum quantity is 1000 sq ft. Contact your local Barkman sales representative for further details. When installing this product, make sure to include a 2-5mm gap between each unit. This will provide enough room for the jointing sand and make installation easier. The Unit of Measure for Bullnose is Each.

Flagstone

| | | UNIT | PALLET | | | | | | | | | |
|-----------------|------------------------|------------------------|-----------|-------|--------|-------------------|---------------|------|-----------|-------|--------|-------|
| DESCRIPTION | SIZE (L.) | X W X H) | FACE AREA | | WEIGHT | NO. OF | NO. OF NO. OF | | FACE AREA | | WEIGHT | PRICE |
| | MM | IN | M2 | SQ FT | LB | HORIZONTAL LAYERS | UNITS | ROWS | M2 | SQ FT | LB | |
| Flagstone Paver | 457 3 x 379 1/228 x 60 | 18 x 14 92/8 98 x 2 36 | 0.11 | 1 21 | 35 | 10 | 80 | _ | 9.01 | 96.8 | 2800 | |


| COLOURS | ITEM NO. |
|---------------|----------|
| Sierra Grey | 214580 |
| Antique Brown | 214579 |





Notes: Available to order in full pallets only. Recommended to use **Paver Saver Mat (103164)** between plate compactor and surface. Each pallet has six different patterned blocks. Recommended to use Polybind Complete G2 Polymeric Sand to accommodate the false joints. A \$35.00 returnable pallet fee will be charged to any bundle of Flagstone. Special order minimum quantity is 1000 sq ft. Contact your local Barkman sales representative for further details. When installing this product, make sure to include a 2-5mm gap between each unit. This will provide enough room for the jointing sand and make installation easier. The Unit of Measure for Flagstone is Each.

PATTERNS



Pieces per 100 sq. ft. 83 pieces Flagstone = 100% of total area

Holland

| | UNIT | | | | | | PALLET ROW PALLET | | | | | | | |
|-------------|----------------|--------------------|------|-------|--------|--------|-------------------|-------|--------|--------|------|-------|--------|-------|
| DESCRIPTION | SIZE (L) | (WXH) | FACE | AREA | WEIGHT | NO. OF | FACE | AREA | NO. OF | NO. OF | FACE | AREA | WEIGHT | PRICE |
| | MM | IN | M2 | SQ FT | LB | UNITS | M2 | SQ FT | UNITS | ROWS | M2 | SQ FT | LB | |
| 8 x 4 | 210 x 105 x 60 | 8.27 x 4.13 x 2.36 | 0.02 | 0.24 | 6.73 | 80 | 1.76 | 19.2 | 400 | 5 | 8.92 | 96 | 2691 | |
| 8 x 8 | 210 x 210 x 60 | 8.27 x 8.27 x 2.36 | 0.04 | 0.48 | 13.46 | 40 | 1.76 | 19.2 | 200 | 5 | 8.92 | 96 | 2691 | |

| COLOURS | ITEM NO. 8X4 | ITEM NO. 8X8 |
|-----------------------|--------------|--------------|
| Natural | 202720 | - |
| Charcoal | 202734 | 202801 |
| Antique Brown | 202740 | - |
| Sierra Grey | 202739 | 202805 |
| Graphite (BC only) | 143572 | |
| Desert Buff (BC only) | 202742 | |
| | | |






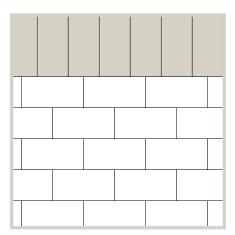
Specs: Holland has 10 horizontal layers per pallet and each layer is 9.6 sq. ft per layer.

Notes: Holland pavers can be installed in a running bond or herringbone pattern with border options that can be combined with other pavers. The patterns listed below can also be used on our 8CM Holland paver. To calculate soldier course, multiply lineal footage by 0.7; this will indicate the square footage of Holland required. To calculate sailor course, multiply lineal footage by 0.35, this will indicate the square footage of Holland required. A \$35.00 returnable pallet fee will be charged to any bundle of Holland. Contact your local Barkman sales representative for further details. Special order minimum quantity is 1000 sq ft per size. The Unit of Measure for Holland is Each.


PATTERNS



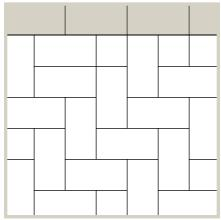
Herringbone Pieces per 100 sq. ft. 417 pieces: 8 x 4 = 100% of total area



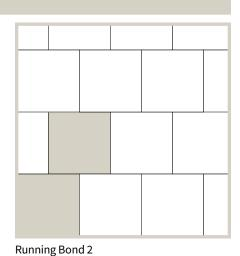
Soldier Course



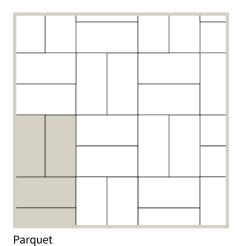
Pieces per 100 sq. ft. 417 pieces: 8 x 4 = 100% of total area



Sailor Course



Pieces per 100 sq. ft. 209 pieces: 8 x 8 = 100% of total area




Pieces per 100 sq. ft. 417 pieces: 8 x 4 = 100% of total area

Roman

| | | UNIT | | | | | | PALLET ROW | | | PALLET | | | | |
|-------------|------------------------------|---------------------|------|--------|--------|-----------|------|--------------------|-------|-----------|--------|--------|-------|--|--|
| DESCRIPTION | N SIZE (L X W X H) FACE AREA | | AREA | WEIGHT | NO. OF | FACE AREA | | AREA NO. OF NO. OF | | FACE AREA | | WEIGHT | PRICE | | |
| | MM | IN | M2 | SQ FT | LB | UNITS | M2 | SQ FT | UNITS | ROWS | M2 | SQ FT | LB | | |
| 8 x 4 | 210 x 105 x 60 | 8.27 x 4.13 x 2.36 | 0.02 | 0.24 | 6.73 | 80 | 1.76 | 19.2 | 400 | 5 | 8.92 | 96 | 2691 | | |
| 8 x 6 | 210 x 157.5 x 60 | 8.27 x 6.20 x 2.36 | 0.03 | 0.36 | 10.09 | 50 | 1.65 | 18.0 | 250 | 5 | 8.36 | 90 | 2523 | | |
| 8 x 10 | 210 x 262.5 x 60 | 8.27 x 10.33 x 2.36 | 0.06 | 0.59 | 16.82 | 40 | 2.2 | 23.60 | 160 | 4 | 8.77 | 94.4 | 2691 | | |
| 8 x 12 | 210 x 315 x 60 | 8.27 x 12.40 x 2.36 | 0.07 | 0.71 | 20.19 | 40 | 2.65 | 28.4 | 160 | 4 | 10.58 | 113.6 | 3230 | | |

| COLOURS | ITEM NO. 8X4 | ITEM NO. 8X6 | ITEM NO. 8X10 | ITEM NO. 8X12 |
|--------------------|--------------|--------------|------------------|------------------|
| Charcoal | 202978 | 202979 | 202976 | 202977 |
| Desert Buff | 203055 | 203056 | 202995 | 202996 |
| Antique Brown | 202984 | 202985 | 202982 | 202981 |
| Sierra Grey | 202992 | 202993 | 202980 | 202991 |
| Graphite (BC only) | 143582 | 143584 | 143586 | 143588 |
| Natural (BC Only) | 143581 | 143583 | 143585 | 143587 |





Specs:

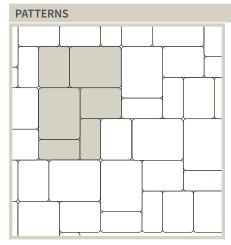
Roman 8x4 - 10 horizontal layers per pallet with 9.6 sq. ft per layer

Roman 8x6 - 10 horizontal layers per pallet with 9 sq. ft. per layer

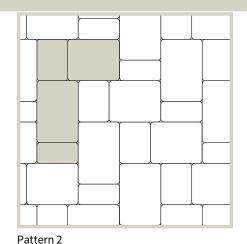
Roman 8x10 - 10 horizontal layers per pallet with 9.44 sq. ft. per layer

Roman 8x12 - 10 horizontal layers per pallet with 11.36 sq. ft. per layer


Notes: Roman pavers are rectangular and come in four sizes on separate pallets. They can be installed using one size only in a running bond or herringbone pattern, or they can be installed by mixing the sizes to create a random pattern. A \$35.00 returnable pallet fee will be charged to any bundle of Roman. Contact your local Barkman sales representative for further details. Special order minimum quantity is 1000 sq ft per size. When installing this product, make sure to include a 2-5mm gap between each unit. This will provide enough room for the jointing sand and make installation easier. The Unit of Measure for Roman is Each.



Pattern 1 Pieces per 100 sq. ft. 85 pieces: 8 x 10 = 50% of total area 85 pieces: 8 x 6 = 30% of total area 85 pieces: 8 x 4 = 20% of total area



Pieces per 100 sq. ft. 53 pieces: 8 x 12 = 38% of total area 53 pieces: 8 x 10 = 31% of total area 53 pieces: 8 x 6 = 19% of total area 53 pieces: 8 x 4 = 12% of total area




Pattern 3
Pieces per 100 sq. ft.
53 pieces: 8 x 12 = 38% of total area
53 pieces: 8 x 10 = 31% of total area
53 pieces: 8 x 6 = 19% of total area
53 pieces: 8 x 4 = 12% of total area

Roman Circle

| DESCRIPTION | | UNIT | | | PALLET | | | | | | |
|---------------------|-----------------------------|---------------|----|-----------|--------|--------|--------|-----------|-------|--------|-------|
| | SIZE (OUTSIDE DIAMETER X H) | | | FACE AREA | | NO. OF | NO. OF | FACE AREA | | WEIGHT | PRICE |
| | MM | IN | M2 | SQ FT | LAYERS | UNITS | ROWS | M2 | SQ FT | LB | |
| Roman Circle Bundle | 3148 x 60 | 123.96 x 2.36 | - | - | 9 | 1 | - | 8.27 | 89.1 | 2607 | |

| COLOURS | ITEM NO. |
|--------------------|----------|
| Charcoal | 203124 |
| Antique Brown | 203126 |
| Sierra Grey | 203125 |
| Graphite (BC only) | 143592 |
| Natural (BC Only) | 143591 |



Specs: Roman Circle has 9 horizontal layers per pallet and each layer is 9.9 sq. ft. per layer

Notes: Available to order in full pallets only. Due to bundle configuration, customer will receive nine starter stones. Customer is not charged for extra starter stones. To expand Roman Circle past the 10.33 ft. diameter, please refer to chart below for quantities using 8x6 Roman pavers. Additional 8x6 courses will have larger gaps between stones. A \$35.00 returnable pallet fee will be charged to any bundle of Roman Circle. Special order minimum quantity is 1000 sq ft. Contact your local Barkman sales representative for further details. When installing this product, make sure to include a 2-5mm gap between each unit. This will provide enough room for the jointing sand and make installation easier. The Unit of Measure for Roman Circle is Pallet.

| COURSE | | ZE IETER | PIECES PER COURSE | TOTAL PIECES REQUIRED |
|--------|-------|--------------------|-------------------|-----------------------|
| NO. | M | FT | 6 X 8 | 6 X 8 |
| 8 | 3.57 | 11.71 | 67 | 67 |
| 9 | 3.99 | 13.08 | 75 | 142 |
| 10 | 4.41 | 14.46 | 84 | 226 |
| 11 | 4.82 | 15.83 | 92 | 318 |
| 12 | 5.25 | 17.21 | 101 | 419 |
| 13 | 5.66 | 18.58 | 109 | 528 |
| 14 | 6.08 | 19.96 | 117 | 645 |
| 15 | 7.42 | 21.33 | 126 | 771 |
| 16 | 6.92 | 22.71 | 134 | 905 |
| 17 | 7.34 | 24.08 | 142 | 1047 |
| 18 | 7.76 | 25.46 | 151 | 1198 |
| 19 | 8.18 | 26.83 | 159 | 1357 |
| 20 | 8.60 | 28.21 | 168 | 1525 |
| 21 | 9.02 | 29.58 | 176 | 1701 |
| 22 | 9.44 | 30.96 | 184 | 1885 |
| 23 | 9.85 | 32.33 | 193 | 2078 |
| 24 | 10.27 | 33.71 | 201 | 2279 |





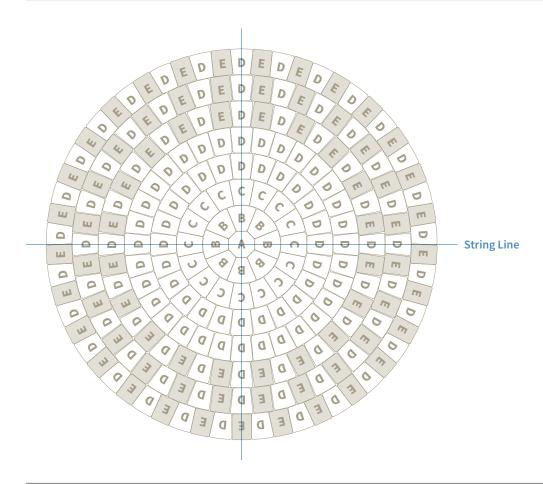






2-2023 Download the App Today. barkman

| COURSE NO. | 8.25" X 8.25" | 8.25" X 9" | 8.25" X 7.75" | 8.25" X 7" | 8.25" X 6.1875" |
|------------|---------------|------------|---------------|------------|-----------------|
| Center | 1 | 0 | 0 | 0 | 0 |
| 1 | 0 | 8 | 0 | 0 | 0 |
| 2 | 0 | 0 | 16 | 0 | 0 |
| 3 | 0 | 0 | 0 | 24 | 0 |
| 4 | 0 | 0 | 0 | 32 | 0 |
| 5 | 0 | 0 | 0 | 20 | 20 |
| 6 | 0 | 0 | 0 | 24 | 24 |
| 7 | 0 | 0 | 0 | 29 | 29 |
| TOTAL | 9 | 9 | 18 | 135 | 81 |
| EXTRA | 8 | 1 | 2 | 6 | 8 |



Notes: One circle bundle covers 83.86 sq ft, 10 1/3 ft in diameter. Space between rows is 2 mm.Space between pavers vary from 2 mm-5mm

Verano

| | | UNIT | PALLET | | | | | | | | | |
|-------------|--------------------|--------------------|--------|-------|--------|-------------------|--------|--------|------|-------|--------|-------|
| DESCRIPTION | SIZE (L.) | X W X H) | FACE | AREA | WEIGHT | NO. OF | NO. OF | NO. OF | FACE | AREA | WEIGHT | PRICE |
| | MM | IN | M2 | SQ FT | LB | HORIZONTAL LAYERS | UNITS | ROWS | M2 | SQ FT | LB | |
| 6 x 6 | 146.1 x 146.1 x 60 | 5.75 x 5.75 x 2.36 | 0.02 | 0.23 | 6 | | 60 | - | | | | |
| 12 x 6 | 292.1 x 146.1 x 60 | 11.5 x 5.75 x 2.36 | 0.04 | 0.46 | 13 | 10 | 60 | - | 8.92 | 96 | 2784 | |
| 12 x 12 | 292.1 x 292.1 x 60 | 11.5 x 11.5 x 2.36 | 0.09 | 0.92 | 25 | | 60 | - | | | | |

| COLOURS | ITEM NO. | ITEM NO. Non Chamfer |
|-------------|----------|-------------------------|
| Sierra Grey | 203170 | Special order |
| Charcoal | 223156 | Special order |
| | | |

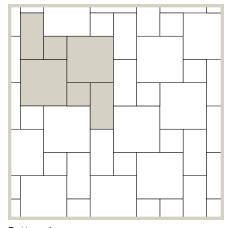


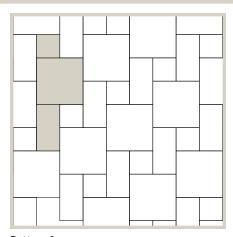


Notes: Each bundle contains 96 sq. ft. with all three sizes combined. Available to order in full pallets only. Verano is a non-tumbled paver with smooth face. A \$35.00 returnable pallet fee will be charged to any bundle of Verano. Special order minimum quantity is 1000 sq ft. Contact your local Barkman sales representative for further details. The non-chamfer Verano paver is a special order option that is ideal for American/Candian Disability Act (ADA/CDA) compliance. For more information, ask your local sales representative. The Unit of Measure for Verano is Layer.

PATTERNS

2-2023





Pattern 1 Pattern 2

Download the App Today.

11

Broadway 65mm

| | | UNIT | PALLET | | | | | | | | |
|-----------------|----------------|----------------------|--------|--------------|-------|-------------------|------------------|-------|-------|--------|-------|
| DESCRIPTION | SIZE (L | XWXH) | FACE | FACE AREA WE | | NO. OF | NO. OF FACE AREA | | AREA | WEIGHT | PRICE |
| | MM | IN | M2 | SQ FT | LB | HORIZONTAL LAYERS | UNITS | M2 | SQ FT | LB | |
| 300 x 150 x 65 | 300 x 150 x 65 | 11.81 x 5.91 x 2.56 | 0.04 | 0.48 | 14.88 | 10 | 240 | 10.8 | 115.2 | 3570 | |
| 300 x 300 x 65* | 300 x 300 x 65 | 11.81 x 11.81 x 2.56 | 0.09 | 0.97 | 29.75 | 10 | 90 | 8.10 | 87.3 | 2678 | |
| 600 x 300 x 65 | 600 x 300 x 65 | 23.62 x 11.81 x 2.56 | 0.18 | 1.94 | 59.50 | 10 | 60 | 10.80 | 116.4 | 3570 | |
| 600 x 600 x 65 | 600 x 600 x 65 | 23.62 x 23.62 x 2.56 | 0.36 | 3.87 | 119 | 10 | 20 | 7.20 | 77.4 | 2380 | |

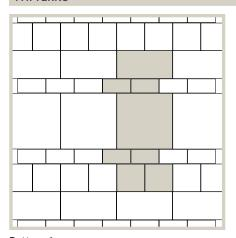
| COLOURS FACE MIX | ITEM NO. 300 X 150 | ITEM NO. 300 X 300 | ITEM NO. 600 X 300 | ITEM NO. 600 X 600 |
|-----------------------|-----------------------|-----------------------|-----------------------|-----------------------|
| Natural | 234990 | 234989 | 234988 | 234987 |
| Ash | 241040 | 241041 | 241042 | 242636 |
| Charcoal | 234994 | 234993 | 234992 | 234991 |
| Sterling | 234998 | 234997 | 234996 | 234995 |
| Sandstone | 241043 | 241044 | 241045 | 241046 |
| Amber | 239853 | 239852 | 239851 | 239850 |
| Quartz | 236645 | 236644 | 236642 | 236643 |
| Sierra Grey (BC only) | 143649 | 143650 | 143651 | 143652 |
| Graphite (BC only) | 143653 | 143654 | 143655 | 143656 |



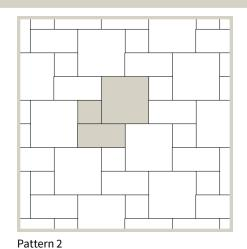


Notes: For over 50 Broadway design patterns, please visit our website. Available to order in full pallets only. A \$35.00 returnable pallet fee will be charged to any bundle. Special order minimum quantity is 1000 sq ft per size. Broadway 300 x 300 x 65mm can be used as Stepping Stones. The Unit of Measure for Broadway 65mm is Each.

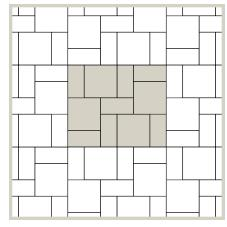
PATTERNS



Pattern 1 Pieces per 100 sqft (4) 300 x 150 = 20%, 42 pcs (2) 300 x 300 = 20%, 21 pcs (1) 600 x 300 = 20%, 10 pcs (1) 600 x 600 = 40%, 10 pcs



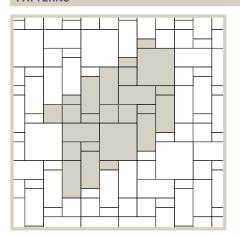
Pieces per 100 sqft (1) 300 x 300 = 14%, 15 pcs (1) 600 x 300 = 29%, 15 pcs (1) 600 x 600 = 57%, 15 pcs



Pattern 3A Pieces per 100 Sqft 300 x 300 = 54%, 56 pcs 300 x 150 = 46%, 126 pcs

Broadway 65mm

PATTERNS



Pattern 4


Pieces per 100 sqft

(8) 300 x 150 = 12%, 24 pcs

(6) 300 x 300 = 18%, 18 pcs

(8) 600 x 300 = 47%, 24 pcs

(2) 600 x 600 = 23%, 6 pcs



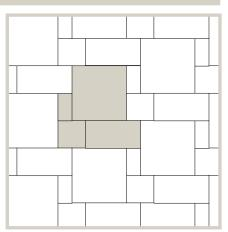
Pattern 5

Pieces per 100 sqft

(1) 300 x 300 = 14%, 15 pcs

(1) 600 x 300 = 29%, 15 pcs

(1) 600 x 600 = 57%, 15 pcs



Pattern 6

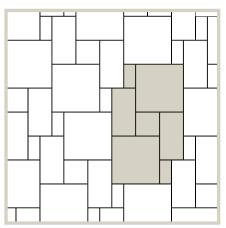
Pieces per 100 sqft

(1) 300 x 150 = 7%, 14 pcs

(1) 300 x 300 = 13%, 14 pcs

(1) $600 \times 300 = 13\%$, 14 pcs

 $(1) 600 \times 600 = 53\%, 14 pcs$



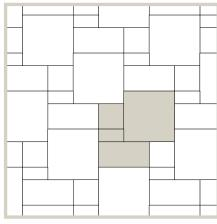
Pattern 7

Pieces per 100 sqft

(2) 300 x 150 = 7%, 15 pcs

(1) 300 x 300 = 7%, 7 pcs

(2) 600 x 300 = 29%, 15 pcs (2) 600 x 600 = 57%, 15 pcs



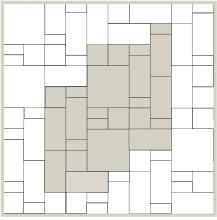
Pattern 8

Pieces per 100 sqft

(1) 300 x 150 = 7%, 14 pcs

(1) 300 x 300 = 13%, 14 pcs (1) 600 x 300 = 27%, 14 pcs

(1) 600 x 600 = 53%, 14 pcs



13

Pattern 9

Pieces per 100 sqft

(2) 600 x 600 = 23.5%, 6 pcs (8) 600 x 300 = 47%, 24 pcs

(6) 300 x 300 = 17.5%, 18 pcs

(8) 300 x 150 = 12%, 24 pcs

2-2023 Download the App Today.

Fjord

| | | UNIT | PALLET | | | | | | | | |
|-------------|------------------|----------------------|---------------------|-------|--------|-------------------|---------------|-----|--------|-------|--|
| DESCRIPTION | SIZE (L X W X H) | | H) FACE AREA WEIGHT | | NO. OF | NO. OF | NO. OF FACE A | | WEIGHT | PRICE | |
| | MM | IN | M2 | SQ FT | LB | HORIZONTAL LAYERS | UNITS | M2 | SQ FT | LB | |
| 300 x 300 | 300 x 300 x 65 | 11.81 x 11.81 x 2.56 | 0.09 | 0.97 | 29.75 | 10 | 60 | 5.4 | 58.2 | 1785 | |
| 600 x 300 | 600 x 300 x 65 | 23.62 x 11.81 x 2.56 | 0.18 | 1.94 | 59.50 | 10 | 30 | 5.4 | 58.2 | 1785 | |
| 600 x 600 | 600 x 600 x 65 | 23.62 x 23.62 x 2.56 | 0.36 | 3.87 | 119 | 10 | 20 | 7.2 | 77.4 | 2380 | |

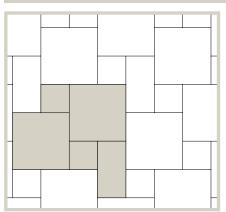
| COLOURS FACE MIX | ITEM NO. 300 X 300 | ITEM NO. 600 X 300 | ITEM NO. 600 X 600 |
|------------------|-----------------------|-----------------------|-----------------------|
| Glacier | 242344 | 242346 | 242350 |
| Bedrock | 242345 | 242347 | 242351 |





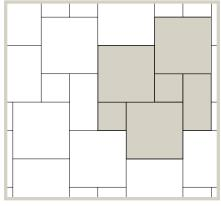
Notes: Available to order in full pallets only. A \$35.00 returnable pallet fee will be charged to any bundle. The Unit of Measure for Fjord is Each.

PATTERNS



Pattern 1 Pieces per 100 sqft

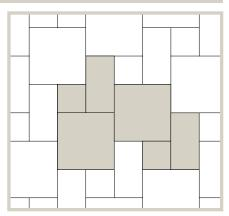
- (2) 300 x 300 = 26.67%, 18 pcs
- (1) 300 x 600 = 20%, 9 pcs
- $(2) 600 \times 600 = 53.33\%, 18 pcs$



Pattern 2

Pieces per 100 sqft

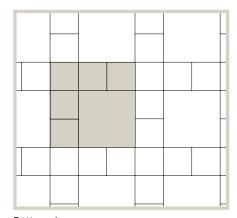
- (2) 300 x 300 = 21.05%, 13 pcs
- (1) 300 x 600 = 15.79%, 7 pcs
- (3) 600 x 600 = 63.16%, 20 pcs



Pattern 3

Pieces per 100 sqft

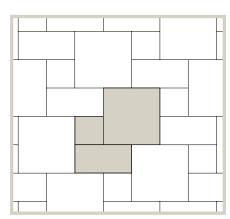
- (2) 300 x 300 = 22.22%, 15 pcs
- (2) 300 x 600 = 33.33%, 15 pcs
- (2) 600 x 600 = 44.44%, 15 pcs



Pattern 4

Pieces per 100 sqft (1) 300 x 300 = 71.43%, 58 pcs

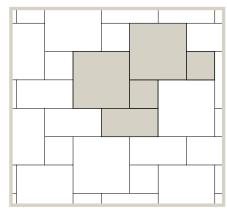
(5) 600 x 600 = 28.57%, 12 pcs



Pattern 5

Pieces per 100 sqft

- (1) 300 x 300 = 22.22%, 15 pcs
- (1) 300 x 600 = 33.33%, 15 pcs
- (1) 600 x 600 = 44.44%, 15 pcs



Pattern 6

Pieces per 100 sqft

- (2) 300 x 300 = 22.22%, 15 pcs
- (2) 300 x 600 = 33.33%, 15 pcs
- (2) 600 x 600 = 44.44%, 15 pcs

Hexagon 65mm NEW

| | | PALLET ROW | | | PALLET | | | | | | | | | |
|----------------|----------------|--------------------|-------|-------|--------|--------|------|-------|--------|--------|------|-------|--------|-------|
| DESCRIPTION | SIZE (L) | X W X H) | FACE | AREA | WEIGHT | NO. OF | FACE | AREA | NO. OF | NO. OF | FACE | AREA | WEIGHT | PRICE |
| | MM | IN | M2 | SQ FT | LB | UNITS | M2 | SQ FT | UNITS | ROWS | M2 | SQ FT | LB | |
| 225 x 195 x 65 | 225 x 195 x 65 | 8.86 x 7.68 x 2.56 | 0.033 | 0.35 | 11.00 | 18 | 0.58 | 6.28 | 180 | 10 | 5.83 | 62.77 | 2028 | |


| COLOURS | ITEM NO. |
|----------|----------|
| Ash | 143571 |
| Charcoal | 143570 |
| Natural | 143569 |





Notes: Hexagon 65mm uses the same spaces and chamfer as Broadway 65mm so it works well with each other. It's available to order in full pallets only. A \$35 returnable pallet fee will be charged to any bundle. The unit of measure for Hexagon 65mm is each.

PATTERNS



Pattern 1 287 pieces per 100 sq. ft.

Download the App Today. 2-2023

15

Boardwalk

| | | UNIT | | | | | PAL | LET | | | | |
|-------------|----------------|---------------------|------|------------------|-------|-------------------|--------|--------|------|--------------|------|-------|
| DESCRIPTION | SIZE (L | XWXH) | FACE | FACE AREA WEIGHT | | NO. OF | NO. OF | NO. OF | FACE | E AREA WEIGH | | PRICE |
| | MM | IN | M2 | SQ FT | LB | HORIZONTAL LAYERS | UNITS | ROWS | M2 | SQ FT | LB | |
| 14 x 4.5 | 362 x 119 x 80 | 14.25 x 4.69 x 3.15 | 0.04 | 0.44 | 17.17 | | 28 | - | | | | |
| 14 x 3 | 362 x 89 x 80 | 14.25 x 3.50 x 3.15 | 0.03 | 0.32 | 13.15 | | 28 | - | | | | |
| 12.5 x 4.5 | 322 x 119 x 80 | 12.68 x 4.69 x 3.15 | 0.04 | 0.39 | 15.69 | | 28 | - | | 7.06 75.74 | | |
| 12.5 x 3 | 322 x 89 x 80 | 12.68 x 3.50 x 3.15 | 0.03 | 0.29 | 11.70 | 7 | 28 | - | 7.00 | | 2719 | |
| 11 x 4.5 | 282 x 119 x 80 | 11.10 x 4.69 x 3.15 | 0.03 | 0.34 | 13.76 | 1 | 28 | 28 - | 7.06 | | 2119 | |
| 11 x 3 | 282 x 89 x 80 | 11.10 x 3.50 x 3.15 | 0.02 | 0.25 | 10.26 | | 28 | - | | | | |
| 9 x 4.5 | 242 x 119 x 80 | 9.53 x 4.69 x 3.15 | 0.03 | 0.29 | 11.82 | | 28 | - | | | | |
| 9 x 3 | 242 x 89 x 80 | 9.53 x 3.50 x 3.15 | 0.02 | 0.21 | 8.82 | | 28 | - | | | | |

COLOURS ITEM NO.


Special Order





Notes: Each bundle contains 76 sq. ft. between the eight sizes. Recommended to use **Paver Saver Mat (103164)** between the plate compactor and surface. Boardwalk is compatible with some machine paver laying systems. Boardwalk can also be installed as a permeable paver. Available to order in full pallets only. Recommended to use Polybind Complete G2 Polymeric Sand for commercial applications if not using for permeable. A \$35.00 returnable pallet fee will be charged to any bundle of Boardwalk. Special order minimum quantity is 1000 sq ft. Contact your local Barkman sales representative for further details. Product designed to be installed in a running bond pattern.

PATTERNS



Cobble

| | | UNIT | | | | PALLET | | | | | | | |
|-------------|----------------|---------------------|-----------|-------|--------|-------------------|--------|--------|-----------|-------|--------|-------|--|
| DESCRIPTION | SIZE (L.) | X W X H) | FACE AREA | | WEIGHT | NO. OF | NO. OF | NO. OF | FACE AREA | | WEIGHT | PRICE | |
| | MM | IN | M2 | SQ FT | LB | HORIZONTAL LAYERS | UNITS | ROWS | M2 | SQ FT | LB | | |
| 7 x 6 | 180 x 150 x 80 | 7.09 x 5.91 x 3.15 | 0.03 | 0.29 | - | | 56 | - | | | | | |
| 9 x 6 | 220 x 150 x 80 | 8.66 x 5.91 x 3.15 | 0.03 | 0.35 | - | 7 | 56 | - | 7.00 | 86.8 | 2870 | | |
| 10 x 6 | 260 x 150 x 80 | 10.24 x 5.91 x 3.15 | 0.04 | 0.40 | - | 1 | 56 | - | 7.99 | 00.0 | 2010 | | |
| 12 x 6 | 300 x 150 x 80 | 11.81 x 5.91 x 3.15 | 0.04 | 0.45 | - | | 56 | - | | | | | |


COLOURS ITEM NO.
Charcoal 242306





Notes: Each pallet contains seven layers with four different sizes. Recommended to use **Paver Saver Mat (103164)** between plate compactor and surface. This product is laid completely random within a running bond pattern. Recommended to use Polybind Complete G2 Polymeric Sand for commercial applications that are not permeable. Available to order in full pallets only. A \$35.00 returnable pallet fee will be charged to any bundle of Cobble. Special order minimum quantity is 1000 sq ft. Contact your local Barkman sales representative for further details. The Unit of Measure for Cobble is Layer.

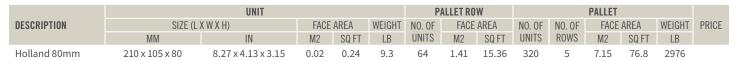
PATTERNS



Running Bond 1

Download the App Today. barkman

Holland 80mm



COLOURS ITEM NO.
Charcoal 202752







Specs: Holland has 8 horizontal layers per pallet and each layer is 9.6 sq. ft. per layer

Notes: Recommended to use Polybind Complete G2 Polymeric Sand for commercial applications. See Holland on page 7 for patterns. A \$35.00 returnable pallet fee will be charged to any bundle of Holland 8CM. Special order minimum quantity is 1000 sq ft. Contact your local Barkman sales representative for further details. The Unit of Measure for Holland 80mm is Each.







Herringbone
Pieces per 100 sq. ft.
417 pieces: 8 x 4 = 100% of total area




Running Bond 1
Pieces per 100 sq. ft.
417 pieces: 8 x 4 = 100% of total area



Soldier Course



Sailor Course



Parquet
Pieces per 100 sq. ft.
417 pieces: 8 x 4 = 100% of total area

Mesa Flagstone

| | | UNIT | | | | PALLET | | | | | | |
|----------------|--------------------|----------------------|---------------|-------|--------|-------------------|--------|------|------|--------|-------|--|
| DESCRIPTION | SIZE (L | FACE | FACE AREA WEI | | NO. OF | NO. OF | NO. OF | FACE | AREA | WEIGHT | PRICE | |
| | MM | IN | M2 | SQ FT | LB | HORIZONTAL LAYERS | UNITS | ROWS | M2 | SQ FT | LB | |
| Mesa Flagstone | 613.3 x 330.8 x 80 | 24.14 x 13.02 x 3.15 | 0.15 | 1.62 | 58 | 8 | 48 | - | 7.2 | 77.76 | 2784 | |

| COLOURS | ITEM NO. |
|-------------|----------|
| Sierra Grey | 241646 |
| Sterling | 241648 |

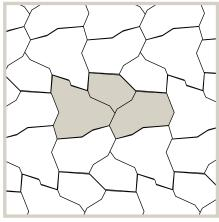




19

Notes: Available to order in full pallets only. Recommended to use **Paver Saver Mat (103164)** between plate compactor and paver surface. Recommended to use Alliance Polybind Complete G2 sand to accommodate the false joints. A \$35.00 returnable pallet fee will be charged to any bundle of Mesa Flagstone. Special order minimum quantity is 1000 sq ft. Contact your local Barkman sales representative for further details. The Unit of Measure for Mesa Flagstone is Each.

PATTERNS



Pieces per 100 sqft 62 pieces Mesa Flagstone = 100% of total area,

2-2023 Download the App Today. Destroyen

Navarro

| | | UNIT | | | | PALLET | | | | | | |
|-------------|------------------|----------------------|-----------|-------|--------|-------------------|--------|--------|------|-------|--------|-------|
| DESCRIPTION | SIZE (L X W X H) | | FACE AREA | | WEIGHT | NO. OF | NO. OF | NO. OF | FACE | AREA | WEIGHT | PRICE |
| | MM | IN | M2 | SQ FT | LB | HORIZONTAL LAYERS | UNITS | ROWS | M2 | SQ FT | LB | |
| 12 x 6 | 306 x 153 x 80 | 12.05 x 6.02 x 3.15 | 0.05 | 0.5 | 19 | | 35 | - | | | | |
| 12 x 12 | 306 x 306 x 80 | 12.05 x 12.05 x 3.15 | 0.09 | 1 | 38 | 7 | 35 | - | 7.80 | 84 | 3100 | |
| 12 x 18 | 306 x 459 x 80 | 12.05 x 18.07 x 3.15 | 0.14 | 1.50 | 57 | | 21 | - | | | | |


| COLOURS | ITEM NO. |
|-------------|----------|
| Sierra Grey | 202719 |
| Charcoal | 242303 |





Notes: Available to order in full pallets only. Each bundle contains 84 sq. ft. between the three sizes. Recommended to use **Paver Saver Mat (103164)** between plate compactor and surface. Recommended to use Polybind Complete G2 Polymeric Sand for commercial applications. A \$35.00 returnable pallet fee will be charged to any bundle of Navarro. Special order minimum quantity is 1000 sq ft. Contact your local Barkman sales representative for further details. The Unit of Measure for Navarro is Layer.

PATTERNS




Pattern 3

Broadway, Planks and Contour 100mm

| | | UNIT | | | | | PAL | LET | | | | |
|--------------------|-----------------|----------------------|------|-------|--------|-------------------|--------|--------|------|-------|--------|-------|
| DESCRIPTION | SIZE (I | LXWXH) | FACE | AREA | WEIGHT | NO. OF | NO. OF | NO. OF | FACE | AREA | WEIGHT | PRICE |
| | MM | IN | M2 | SQ FT | LB | HORIZONTAL LAYERS | UNITS | ROWS | M2 | SQ FT | LB | |
| BROADWAY 100MM | | | | | | | | | | | | |
| 300 x 150 x 100 | 300 x 150 x 100 | 11.81 x 5.91 x 3.94 | 0.04 | 0.48 | 22.88 | 6 | 144 | - | 6.42 | 69.12 | 3295 | |
| 300 x 300 x 100 | 300 x 300 x 100 | 11.81 x 11.81 x 3.94 | 0.09 | 0.97 | 45.76 | 6 | 72 | - | 6.48 | 69.84 | 3295 | |
| 600 x 300 x 100 | 600 x 300 x 100 | 23.62 x 11.81 x 3.94 | 0.18 | 1.94 | 91.53 | 6 | 36 | - | 6.48 | 69.84 | 3295 | |
| 900 x 450 x 100* | 900 x 450 x 100 | 35.43 x 17.72 x 3.94 | 0.4 | 4.36 | 205.94 | 6 | 12 | - | 4.86 | 52.32 | 2471 | |
| 900 x 900 x 100* | 900 x 900 x 100 | 35.43 x 35.43 x 3.94 | 0.81 | 8.72 | 411.87 | 6 | 6 | - | 4.86 | 52.32 | 2471 | |
| BROADWAY PLANKS 10 | OMM | | | | | | | | | | | |
| 451 x 76 x 100 | 451 x 76 x 100 | 17.76 x 2.99 x 3.94 | 0.03 | 0.37 | 17.43 | 6 | 132 | - | 4.53 | 48.84 | 2301 | |
| 400 x 100 x 100 | 400 x 100 x 100 | 15.75 x 3.94 x 3.94 | 0.04 | 0.43 | 20.34 | 6 | 144 | - | 5.75 | 61.92 | 2929 | |
| 600 x 150 x 100 | 600 x 150 x 100 | 23.62 x 5.91 x 3.94 | 0.09 | 0.97 | 45.76 | 6 | 72 | - | 6.48 | 69.84 | 3295 | |
| BROADWAY CONTOUR | 100MM NEW | | | | | | | | | | | |
| 451 x 76 x 100 | 451 x 76 x 100 | 17.76 x 2.99 x 3.94 | 0.03 | 0.37 | 17.43 | 6 | 132 | - | 4.53 | 48.84 | 2301 | |
| 400 x 100 x 100 | 400 x 100 x 100 | 15.75 x 3.94 x 3.94 | 0.04 | 0.43 | 20.34 | 6 | 144 | - | 5.75 | 61.92 | 2929 | |
| 600 x 150 x 100 | 600 x 150 x 100 | 23.62 x 5.91 x 3.94 | 0.09 | 0.97 | 45.76 | 6 | 72 | - | 6.48 | 69.84 | 3295 | |
| 600 x 300 x 100 | 600 x 300 x 100 | 23.62 x 11.81 x 3.94 | 0.18 | 1.94 | 91.53 | 6 | 36 | - | 6.48 | 69.84 | 3295 | |


| COLOURS | ITEM NO. 300X150 | ITEM NO 300X300 | ITEM NO 600X300 | ITEM NO 900X450* | ITEM NO 900X900* | ITEM NO. 451X76 | ITEM NO 100X400 | ITEM NO 150X600 |
|--------------|---------------------|--------------------|--------------------|---------------------|---------------------|--------------------|--------------------|--------------------|
| FACE MIX | | | | | | | | |
| Natural | | | | 235319 | 235320 | | | |
| Ash | | | | 241475 | 241476 | | | |
| Charcoal | | | | 235313 | 235314 | | | |
| Sterling | 241810 | 235323 | 235324 | 235325 | 235326 | 235321 | 239914 | 239915 |
| Amber | 241814 | 239856 | 239857 | 239858 | 239859 | 239854 | 239920 | 239921 |
| Quartz | 241812 | 236658 | 236659 | 236660 | 236661 | 236656 | 239916 | 239917 |
| THRU MIX | | | | | | | | |
| Natural | 241798 | 202852 | 202853 | | | 214576 | 239924 | 239925 |
| Ash | 241806 | 223059 | 223060 | | | 214573 | 241477 | 241478 |
| Charcoal | 241797 | 213183 | 212503 | | | 214570 | 239922 | 239923 |
| BROADWAY CON | TOUR - SPECIA | AL ORDER | | | | | | |
| Natural | | | 143558-SO | | | 143561-SO | 143552-SO | 143555-SO |
| Ash | | | 143560-SO | | | 143563-SO | 143554-SO | 143557-SO |
| Charcoal | | | 143559-SO | | | 143562-SO | 143553-SO | 143556-SO |
| Sterling | | | 143724-SO | | | 143725-SO | 143722-SO | 143723-SO |





Notes: For over 50 Broadway Paver Patterns please visit our website. Available to order in full pallets only. Recommended to use Polybind Complete G2 Polymeric Sand for commercial application. A \$35.00 returnable pallet fee will be charged to any bundle of Broadway. Special order minimum quantity is 1000 sq ft per size. *900 x 450 x 100mm and 900 x 900 x 100mm are special order items only. Contact your local Barkman sales representative for further details. The Unit of Measure for Broadway, Planks and Contour 100mm is Each. Broadway Contour 100mm is a special order product. This new product features a striated texture that's slip-resistant and adds a striking accent to any given space.





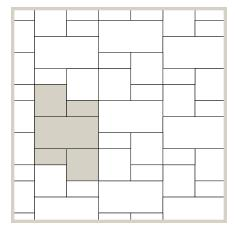
2-2023 Download the App Today. 21

Broadway, Planks and Contour 100mm

PATTERNS


Pattern 1

Pieces per 100 Sqft (6) 150 x 300 = 50%, 102 pcs (1) 300 x 300 = 17%, 17 pcs (1) 600 x 300 = 33%, 17 pcs




Pattern 2

Pieces per 100 Sqft (2) 150 x 300 = 20%, 42 pcs (1) 300 x 300 = 40%, 42 pcs (1) 600 x 300 = 40%, 21 pcs



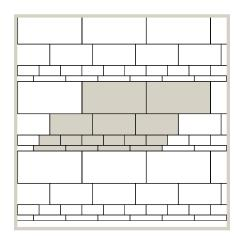
Pattern 3

Pieces per 100 Sqft 300 x 300 = 54%, 56 pcs 300 x 150 = 46%, 126 pcs



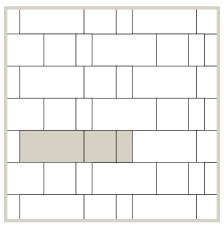
Pattern 4

Pieces per 100 Sqft (1) 900 x 900 = 50%, 6 pcs (2) 900 x 450 = 50%, 12 pcs




Pattern 5

Pieces per 100 Sqft (2) 900 x 450 = 46%, 12 pcs (3) 600 x 300 = 31%, 12 pcs (6) 300 x 150 = 15%, 36 pcs (4) 451 x 76 = 8%, 24 pcs



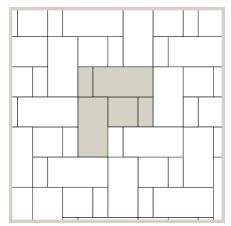
Pattern 6

Pieces per 100 Sqft (1) 150 x 300 = 14%, 29 pcs (1) 300 x 300 = 29%, 29 pcs (1) 600 x 300 = 57%, 29 pcs



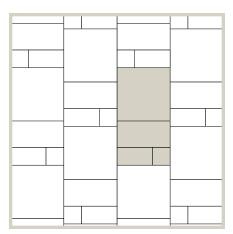
Pattern 7

Pieces per 100 Sqft (2) 300 x 150 = 16.5%, 34 pcs (1) 300 x 300 = 16.5%, 17 pcs (2) 600 x 300 = 67%, 34 pcs



Pattern 8

Pieces per 100 Sqft (2) 300 x 150 = 16.5%, 34 pcs (1) 300 x 300 = 16.5%, 17 pcs (2) 600 x 300 = 67%, 34 pcs



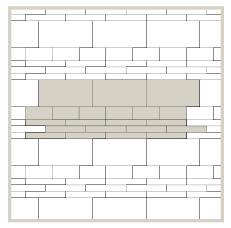
Pattern 9

Pieces per 100 Sqft

(1) 900 x 900 = 54%, 7 pcs


(1) 900 x 450 = 27%, 7 pcs (1) 600 x 300 = 13%, 7 pcs

(1) 300 x 300 = 6%, 7 pcs



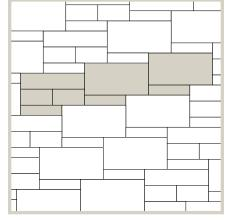
Pattern 10

Pieces per 100 Sqft (3) 600 x 300 = 44.2%, 24 pcs (6) 300 x 150 = 22%, 48 pcs (12) 451 x 76 = 33.8%, 96 pcs



Pattern 11

Pieces per 100 Sqft (6) 600 x 150 = 46%, 48 pcs (9) 400 x 100 = 30.6%, 72 pcs (8) 451 x 76 = 23.4%, 64 pcs



Pattern 12

Pieces per 100 Sqft

(2) 600 x 300 = 54.7%, 28 pcs

(1) 600 x 150 = 13.7%, 14 pcs

(3) 400 x 100 = 18.1%, 42 pcs

(2) 300 x 150 = 13.5%, 28 pcs

2-2023 Download the App Today.

23

Colonial Eco

| | UNIT | | | | | | ALLET RO | W | PALLET | | | | | |
|--------------|------------------|--------------------|------|----------------|----|--------|-----------|-------|--------|--------|------|-------|--------|-------|
| DESCRIPTION | SIZE (L X W X H) | | | FACE AREA WEIG | | NO. OF | FACE AREA | | NO. OF | NO. OF | FACE | AREA | WEIGHT | PRICE |
| | MM | IN | M2 | SQ FT | LB | UNITS | M2 | SQ FT | UNITS | ROWS | M2 | SQ FT | LB | |
| Colonial Eco | 157 x 157 x 80 | 6.18 x 6.18 x 3.15 | 0.03 | 0.27 | 9 | 40 | 0.99 | 10.61 | 280 | 7 | 7.02 | 75.6 | 2451 | |

COLOURS ITEM NO.
Special order -





Specs: Colonial Eco has 8 horizontal layers per pallet and each layer is 9.45 sq. ft. per layer

Notes: This is a non-stocking item, special order only. Please contact Barkman for colour availability. A \$35.00 returnable pallet fee will be charged to any bundle of Colonial Eco. Special order minimum quantity is 1000 sq ft. Contact your local Barkman sales representative for further details.

Holland Eco

| | | UNIT | | | | PALLET ROW PALLET | | | | | | | | |
|-------------|------------------|--------------------|------|-------------|------|-------------------|-----------|-------|---------------|------|-----------|-------|--------|-------|
| DESCRIPTION | SIZE (L X W X H) | | FACE | FACE AREA V | | NO. OF | FACE AREA | | NO. OF NO. OF | | FACE AREA | | WEIGHT | PRICE |
| | MM | IN | M2 | SQ FT | LB | UNITS | M2 | SQ FT | UNITS | ROWS | M2 | SQ FT | LB | |
| Holland Eco | 210 x 105 x 80 | 8.27 x 4.13 x 3.15 | 0.02 | 0.24 | 9.05 | - | - | - | 320 full | - | 7.13 | 76.8 | 2918 | |
| | | | | | | | | | 64 half | | | | | |

COLOURS ITEM NO.
Special order -





Specs: Holland Eco has 8 horizontal layers per pallet and each layer is 9.6 sq. ft. per layer

Notes: This is a non-stocking item, special order only. Please contact Barkman for colour availability. The 64 half stones included in each pallet is not charged. See Holland on page 9 for patterns. A \$35.00 returnable pallet fee will be charged to any bundle of Holland Eco. Special order minimum quantity is 1000 sq ft. Contact your local Barkman sales representative for further details.

Turfstone Eco

| | UNIT | | | | | | PALLET ROW | | | PALLET | | | | |
|---------------|------------------|----------------------|------|-------------|------|--------|------------|-------|--------|--------|------|-------|--------|-------|
| DESCRIPTION | SIZE (L X W X H) | | FACE | FACE AREA V | | NO. OF | FACE AREA | | NO. OF | NO. OF | FACE | AREA | WEIGHT | PRICE |
| | MM | IN | M2 | SQ FT | LB | UNITS | M2 | SQ FT | UNITS | ROWS | M2 | SQ FT | LB | |
| Turfstone Eco | 599 x 399 x 80 | 23.58 x 15.71 x 3.15 | 0.24 | 2.56 | 64.5 | 16 | 3.84 | 40.96 | 32 | 2 | 7.62 | 81.92 | 2064 | |

COLOURS ITEM NO.
Natural 202846





Specs: Turfstone Eco has 8 horizontal layers per pallet and each layer is 10.24 sq. ft. per layer

Notes: A \$35.00 returnable pallet fee will be charged to any bundle of Turfstone Eco. Contact your local Barkman sales representative for further details. The Unit of Measure for Turfstone Eco is Each.

Paver Material Requirements

| 1) EXCAVATION DEPTH | | | | |
|------------------------|-------------|--------------|---------------|----------------|
| MATERIAL | FOR PEDESTF | RIAN TRAFFIC | FOR LIGHT VEH | ICULAR TRAFFIC |
| IVIAI LINIAL | MM | IN | MM | IN |
| Pavers | 60 | 2.36 | 60 | 2.36 |
| Sand | 25.4 | 1 | 25.4 | 1 |
| Gravel Base | 102-152 | 4-6 | 203-305 | 8-12 |
| Total Excavation Depth | 178-229 | 7–9 | 279-381 | 11-15 |

Gravel base: Use minimum depths in a well-drained area or undisturbed soil. Use maximum depths in poorly drained area or distributed soil. 0.5" less is required to compensate compacting of pavers. If soil is saturated more than 50% of the time, filter fabric and extra base should be used.

When installing thicker pavers add equivalent total excavation depth. Note that not all 60mm pavers are suitable for vehicular traffic.

2) BASE MATERIAL

Granular Base

| WIDTH | | LENGTH | | BASE DEPTH | | | | MATERIAL REQUIRED |
|-------|---|--------|---|------------|---|--------|---|-------------------|
| m | X | m | X | m ÷ 0.3048 | ÷ | 0.6858 | = | m³ |
| ft | X | ft | X | ft ÷ 12 | ÷ | 27 | = | cu yd |
| | | | | | | | | |

Bedding Sand

| WIDTH | | LENGTH | | | | MATERIAL REQUIRED |
|-------|---|--------|---|--------|---|-------------------|
| m | X | m | X | 0.0255 | = | m³ |
| ft | X | ft | X | 0.0031 | = | cu yd |
| | | | | | | |

3) EDGING

Edging

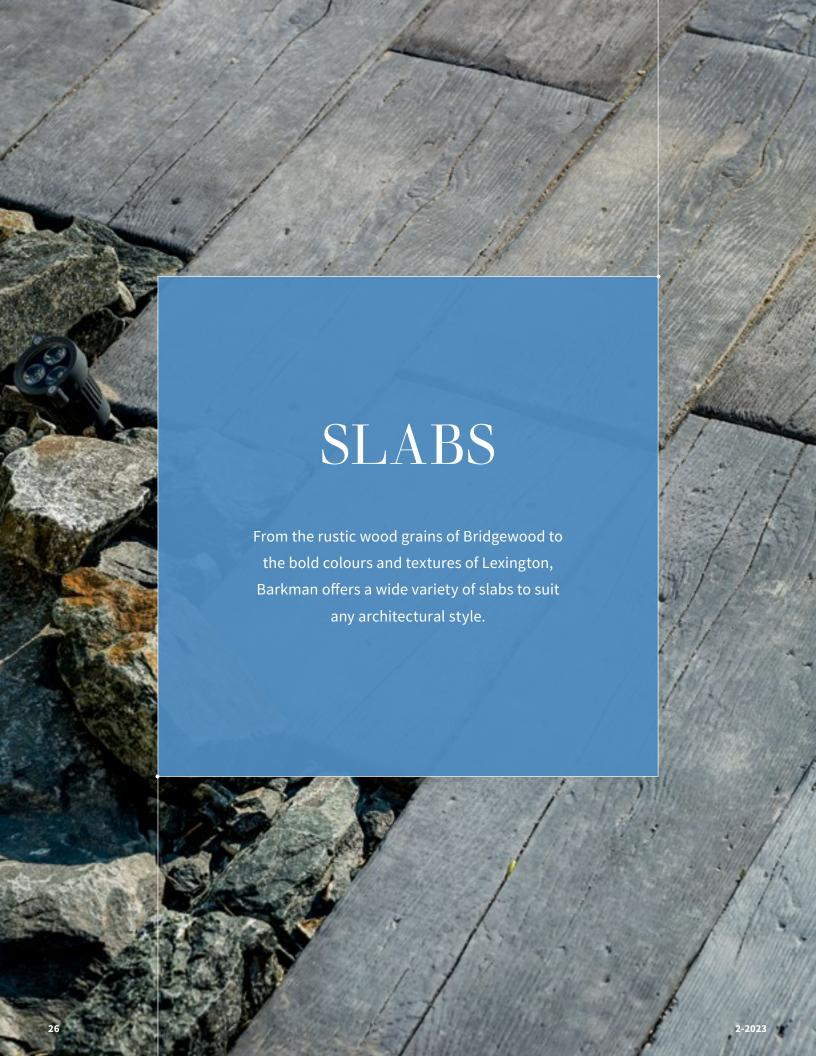
| LENGTH OF EDGE | | | | SNAP EDGE |
|----------------|---|--------|---|---------------|
| m | ÷ | 2.4384 | = | No. of Pieces |
| ft | ÷ | 8 | = | No. of Pieces |

Spikes

| LENGTH OF EDGE | | | | SPIKES |
|----------------|---|--------|---|---------------|
| m | ÷ | 3.2808 | = | No. of Spikes |
| ft | X | 1 | = | No. of Spikes |
| | | | | |

2-2023 Download the App Today.

25



Arborwood

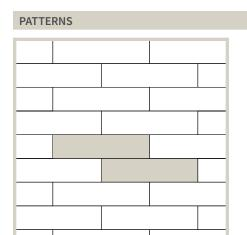
| | UNIT | | | | | PALLET | | | | | |
|-------------|----------------|--------------------|------|-------|--------|-------------------|--------|------|-------|--------|-------|
| DESCRIPTION | SIZE (L.) | X W X H) | FACE | AREA | WEIGHT | NO. OF | NO. OF | FACE | AREA | WEIGHT | PRICE |
| | MM | IN | M2 | SQ FT | LB | HORIZONTAL LAYERS | UNITS | M2 | SQ FT | LB | |
| Arborwood | 800 x 200 x 60 | 31.5 x 7.87 x 2.36 | 0.16 | 1.72 | 48.83 | 10 | 50 | 8 | 86.11 | 2441 | |

| COLOURS | ITEM NO. |
|------------------|----------|
| Kodiak Brown | 138915 |
| Timber Wolf Grey | 138916 |

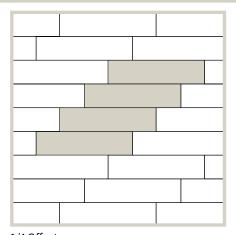





Notes: Available to order in full pallets only. A \$35.00 returnable pallet fee will be charged to any bundle of Arborwood. When installing this product, make sure to include a 2-5mm gap between each unit. This will provide enough room for the jointing sand and make installation easier.



1/2 Offset Pieces per 100 Sqft 59 pieces Arborwood = 100% of total area



1/4 Offset Pieces per 100 Sqft 59 pieces Arborwood = 100% of total area



Herringbone
Pieces per 100 Sqft
59 pieces Arborwood = 100% of total area


Download the App Today. barkman

Bridgewood

| DESCRIPTION | | UNIT | | | | | | PALLET | | | |
|-------------|------------------|------------------|------|-----------|------|------------|--------|--------|-------|--------|-------|
| | SIZE (L X W X H) | | | FACE AREA | | NO. 0F | NO. OF | FACE | AREA | WEIGHT | PRICE |
| | MM | IN | M2 | SQ FT | LB | LB UNITS F | | M2 | SQ FT | LB | |
| 17 x 10 | 440 x 250 x 51 | 17.32 x 9.84 x 2 | 0.11 | 1.18 | 28.5 | 40 | - | 4.39 | 47.2 | 1140 | |
| 23 x 10 | 595 x 250 x 51 | 23.43 x 9.84 x 2 | 0.15 | 1.6 | 38.5 | 20 | - | 2.97 | 32 | 770 | |
| 35 x 10 | 890 x 250 x 51 | 35.04 x 9.84 x 2 | 0.22 | 2.39 | 58 | 20 | - | 4.45 | 47.9 | 1160 | |

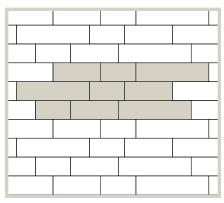
| COLOURS | ITEM NO. 17X10 | ITEM NO. 23X10 | ITEM NO. 35X10 |
|----------------|-------------------|-------------------|-------------------|
| Cedar Brown | 114278 | 114280 | 114282 |
| Weathered Grey | 114277 | 114279 | 114281 |





Notes: Available to order in full pallets. Bridgewood should incorporate a 1/8" to 1/4" (3mm to 6mm) gap between each plank. Plank thicknesses will vary; this is intentional to replicate real planks. Can be laid with all three sizes, or a selection of one or two at any size in a running bond pattern. To achieve the most desired look, Bridgewood is intended to be laid in all three sizes with a 1:1:1 ratio. To calculate number of pieces, Area / 5.17 = how many pieces required. A \$35.00 returnable pallet fee will be charged to any bundle of Bridgewood. Unit of measure for Bridgewood is Each.

PATTERNS



Pieces per 100 sq. ft.


20 pieces: 17 x 10 = 23% of total area 20 pieces: 24 x 10 = 31% of total area 20 pieces: 35 x 10 = 46% of total area

Brookside

| | UNIT | | | | | PALLET | | | | | |
|-------------|------------------|----------------------|------------------|-------|--------|-------------------|------------------|------|--------|--------|-------|
| DESCRIPTION | SIZE (L X W X H) | | FACE AREA WEIGHT | | WEIGHT | NO. OF | NO. OF FACE AREA | | AREA | WEIGHT | PRICE |
| | MM | IN | M2 | SQ FT | LB | HORIZONTAL LAYERS | UNITS | M2 | SQ FT | LB | |
| 16 x 16 | 400 x 400 x 50 | 15.75 x 15.75 x 1.97 | 0.16 | 1.72 | 40.68 | 7 | 42 | 6.72 | 72.33 | 1709 | |
| 16 x 24 | 400 x 600 x 50 | 15.75 x 23.62 x 1.97 | 0.24 | 2.58 | 61.02 | 10 | 40 | 9.60 | 103.33 | 2441 | |

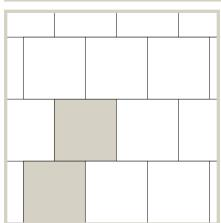
| COLOURS | ITEM NO. 16X16 | ITEM NO. 16X24 |
|-------------|----------------|----------------|
| Charcoal | 123705 | 123709 |
| Sierra Grey | 123707 | 123710 |
| Hazel | 123708 | 123711 |



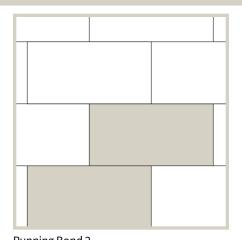


Notes: Available to order in full pallets only. A \$35.00 returnable pallet fee will be charged to any bundle of Brookside. When installing this product, make sure to include a 2–5mm gap between each unit. This will provide enough room for the jointing sand and make installation easier. Unit of measure for Bridgewood is Each.

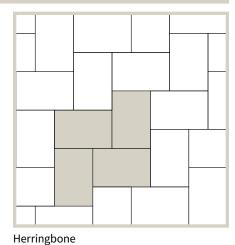
PATTERNS



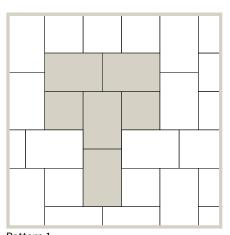
Running Bond 1 Pieces per 100 sq. ft. 59 pieces: 16 x 16 = 100% of total area



Running Bond 2 Pieces per 100 sq. ft. 39 pieces: 16 x 24 = 100% of total area



Pieces per 100 sq. ft.
39 pieces: 16 x 24 = 100% of total area



Pattern 1 Pieces per 100 sq. ft.

15 pieces: 16 x 16 = 25% of total area 29 pieces: 16 x 24 = 75% of total area

Diamond Face

| | UNIT | | | | | PALLET | | | | | |
|-------------|------------------|-------------|-----------|-------|--------|-------------------|--------|------|--------|--------|-------|
| DESCRIPTION | SIZE (L X W X H) | | FACE AREA | | WEIGHT | NO. OF | NO. OF | FACE | AREA | WEIGHT | PRICE |
| | MM | IN | M2 | SQ FT | LB | HORIZONTAL LAYERS | UNITS | M2 | SQ FT | LB | |
| 18 x 18 | 457 x 457 x 51 | 18 x 18 x 2 | 0.21 | 2.25 | 53.95 | 10 | 40 | 8.35 | 89.92 | 2158 | |
| 24 x 24 | 610 x 610 x 51 | 24 x 24 x 2 | 0.37 | 4 | 96.13 | 10 | 20 | 7.44 | 80 | 1923 | |
| 24 x 30 | 610 x 762 x 51 | 24 x 30 x 2 | 0.46 | 5 | 120.08 | 10 | 20 | 9.30 | 100.07 | 2402 | |

| COLOURS | ITEM NO. | ITEM NO. | ITEM NO. |
|---------|----------|----------|----------|
| | 18X18 | 24X24 | 24X30 |
| Natural | 140159 | 140158 | 140157 |





Notes: Available to order in full bundles only. A \$35.00 returnable pallet fee will be charged to any bundle of Diamond Face. When installing this product, make sure to include a 2-5mm gap between each unit. This will provide enough room for the jointing sand and make installation easier.

Footing Pads

| | UNIT | | | | | PALLET | | | | | |
|-------------|------------------|-------------|-------------|-------|--------|-------------------|--------|-----------|-------|--------|-------|
| DESCRIPTION | SIZE (L X W X H) | | FACE AREA \ | | WEIGHT | NO. OF | NO. OF | FACE AREA | | WEIGHT | PRICE |
| | MM | IN | M2 | SQ FT | LB | HORIZONTAL LAYERS | UNITS | M2 | SQ FT | LB | |
| 12 x 12 x 4 | 305 x 305 x 102 | 12 x 12 x 4 | - | - | 49 | 5 | 60 | - | - | 2940 | |
| 18 x 18 x 4 | 457 x 457 x 102 | 18 x 18 x 4 | - | - | 113 | 6 | 24 | - | - | 2712 | |
| 18 x 18 x 6 | 457 x 457 x 152 | 18 x 18 x 6 | - | - | 164 | 5 | 20 | - | - | 3280 | |
| 24 x 24 x 6 | 610 x 610 x 152 | 24 x 24 x 6 | - | - | 290 | 4 | 8 | - | - | 2320 | |

| COLOURS | ITEM NO. | ITEM NO. | ITEM NO. | ITEM NO. |
|---------|----------|----------|----------|----------|
| | 12X12X4 | 18X18X4 | 18X18X6 | 24X24X6 |
| Matural | 105905 | 105900 | 105000 | 105006 |





Notes: Indent for post T slot on 12" x 12" x 4" and 18" x 18" x 4" is 1". Available to order in full pallets only. A \$35.00 returnable pallet fee will be charged to any bundle of Footing Pads.

Lexington

| | | UNIT | | | PALLET | | | | | | |
|-------------|------------------|----------------------|-----------|-------|--------|-------------------|--------|------|--------|--------|-------|
| DESCRIPTION | SIZE (L X W X H) | | FACE AREA | | WEIGHT | NO. OF | NO. OF | FACE | AREA | WEIGHT | PRICE |
| | MM | IN | M2 | SQ FT | LB | HORIZONTAL LAYERS | UNITS | M2 | SQ FT | LB | |
| 16 x 16 | 400 x 400 x 50 | 15.75 x 15.75 x 1.97 | 0.16 | 1.72 | 40.68 | 7 | 42 | 6.72 | 72.33 | 1709 | |
| 16 x 24 | 400 x 600 x 50 | 15.75 x 23.62 x 1.97 | 0.24 | 2.58 | 61.02 | 10 | 40 | 9.6 | 103.33 | 2441 | |

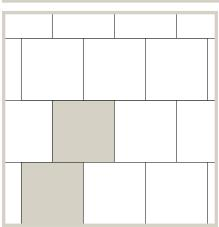
| COLOURS | ITEM NO. 16X16 | ITEM NO. 16X24 |
|-----------|----------------|----------------|
| Sandstone | 123714 | 123717 |
| Sterling | 123712 | 123715 |
| Flint | 123713 | 123716 |



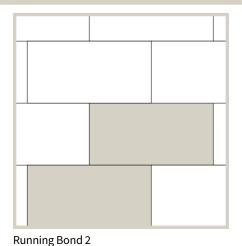


Notes: Available to order in full pallets only. A \$35.00 returnable pallet fee will be charged to any bundle of Lexington. When installing this product, make sure to include a 2-5mm gap between each unit. This will provide enough room for the jointing sand and make installation easier.

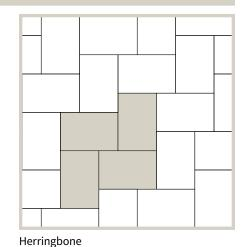
PATTERNS



Running Bond 1 Pieces per 100 sq. ft. 59 pieces: 16 x 16 = 100% of total area

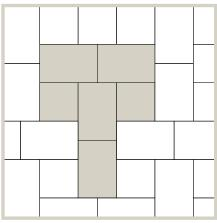


Pieces per 100 sq. ft. 39 pieces: 16 x 24 = 100% of total area



Pieces per 100 sq. ft.

39 pieces: 16 x 24 = 100% of total area



Pattern 1 Pieces per 100 sq. ft.

15 pieces: 16 x 16 = 25% of total area 29 pieces: 16 x 24 = 75% of total area

31

Rosetta Dimensional Flagstone

| | | UNIT | | | | | PALLET | | | | |
|-------------|----------------|-------------|------|-------|--------|-------------------|--------|------|-------|--------|-------|
| DESCRIPTION | SIZE (L. | X W X H) | FACE | AREA | WEIGHT | NO. OF | NO. 0F | FACE | AREA | WEIGHT | PRICE |
| | MM | IN | M2 | SQ FT | LB | HORIZONTAL LAYERS | UNITS | M2 | SQ FT | LB | |
| 12 x 6 | 305 x 152 x 51 | 12 x 6 x 2 | 0.05 | 0.5 | 11.99 | | 8 | | | | |
| 12 x 12 | 305 x 305 x 51 | 12 x 12 x 2 | 0.09 | 1 | 23.97 | | 8 | | | | |
| 12 x 18 | 305 x 457 x 51 | 12 x 18 x 2 | 0.14 | 1.5 | 35.95 | 8 | 8 | 9.10 | 98 | 2350 | |
| 18 x 18 | 457 x 457 x 51 | 18 x 18 x 2 | 0.21 | 2.25 | 53.96 | 0 | 8 | 9.10 | 30 | 2330 | |
| 18 x 24 | 457 x 610 x 51 | 18 x 24 x 2 | 0.28 | 3 | 71.94 | | 8 | | | | |
| 24 x 24 | 610 x 610 x 51 | 24 x 24 x 2 | 0.37 | 4 | 95.91 | | 8 | | | | |

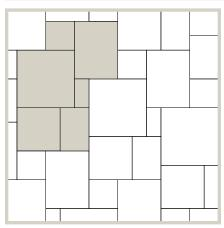
| COLOURS | ITEM NO. |
|-------------------|----------|
| Fond du Lac | 241426 |
| Copper Canyon | 241425 |
| Pacific Grey | 241428 |
| Northern Charcoal | 241427 |

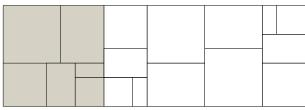




Notes: Available to order in full pallets only. Pallet contains all slab sizes. A \$35.00 returnable pallet fee will be charged to any bundle of Dimensional Flagstone. Make sure to include a 1/4" to 3/8" (6mm to 10mm) joint gap between each unit for easier installation. There are 8 layers per pallet and one of each piece per layer. The Unit of Measure for Dimensional Flagstone is Layer.

PATTERNS





Walkway

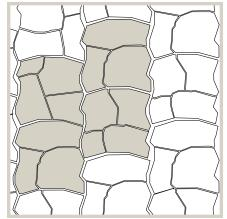
Random Pattern

Rosetta Grand Flagstone

| | | UNIT | | | | | PALLET | | | | |
|--------------------------|-----------------|-------------|------|---------|--------|-------------------|--------------|------|-----------|---------------|-------------------------------|
| DESCRIPTION | SIZE (L | X W X H) | FACE | AREA | WEIGHT | NO. OF | NO. OF | FACE | AREA | WEIGHT | PRICE |
| | MM | IN | M2 | SQ FT | LB | HORIZONTAL LAYERS | UNITS | M2 | SQ FT | LB | |
| Rosetta® Grand Flagstone | 1067 x 965 x 51 | 42 x 38 x 2 | - | - | - | 8 | 24-32 | 8.36 | 90 | 2000 | |
| | | | | | | | | | | | |
| COLOURS | ITEM NO. | | 133 | | 200 | | | | | | |
| Fond du Lac | 241430 | | | KIND OF | 111 | | | | | _ | |
| Copper Canyon | 241429 | | 10 | | A L | | \square | 7 | 1 | | 17 |
| Pacific Grey | 241432 | | 260 | 1 | 33/200 | |) \ <u> </u> | } } | ′_لـم | \rightarrow | $\left\langle -\right\rangle$ |
| Northern Charcoal | 241431 | | 1500 | TANK! | VENA | | Δ | (| acksquare | , (_ | 1 |
| | | | 200 | | TOPE | | | J [_ | | | 7 |
| | | | 1250 | | VZ | 100 | | | | | |

Notes: Measurements (42 x 38 x 2) based on layer configuration. Three to four pieces per layer. Eight layers per pallet, one shape per layer. Available to order in full pallets only. A \$35.00 returnable pallet fee will be charged to any bundle of Grand Flagstone. Make sure to include a 1/4" to 3/8" (6mm to 10mm) joint gap between each unit for easier installation. The Unit of Measure for Grand Flagstone is Layer.

PATTERNS





Optional: Trim Edges for Straight Lines

Pattern with All Four Layers

Stepping Stones

| | | UNIT | | | | PALLET | | | | | |
|------------------|-------------------------|----------------------|-----------|-------|--------|-------------------|--------|------|-------|--------|-------|
| DESCRIPTION | SIZE (L X W X H) | | FACE AREA | | WEIGHT | NO. OF | NO. OF | FACE | AREA | WEIGHT | PRICE |
| | MM | IN | M2 | SQ FT | LB | HORIZONTAL LAYERS | UNITS | M2 | SQ FT | LB | |
| Broadway | 300 x 300 x 65 | 11.81 x 11.81 x 2.56 | 0.09 | 0.97 | 29.75 | 10 | 90 | 8.10 | 87.3 | 2678 | |
| | | | | | | | | | | | |
| COLOURS FACE MIX | ITEM NO. 300 X 300 X 65 | i | | | | | | | | | |
| | | | | | | | | | | | |

| COLOURS FACE MIX | ITEM NO. 300 X 300 X 65 |
|-----------------------|-------------------------|
| Natural | 234989 |
| Ash | 241041 |
| Charcoal | 234993 |
| Sterling | 234997 |
| Sandstone | 241044 |
| Amber | 239852 |
| Quartz | 236644 |
| Sierra Grey (BC Only) | 143650 |
| Graphite (BC Only) | 143654 |





Notes: Broadway 300 x 300 x 65mm can be used as a Stepping Stone. Available to order in full pallets only. A \$35.00 returnable pallet fee will be charged to any bundle. Special order minimum quantity is 1000 sq ft per size. Contact your local Barkman sales representative for further details. The Unit of Measure for Stepping Stones is Each

2-2023 Download the App Today.

33

Terrace NEW BC-EXCLUSIVE

| | | UNIT | | | | | PALLET | | | | |
|-------------|----------------|-------------|------|-------|--------|-------------------|--------|------|-------|--------|-------|
| DESCRIPTION | SIZE (L) | (WXH) | FACE | AREA | WEIGHT | NO. OF | NO. OF | FACE | AREA | WEIGHT | PRICE |
| | MM | IN | M2 | SQ FT | LB | HORIZONTAL LAYERS | UNITS | M2 | SQ FT | LB | |
| 24 x 24 | 610 x 610 x 51 | 24 x 24 x 2 | 0.37 | 4 | 96.13 | 10 | 20 | 7.44 | 80 | 1923 | |

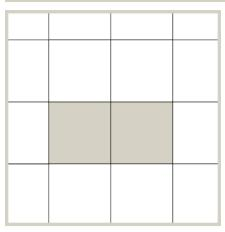
| COLOURS | ITEM NO. 24X24 |
|----------|----------------|
| Natural | 143647 |
| Charcoal | 143648 |
| Graphite | 143707 |

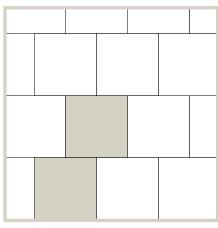




Notes: This product is for BC only. Terrace Slab uses pedestals for rooftop applications. Available to order in full bundles only. A \$35.00 returnable pallet fee will be charged to any bundle of Terrace Slab.

PATTERNS





Straight Running Bond



Architextures™

| | | UNIT | | | | PALLET | | | | | |
|-------------|------------------|---------------------|------|-------|--------|-------------------|-------|-----------|-------|--------|-------|
| DESCRIPTION | SIZE (H X W X D) | | FACE | AREA | WEIGHT | WEIGHT NO. OF | | FACE AREA | | WEIGHT | PRICE |
| | MM | IN | M2 | SQ FT | LB | HORIZONTAL LAYERS | UNITS | M2 | SQ FT | LB | |
| Standard | 150 x 900 x 285 | 5.9 x 35.43 x 11.22 | 0.13 | 1.45 | 188.77 | 3 | 15 | 2.02 | 21.80 | 2832 | |
| Coping | 150 x 900 x 285 | 5.9 x 35.43 x 11.22 | 0.13 | 1.45 | 189.9 | 3 | 15 | 2.02 | 21.80 | 2849 | |
| Corner | 150 x 900 x 285 | 5.9 x 35.43 x 11.22 | 0.13 | 1.45 | 184.14 | 2 | 10 | 1.35 | 14.53 | 1841 | |

| COLOURS | ITEM NO. Standard | ITEM NO. | ITEM NO. Corner |
|----------|----------------------|----------|--------------------|
| Flint | 134824 | 137750 | 134830 |
| Sterling | 134825 | 137752 | 134831 |
| Ash | 134826 | 137751 | 134832 |





Notes: Every bundle of coping units will come with 6 left end coping units, 6 right end coping units and 3 regular coping units which have open ends. Available to order in full pallets only. A \$35.00 returnable pallet fee will be charged to any bundle of Architextures. This product can be mechanically installed. To calculate pieces required, multiply the wall length, in feet, by 0.338. This will give you the number of pieces required per layer. Then multiply this by the number of layers to determine total quantity required. Please note that 0.338 is the multiplier used for both the standard and coping units.

Architextures[™] Atlas

| | | UNIT | | | | PALLET | | | | | |
|----------------|------------------|---------------------|------|-------|--------|-------------------|--------|-----------|-------|--------|-------|
| DESCRIPTION | SIZE (H X W X D) | | | AREA | WEIGHT | NO. OF | NO. OF | FACE AREA | | WEIGHT | PRICE |
| | MM | IN | M2 | SQ FT | LB | HORIZONTAL LAYERS | UNITS | M2 | SQ FT | LB | |
| Atlas Standard | 150 x 900 x 285 | 5.9 x 35.43 x 11.22 | 0.13 | 1.45 | 188.77 | 3 | 15 | 2.02 | 21.80 | 2832 | |
| Atlas Coping | 150 x 900 x 285 | 5.9 x 35.43 x 11.22 | 0.13 | 1.45 | 189.9 | 3 | 15 | 2.02 | 21.80 | 2849 | |
| Atlas Corner | 150 x 900 x 285 | 5.9 x 35.43 x 11.22 | 0.13 | 1.45 | 184.14 | 2 | 10 | 1.35 | 14.53 | 1841 | |

| COLOURS | ITEM NO. | ITEM NO. | ITEM NO. |
|----------|-----------|-----------|-----------|
| | Standard | Coping | Corner |
| Sterling | 139770-SO | 139771-SO | 139772-SO |





Notes: Every bundle of coping units will come with 6 left end coping units, 6 right end coping units and 3 regular coping units which have open ends. Available to order in full pallets only. A \$35.00 returnable pallet fee will be charged to any bundle of Architextures. This product can be mechanically installed. To calculate pieces required, multiply the wall length, in feet, by 0.338. This will give you the number of pieces required per layer. Then multiply this by the number of layers to determine total quantity required. Please note that 0.338 is the multiplier used for both the standard and coping units. Note that the closed end coping does not have the texture as the face does. Architecture Atlas is a special order product.

Bridgewood Wall

| | | PALL | ET | | | | | | | | |
|-----------------|------------------|------------|------|-------|--------|-------------------|--------|------|-------|--------|-------|
| DESCRIPTION | SIZE (H) | (WXD) | FACE | AREA | WEIGHT | NO. OF | NO. OF | FACE | AREA | WEIGHT | PRICE |
| | MM | IN | M2 | SQ FT | LB | HORIZONTAL LAYERS | UNITS | M2 | SQ FT | LB | |
| Bridgewood Wall | 152 x 1067 x 203 | 6 x 42 x 8 | 0.16 | 1.75 | 171 | 3 | 15 | 2.44 | 26.25 | 2526 | |

| COLOURS | ITEM NO. |
|----------------|----------|
| Cedar Brown | 138331 |
| Weathered Grey | 138332 |





Notes: Available to order in full pallets only. A \$35.00 returnable pallet fee will be charged to any bundle of Bridgewood Wall. To calculate pieces required, multiply the wall length, in feet, by 0.285. This will give you the number of pieces required per layer. Then multiply this by the number of layers to determine total quantity required.

Keystone Compac* III

| | | UNIT | | | | | PAL | LET | | | | |
|--|--------------------|----------------------|------|-------|--------|-------------------|-------------|--------|---------------------------|----------------------|---------|-------|
| DESCRIPTION | SIZE (H | X W X D) | FACE | AREA | WEIGHT | NO. OF | NO. OF | NO. OF | FACE | AREA | WEIGHT | PRICE |
| | MM | IN | M2 | SQ FT | LB | HORIZONTAL LAYERS | UNITS | ROWS | M2 | SQ FT | LB | |
| Keystone Compac III Hewnstone Standard | 203 x 457 x 305 | 8 x 18 x 12 | 0.09 | 1 | 77.88 | 5 | 30 | - | 2.78 | 29.96 | 2336 | |
| Keystone Compac III Hewnstone Corner | 203 x 457.2x 228.6 | 8 x 18 x 9 | - | - | 104 | 3 | 18 | - | 1.67 | 17.97 | 1872 | |
| Coping | 100x 450 x 300 | 3.94 x 17.72 x 11.81 | - | - | 66 | 6 | 48 | 2 | 21.95 linear metres | 72 linear feet | 3168 | |
| Fiberglass Alignment Pins | 13 x 133 | 0.5 x 5.25 | - | - | 0.08 | | 100/ box | - | - | - | 7.9/box | |

| COLOURS | ITEM NO. Standard | ITEM NO. CORNER | ITEM NO. Coping | ITEM NO. Fiberglass Pins |
|--------------------|----------------------|--------------------|--------------------|--------------------------------|
| Charcoal | 139848 | 134788 | 134799 | 123168 |
| Sierra Grey | 139849 | 134789 | 136462 | - |
| Natural | 142313 | 142312 | 142314 | - |
| Graphite (BC only) | 143708 | 143709 | | |
| | | | | |





Notes: Sold in full pallets only. A \$35.00 returnable pallet fee will be charged to any bundle of Keystone Compac III — Hewnstone. Use 2 fiberglass pins per block to connect. For near vertical batter, place pins in front hole location. For 8.5 degree batter, place pins in back hole location. For 4 degree batter, alternate pin location starting with back pin location on first course, front location on second course and alternating on consecutive layers. Alignment pins sold separately.

2-2023 Download the App Today.

$MagnumStone^{^{\text{\tiny{m}}}}$

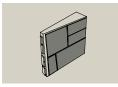
| | | UNIT | | | | PAL | LET RO |)W | | F | PALLET | | | |
|------------------------------|------------------------|--------------|-------|-------|--------|--------|--------|-------|--------|--------|--------|-------|--------|-------|
| DESCRIPTION | SIZE (H | X W X D) | FACE | AREA | WEIGHT | NO. OF | FACE | AREA | NO. OF | NO. OF | FACE | AREA | WEIGHT | PRICE |
| | MM | IN | M2 | SQ FT | LB | UNITS | M2 | SQ FT | UNITS | ROWS | M2 | SQ FT | LB | |
| Base Unit | 610 x 1219 x 610 | 24 x 48 x 24 | 0.745 | 8 | 1450 | - | - | - | 2 | - | - | - | 2900 | |
| Standard Unit | 610 x 1219 x 610 | 24 x 48 x 24 | 0.745 | 8 | 1450 | - | - | - | 2 | - | - | - | 2900 | |
| Top Unit | 610 x 1219 x 610 | 24 x 48 x 24 | 0.745 | 8 | 1450 | - | - | - | 2 | - | - | - | 2900 | |
| Half High Base Unit | 305 x 1219 x 610 | 12 x 48 x 24 | 0.37 | 4 | 700 | - | - | - | 2 | - | - | - | 1400 | |
| Half High Standard Unit | 305 x 1219 x 610 | 12 x 48 x 24 | 0.37 | 8 | 700 | - | - | - | 2 | - | - | - | 1400 | |
| Half High Top Unit | 305 x 1219 x 610 | 12 x 48 x 24 | 0.37 | 8 | 680 | - | - | - | 2 | - | - | - | 1360 | |
| Corner/End Unit | 610 x 610 | 24 x 24 | 0.434 | 4.66 | 180 | - | - | - | 4 | - | - | - | 720 | |
| Half High Corner/End Unit | 305 x 610 | 12 x 24 | 0.217 | 2.33 | 100 | - | - | - | 8 | - | - | - | 800 | |
| Step/Cap Unit | 152.5 x 1219.2 x 609.6 | 6 x 48 x 24 | 0.186 | 2 | 600 | - | - | - | 8 | - | - | - | 4800 | |

| COLOURS | ITEM NO. Base Unit | ITEM NO. Standard Unit | ITEM NO. Top unit | ITEM NO. Half High Base Unit | ITEM NO. HALF HIGH STANDARD UNIT | ITEM NO. Half high Top unit | ITEM NO. RIGHT Corner/End Unit | ITEM NO. LEFT CORNER/END UNIT | ITEM NO. RIGHT HALF HIGH CORNER/ END UNIT | ITEM NO. LEFT HALF HIGH CORNER/ END UNIT | ITEM NO. STEP/CAP UNIT |
|---------------------------------|-----------------------|------------------------------|----------------------|------------------------------------|---|-----------------------------------|---|--|---|--|------------------------------|
| Ledgestone Face Natural Grey | 121756 | 121755 | 121757 | 121759 | 121758 | 121760 | 122 | 526 | 122 | 528 | 115202 |
| Boulder Face Natural Grey | 115227 | 115226 | 115228 | 115324 | 115323 | 115325 | 122522 | 122523 | 122524 | 122525 | 115202 |











2' Extender

4' Extender

Standard Unit

Right Hand Corner Unit

Left Hand Corner Unit





Ledgestone Face

Boulder Face

Notes: Weights may vary depending on face type. All 24 x 48 and 12 x 48 blocks can be custom ordered with drain hole as required. The 24 x 48 and 12 x 48 Top Block Units can also be custom ordered as base units (no lugs). Please ask your local sales rep regarding MagnumStone orders.

Quarry Stone

| | UNIT | | | | | | PALLET ROW PALLET | | | | | | | |
|-----------------|-----------------|------------|------|-------|--------|--------|-------------------|-------|--------|--------|------|-------|--------|-------|
| DESCRIPTION | SIZE (H.) | X W X D) | FACE | AREA | WEIGHT | NO. OF | FACE | AREA | NO. 0F | NO. OF | FACE | AREA | WEIGHT | PRICE |
| | MM | IN | M2 | SQ FT | LB | UNITS | M2 | SQ FT | UNITS | ROWS | M2 | SQ FT | LB | |
| Standard | 102 x 305 x 203 | 4 x 12 x 8 | 0.03 | 0.33 | 31 | 24 | 0.74 | 7.92 | 96 | 4 | 2.94 | 31.68 | 2976 | |
| Smooth Standard | 102 x 305 x 203 | 4 x 12 x 8 | 0.03 | 0.33 | 31 | 24 | 0.74 | 7.92 | 72 | 3 | 2.16 | 23.76 | 2232 | |

| COLOURS | ITEM NO. STANDARD | SMOOTH STANDARD |
|-------------|----------------------|--------------------|
| Charcoal | 103789 | 103790 |
| Sierra Grey | 103791 | - |







Standard

Smooth Standard

Specs:

Quarry Stone - 6 horizontal layers per pallet

Smooth Quarry Stone - 3 horizontal layers per pallet

Notes: It is recommended to go a maximum wall height of 2' high. A \$35.00 returnable pallet fee will be charged to any bundle of Quarry Stone.

RomanStack*

| | | UNIT | | | | P. | PALLET ROW PALLET | | | | | | | |
|-----------------|---------------------|--------------|-----------|-------|--------|--------|-------------------|-----------|-------|--------|-----------|-------|--------|-------|
| DESCRIPTION | SIZE (H) | (WXD) | FACE AREA | | WEIGHT | NO. OF | FACE | FACE AREA | | NO. OF | FACE AREA | | WEIGHT | PRICE |
| | MM | IN | M2 | SQ FT | LB | UNITS | M2 | SQ FT | UNITS | ROWS | M2 | SQ FT | LB | |
| Standard | 102 x 203/152 x 203 | 4 x 8/6 x 8 | 0.02 | 0.22 | 18 | 24 | 0.5 | 5.35 | 120 | 5 | 2.48 | 26.75 | 2160 | |
| Coping | 102 x 203/152 x 203 | 4 x 8/6 x 8 | 0.02 | 0.22 | 18 | 24 | 0.5 | 5.35 | 120 | 5 | 2.48 | 26.75 | 2160 | |
| Advanced Corner | 102 x 280/203 x 203 | 4 x 11/8 x 8 | 0.02 | 0.22 | 27 | 12 | _ | - | 48 | 4 | 0.99 | 10.7 | 1296 | |

| COLOURS | ITEM NO. Standard | ITEM NO. Coping | ITEM NO. CORNER |
|-------------|----------------------|--------------------|-----------------|
| Charcoal | 103901 | 103902 | 104262 |
| Desert Buff | 103924 | 103925 | 104266 |
| Sierra Grey | 103919 | 103920 | 104264 |





Specs:

RomanStack Advanced Corner - 3 horizontal layers per pallet RomanStack Standard and Coping- 6 horizontal layers per pallet

Notes: To calculate pieces required, multiply the wall length, in feet, by 1.72. This will give you the number of pieces required per layer. Then multiply this by the number of layers to determine total quantity required. Please note that 1.72 is the multiplier used for both the standard and coping units. It's recommended to go a maximum of 2' height. Minimum inside diameter of 42" (23 pieces). A \$35.00 returnable pallet fee will be charged to any bundle of RomanStack.

2-2023 Download the App Today.

Rosetta^{*} Belvedere

| | | UNIT | | | | | PAL | LET | | | | |
|---------------|---------------------|---------------|------|------------------|----|-------------------|--------|--------|------|-------|--------|-------|
| DESCRIPTION | SIZE (H) | (WXD) | FACE | FACE AREA WEIGHT | | NO. OF | NO. OF | NO. OF | FACE | AREA | WEIGHT | PRICE |
| | MM | IN | M2 | SQ FT | LB | HORIZONTAL LAYERS | UNITS | ROWS | M2 | SQ FT | LB | |
| | 152 x 457/406 x 229 | 6 x 18/16 x 9 | 0.07 | 0.75 | - | 3 | 12 | - | | | | |
| | 152 x 305/254 x 229 | 6 x 12/10 x 9 | 0.05 | 0.50 | - | 3 | 12 | - | | | | |
| Wall Pallet | 152 x 152/102 x 229 | 6 x 6/4 x 9 | 0.02 | 0.25 | - | 3 | 12 | - | 2.51 | 27 | 2475 | |
| Wall Pallet | 76 x 457/406 x 229 | 3 x 18/16 x 9 | 0.03 | 0.375 | - | 3 | 12 | - | 2.51 | 21 | | |
| | 76 x 305/254 x 229 | 3 x 12/10 x 9 | 0.02 | 0.25 | - | 3 | 12 | - | | | | |
| | 76 x 152/102 x 229 | 3 x 6/4 x 9 | 0.01 | 0.125 | - | 3 | 12 | - | | | | |
| Corner Pallet | 76 x 381/356 x 229 | 6 x 15/14 x 9 | 0.06 | 1 | - | 2 | 16 | - | 2.23 | 24 | 1520 | |
| Corner Pallet | 76 x 381/356 x 229 | 3 x 15/14 x 9 | 0.03 | 0.5 | - | 2 | 16 | - | 2.23 | 24 | 1520 | |

| | | UNIT | | PALLET | | | | | | | |
|---------------|--------------------|----------------------|----|----------------|------|-------------------|--------|--------------|-----|--------|-------|
| DESCRIPTION | SIZE (H X W X D) | | | FACE AREA WEIG | | NO. OF | NO. OF | 0. OF LENGTH | | WEIGHT | PRICE |
| | MM | IN | M2 | SQ FT | LB | HORIZONTAL LAYERS | UNITS | M | FT | LB | |
| | 57 x 457/406 x 260 | 2.25 x 18/16 x 10.25 | - | - | - | 3 | 6 | | | | |
| Coning Pallot | 57 x 457/432 x 260 | 2.25 x 18/17 x 10.25 | - | - | - | 3 | 6 | 10.06 | 22 | 775 | |
| Coping Pallet | 57 x 305/254 x 260 | 2.25 x 12/10 x 10.25 | - | - | 3 12 | | 10.06 | 33 | 113 | | |
| | 57 x 152/102 x 260 | 2.25 x 6/4 x 10.25 | - | - | - | 3 | 12 | | | | |

| COLOURS | ITEM NO. Wall | ITEM NO. Corner | ITEM NO. Coping |
|-------------------|------------------|--------------------|--------------------|
| Fond du Lac | 204038 | 204045 | 204049 |
| Copper Canyon | 204040 | 204047 | 204051 |
| Pacific Grey | 204041 | 204048 | 204052 |
| Northern Charcoal | 238106 | 238107 | 238108 |



Notes: Rosetta Belvedere Walls are replicated from real stone moulds. Barkman uses enhanced manufacturing techniques to mitigate any height variation, however, some shimming may be required in installing this product. A pair consists of a layer of 3" wall units and a layer of 6" wall units combined. The Belvedere wall pallet has 3 Pairs which is 3 horizontal layers. The Unit of Measure for Belvedere Wall Coping and Corner pallets is Layer Pair. A Layer Pair consists of a layer of 3" wall units and a layer of 6" wall units combined. The Unit of Measure for Belvedere Coping pallets is Layer, as the coping units are all a consistent height.

Rosetta^{*} Dimensional Wall

| | | UNIT | PALLET | | | | | | | | |
|-------------|---------------------|--------------|--------|------------------|----|-------------------|--------|-----------|-------|--------|-------|
| DESCRIPTION | SIZE (H X W X D) | | | FACE AREA WEIGHT | | NO. OF | NO. OF | FACE AREA | | WEIGHT | PRICE |
| | MM | IN | M2 | SQ FT | LB | HORIZONTAL LAYERS | UNITS | M2 | SQ FT | LB | |
| Straight | 102 x 305 x 203 | 4 x 12 x 8 | 0.03 | 0.333 | 28 | 5 | 75 | 2.32 | 25 | 2100 | |
| Wedge | 102 x 305/229 x 203 | 4 x 12/9 x 8 | 0.03 | 0.333 | 24 | 5 | 75 | 2.32 | 25 | 1800 | |

| | | UNIT | PALLET | | | | | | | | |
|-------------|------------------|-------------------|--------|--------------|----|-------------------|--------|--------|----|--------|-------|
| DESCRIPTION | SIZE (H X W X D) | | FACE | FACE AREA WI | | NO. OF | NO. OF | LENGTH | | WEIGHT | PRICE |
| | MM | IN | M2 | SQ FT | LB | HORIZONTAL LAYERS | UNITS | M | FT | LB | |
| | 64 x 610 x 318 | 2.50 x 24 x 12.50 | - | - | - | 3 | 9 | | | | |
| Coping | 64 x 457 x 318 | 2.50 x 18 x 12.50 | - | - | - | 3 | 6 | 9.6 | 31 | 975 | |
| | 64 x 483 x 318 | 2.50 x 19 x 12.50 | - | - | - | 3 | 3 | | | | |

| COLOURS | ITEM NO. Wall | ITEM NO. Wedge | ITEM NO. Coping |
|-------------------|------------------|-------------------|--------------------|
| Fond du Lac | 204076 | 204079 | 204082 |
| Copper Canyon | 204075 | 204078 | 204081 |
| Pacific Grey | 204077 | 204080 | 204083 |
| Northern Charcoal | 238109 | 238110 | 238111 |



Notes: Recommended maximum wall height is 2'. Available to order in full pallets only. A \$35.00 returnable pallet fee will be charged in any bundle of Dimensional Wall. The Unit of Measure for Dimensional Coping is Layer. The Unit of Measure for Dimensional Wall Straight and Wedge is Each.

Rosetta^{*} Kodah

| | | UNIT | | | PALLET | | | | | | | |
|---------------|------------------|---------------|------|-----------------|--------|-------------------|--------|--------|-----------|-------|--------|-------|
| DESCRIPTION | SIZE (H.) | X W X D) | FACE | ACE AREA WEIGHT | | NO. OF | NO. OF | NO. OF | FACE AREA | | WEIGHT | PRICE |
| | MM | IN | M2 | SQ FT | LB | HORIZONTAL LAYERS | UNITS | ROWS | M2 | SQ FT | LB | |
| Wall Pallet | 152 x 305 x 267 | 6 x 12 x 10.5 | 0.05 | 0.5 | 57 | 3 | 3 | | | | | |
| | 152 x 533 x 267 | 6 x 21 x 10.5 | 0.08 | 0.875 | 100 | 3 | 6 | 2 | 1.95 | 21 | 2400 | |
| wali Fallet | 152 x 762 x 267 | 6 x 30 x 10.5 | 0.12 | 1.25 | 142 | 3 | 3 | 3 | 1.55 | 21 | 2400 | |
| | 152 x 1067 x 267 | 6 x 42 x 10.5 | 1.6 | 1.75 | 200 | 3 | 6 | | | | | |
| | | | | | | | | | | | | |
| Corner Pallet | 152 x 533 x 267 | 6 x 21 x 10.5 | 0.12 | 1.34 | 100 | 2 | 16 | 2 | 1.95 | 21 | 1600 | |

| COLOURS | ITEM NO. WALL | ITEM NO. CORNER |
|-------------------|------------------|--------------------|
| Copper Canyon | 241441 | 241437 |
| Fond du Lac | 241442 | 241438 |
| Pacific Grey | 241444 | 241440 |
| Northern Charcoal | 241443 | 241439 |



Notes: Available to order in full pallets only. A \$35.00 returnable pallet fee will be charged to any bundle of Rosetta Kodah. Kodah pieces are tapered. Minimum 8.5' radius. The Unit of Measure for Dimensional Coping is Layer. The Unit of Measure for Kodah Wall Standard is Layer while the Kodah Wall Corner is Each.

2-2023 Download the App Today. 41

Rosetta^{*} Outcropping

| | | UNIT | | | | | | PALLET | | | |
|------------------------------------|---|---|------|-------|--------|--------|----------------------------|--------|-------|--------|-------|
| DESCRIPTION | SIZE (H X W | • | FACE | AREA | WEIGHT | NO. OF | NO. 0F | FACE | AREA | WEIGHT | PRICE |
| | MM | IN | M2 | SQ FT | LB | UNITS | ROWS | M2 | SQ FT | LB | |
| Pallet A | 305 x 1067 x 610/508 305 x 1219 x 610/508 305 x 1524 x 610/508 305 x 1676 x 610/508 | 12 x 42 x 24/20 12 x 48 x 24/20 12 x 60 x 24/20 12 x 66 x 24/20 | - | - | - | 4 | - | 1.67 | 18 | 3865 | |
| Pallet B | 152 x 610 x 610/508 152 x 914 x 610/508 152 x 1219 x 610/508 305 x 914 x 610/508 305 x 1372 x 610/508 305 x 1829 x 610/508 | 6 x 24 x 24/20 6 x 36 x 24/20 6 x 48 x 24/20 12 x 36 x 24/20 12 x 54 x 24/20 12 x 72 x 24/20 | - | - | - | 6 | - | 1.67 | 18 | 3951 | |
| Pallet C | 152 x 610 x 610/508 152 x 914 x 610/508 610 x 1219 x 610/508 457 x 1524 x 610/508 | 6 x 24 x 24/20 6 x 36 x 24/20 24 x 48 x 24/20 18 x 60 x 24/20 | - | - | - | 4 | | 1.67 | 18 | 3889 | |
| Pallet D Freestanding* | 305 x 1524 x 762 305 x 1219 x 762 152 x 1219 x 762 | 12 x 60 x 30 12 x 48 x 30 6 x 48 x 30 | - | - | - | 3 | - | 1.02 | 11 | 3150 | |
| Pallet E Freestanding* | 305 x 1829 x 762 305 x 914 x 762 152 x 914 x 762 | 12 x 72 x 30 12 x 36 x 30 6 x 36 x 30 | - | - | - | 3 | - | .98 | 10.5 | 3500 | |
| Corner | 305 x 1219 x 737 | 12 x 48 x 30 | .37 | 6.5 | 1204 | 3 | - | 1.11 | 12 | 3612 | |
| Lifting Device (104063) | - | - | - | - | - | 1 | - | - | - | 53 | |
| Paraweb Rosetta Strapping (104064) | - | - | - | - | - | 1 | 328 lin. ft per roll | - | - | 28 | |

| COLOURS | ITEM NO. Pallet a | ITEM NO. Pallet B | ITEM NO. Pallet C | ITEM NO. Pallet D - F/S | ITEM NO. Pallet D - W/ Core | ITEM NO. Pallet e - F/S | ITEM NO. Pallet e - W/ Core | ITEM NO. Corner |
|-------------------|----------------------|----------------------|----------------------|----------------------------|-----------------------------------|----------------------------|-----------------------------------|--------------------|
| Copper Canyon | 141445 | 141449 | 141453 | 141457 | 141461 | 141465 | 141469 | 104004 |
| Fond du Lac | 141446 | 141450 | 141454 | 141458 | 141462 | 141466 | 141470 | 104005 |
| Pacific Grey | 141448 | 141452 | 141456 | 141460 | 141464 | 141468 | 141472 | 104006 |
| Northern Charcoal | 141447 | 141451 | 141455 | 141459 | 141463 | 141467 | 141471 | 138117 |



Notes: Product is machine installed. It is recommended that multiple bundle orders be ordered in quantities of 2A, 2B, and 1C. Pallet D and E can be ordered separately. *Can be ordered solid or with hollow core. Available to order in full pallets only. A \$35.00 returnable pallet fee will be charged to any bundle of Outcropping. Paraweb strapping sold in full rolls only, at 328 Inft per roll.

StackStone*

| | | UNIT | | | | | ALLET RO | W | PALLET | | | | | |
|-----------------|---------------------|--------------|------|-------------|----|--------|-----------|-------|--------|--------|------|-------|--------|-------|
| DESCRIPTION | SIZE (H X W X D) | | FACE | FACE AREA V | | NO. OF | FACE AREA | | NO. OF | NO. OF | FACE | AREA | WEIGHT | PRICE |
| | MM | IN | M2 | SQ FT | LB | UNITS | M2 | SQ FT | UNITS | ROWS | M2 | SQ FT | LB | |
| Standard | 102 x 203/152 x 203 | 4 x 8/6 x 8 | 0.02 | 0.22 | 18 | 24 | 0.5 | 5.35 | 120 | 5 | 2.48 | 26.75 | 2160 | |
| Coping | 102 x 203/152 x 203 | 4 x 8/6 x 8 | 0.02 | 0.22 | 18 | 24 | 0.5 | 5.35 | 120 | 5 | 2.48 | 26.75 | 2160 | |
| Advanced Corner | 102 x 280/203 x 203 | 4 x 11/8 x 8 | 0.02 | 0.22 | 27 | 12 | - | - | 48 | 4 | 0.99 | 10.7 | 1296 | |

| COLOURS | ITEM NO. Standard | ITEM NO. Coping | ITEM NO. CORNER |
|-------------|----------------------|--------------------|-----------------|
| Charcoal | 103957 | 103960 | 104261 |
| Desert Buff | 103969 | 103972 | 104265 |
| Sierra Grey | 103963 | 103964 | 104263 |





Specs:

StackStone Advanced Corner - 3 horizontal layers per pallet StackStone Standard and Coping- 6 horizontal layers per pallet

Notes: To calculate pieces required, multiply the wall length, in feet, by 1.72. This will give you the number of pieces required per layer. Then multiply this by the number of layers to determine total quantity required. Please note that 1.72 is the multiplier used for both the standard and coping units. It's recommended to go a maximum of 2' height. Minimum inside diameter of 42" (23 pieces). A \$35.00 returnable pallet fee will be charged to any bundle of StackStone.

Retaining Wall Material Requirements

| 1) BASE MATER | RIAL | | | | | | | |
|---------------|------|-------------|---|------------|---|----|---|-------------------|
| WALL LENGTH | | BASE HEIGHT | | BASE WIDTH | | | | MATERIAL REQUIRED |
| m | X | m | X | m | ÷ | 1 | = | m ³ |
| ft | Х | ft | X | ft | ÷ | 27 | = | cu yd |
| | | | | | | | | |

| 2) DRAINAGE M | IATERIAL | | | | | | | |
|---------------|----------|-------------|---|------|---|----|---|-------------------|
| WALL LENGTH | | BASE HEIGHT | | | | | | MATERIAL REQUIRED |
| m | X | m | Х | 1.33 | ÷ | 1 | = | m³ |
| ft | X | ft | Χ | 1.33 | ÷ | 27 | = | cu yd |
| | | | | | | | | |

2-2023 Download the App Today. 43

Bridgewood Steps

| | | UNIT | | PALLET | | | |
|----------------------|------------------|----------------------|--------|--------|--------|-------|--|
| DESCRIPTION | SIZE (L | XWXH) | WEIGHT | NO. OF | WEIGHT | PRICE | |
| | MM | IN | LB | UNITS | LB | | |
| Bridgewood 48" Steps | 1200 x 400 x 140 | 47.24 x 17.75 x 5.51 | 385 | 8 | 3080 | | |

COLOURSITEM NO.Cedar Brown116941Weathered Grey116940

Notes: Colours for Bridgewood Steps are not exact replications of Bridgewood Slab's Weathered Grey and Cedar Brown. Unit of measure for Bridgewood Steps is Each



Rosetta^{*} Dimensional Steps

| | | | UNIT | | PAL | | |
|-------------|------|------------------|-------------|------|--------|--------|-------|
| DESCRIPTION | | SIZE (L X W X H) | | | NO. OF | WEIGHT | PRICE |
| | | MM | IN | | UNITS | LB | |
| 3' | 914) | x 457 x 178 | 36 x 18 x 7 | 378 | 6 | 2268 | |
| 4' | 1219 | x 457 x 178 | 48 x 18 x 7 | 504 | 6 | 3024 | |
| 6' | 1829 | x 762 x 178 | 72 x 30 x 7 | 1260 | 2 | 2520 | |

| COLOURS | ITEM NO. 3' | ITEM NO. 4' | ITEM NO. 6' | |
|-------------------|-------------|-------------|-------------|--|
| Fond du Lac | 104032 | 104031 | 104033 | |
| Copper Canyon | 104029 | 104028 | 104030 | |
| Pacific Grey | 104035 | 104034 | 104036 | |
| Northern Charcoal | 138119 | 138120 | 138121 | |
| | | | | |



Notes: A \$35.00 returnable pallet fee will be charged to any pallet of Dimensional Steps. Unit of measure for Dimensional Steps is Each.

Rosetta^{*} Irregular Steps

| | | | PAL | | | |
|-------------|------------------|-------------|--------|--------|--------|-------|
| DESCRIPTION | SIZE (L. | X W X H) | WEIGHT | NO. OF | WEIGHT | PRICE |
| | MM | IN | LB | UNITS | LB | |
| A | 1372 x 559 x 178 | 54 x 22 x 7 | 458 | 1 | | |
| В | 1524 x 610 x 178 | 60 x 24 x 7 | 600 | 1 | | |
| C | 1067 x 432 x 178 | 42 x 17 x 7 | 349 | 1 | 2962 | |
| D | 1219 x 711 x 178 | 48 x 28 x 7 | 567 | 1 | 2902 | |
| E | 1067 x 660 x 178 | 42 x 26 x 7 | 476 | 1 | | |
| F | 1219 x 610 x 178 | 48 x 24 x 7 | 512 | 1 | | |

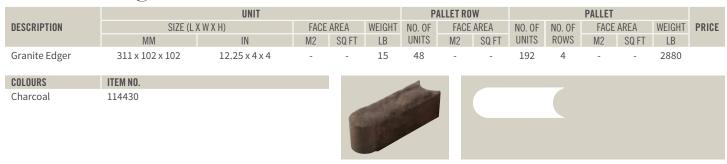
| COLOURS | ITEM NO. | |
|-------------------|----------|--|
| Copper Canyon | 241433 | |
| Fond du Lac | 241434 | |
| Pacific Grey | 241436 | |
| Northern Charcoal | 241435 | |



Notes: A, B, C, D, E and F sold together in full pallets only. A \$35.00 returnable pallet fee will be charged to any pallet of Irregular Steps.



Granite Edger



Notes: A \$35.00 returnable pallet fee will be charged to any bundle of Granite Edger. Unit of measure is Each.

I-Con Edger

| | | UNIT | | | | P/ | ALLET R | OW | | | PALLET | | | |
|--------------------|----------------|--------------------|------|-------|--------|--------|---------|--------|--------|--------|--------|-------|--------|-------|
| DESCRIPTION | SIZE (L.) | X W X H) | FACE | AREA | WEIGHT | NO. OF | FAC | E AREA | NO. OF | NO. OF | FACE | AREA | WEIGHT | PRICE |
| | MM | IN | M2 | SQ FT | LB | UNITS | M2 | SQ FT | UNITS | ROWS | M2 | SQ FT | LB | |
| I-con Edger | 314 x 92 x 102 | 12.375 x 3.625 x 4 | - | - | 15 | 48 | - | - | 192 | 4 | - | - | 2880 | |
| | | | | | | | | | | | | | | |
| COLOURS | ITEM NO. | | | | | - | | | | | | | | |
| Charcoal | 105171 | | | | 100 | 1 | | | | | | | | |
| Desert Buff | 105175 | | | | 20 | | | | | | | | | |
| Sierra Grey | 105174 | | | | | | | | | | | | | |
| Graphite (BC only) | 143727 | | | | | | | | | | | | | |
| Natural (BC only) | 105169 | | | | | | | | | | | | | |

Notes: A \$35.00 returnable pallet fee will be charged to any bundle of I-Con Edger. Unit of measure is Each.

Adhesive

| ITEM NO. | DESCRIPTION | SIZE COVERAGE (1/4" BEAD) | | WEIGHT | PRICE |
|----------|---|------------------------------|-----|--------|-------|
| | | ML | FT | LB | |
| 123773 | Alliance Gator Block Bond XP Adhesive 10 oz | 295 | 30 | - | |
| 123774 | Alliance Gator Block Bond XP Adhesive 28 oz | 828 | 85 | - | |
| 132982 | Stronghold Spray Gun Applicator | - | - | - | |
| 133198 | Stronghold Spray Adhesive 24 oz | 667 | 510 | - | |
| 133531 | Stronghold Gun Cleaner 16 oz | 473 | - | - | |



Edge Restraint

| | | | UNIT | BUN | IDLE | PALLET | | |
|----------|-------------------------------------|----------------|-------------------|--------|--------|--------|-------|--|
| ITEM NO. | DESCRIPTION | SIZE (L.) | WEIGHT | NO. OF | WEIGHT | NO. OF | PRICE | |
| | | MM | IN | LB | UNITS | LB | UNITS | |
| 112541 | Snapedge | 2438 x 73 x 44 | 96 x 2.875 x 1.75 | 2 | 24 | - | 672 | |
| 103165 | Spikes (Sold in full boxes only) | 254 (length) | 10 (length) | 0.26 | 150 | 39 | - | |



Notes: Snapedge can be sold by the piece. The 10" landscape spikes we sell are smooth.

Download the App Today. barkman

Installation Tools

| | | UNIT | | |
|----------|--|--------------------------------|--------------|-------|
| ITEM NO. | DESCRIPTION | DIMENSIONS | WEIGHT LB | PRICE |
| 103164 | Paver Saver Uni Mat | L x W: 762 x 559 mm/30 x 22 in | 22 | |
| 141479 | VPR 450 Paver Roller | Base Plate width 16.5" | 238 | |
| 139965 | VPR 700 Paver Roller | Base Plate width 26" | 385 | |
| 139936 | Quick-E Block Clamp BL 180 | Adjusts from 7" to 18" | 10 | |
| 139943 | Quick-E Block Clamp BL 450 | Adjusts from 33" to 51" | 43 | |
| 127440 | Quick-E Block Clamp BL 850 | Adjusts from 0" to 16 1/2" | 53 | |
| 139926 | Quick-E Screeder Package | 3', 4 1/2', and 6' | 18 | |
| 139948 | Quick-E Sand Plow (Handle not included) | - | 8 | |
| 139927 | Quick-E-Slab Small | Adjusts from 10" to 24" | 11 | |
| 139933 | Elite Suction T-Handle plus Venturi Tool | 6"x6" & 10"x10" pads | 10 | |
| 139958 | Halder Supercraft Dead Blow Mallet | 70mm | 4.9 | |
| 139957 | Halder Simplex Wall Mallet-Medium | 60mm | 3.3 | |



Notes: Price fluctuates with US currency valuation, please contact Barkman for a quote. Many more options available, please call your local barkman representative for more details.

Landscaping Materials

| | | | UNIT | | | | | |
|----------|--|--------------|--------------|-----|--|--|--|--|
| ITEM NO. | DESCRIPTION | SIZE (| SIZE (L X W) | | | | | |
| | | MM | IN | LB | | | | |
| 103147 | Geo-Textile 6oz Non Woven | 91400 x 4572 | 3600 x 180 | 220 | | | | |
| 133567 | Geo Grid 5XT | 45720 x 3658 | 1800 x 144 | 118 | | | | |
| 133673 | Geo Grid 10XT | 60960 x 3658 | 2400 x 144 | 277 | | | | |
| 123777 | Alliance Gator Base (10 units per package) | 902 x 597 | 35.5 x 23.5 | 15 | | | | |



Notes: Geo Textile 6oz Non Woven is sold by square footage. Geo Grid products are sold in full rolls only.

Polymeric Sand

| | | UNIT | PAL | LET . | |
|----------|---|--------|--------|--------|-------|
| ITEM NO. | DESCRIPTION | WEIGHT | NO. OF | WEIGHT | PRICE |
| | | LB | UNITS | LB | |
| 134875 | Alliance Polybind Complete G2 Nevada Tan | 50 | 56 | 2800 | |
| 134876 | Alliance Polybind Complete G2 Oxford Grey | 50 | 56 | 2800 | |
| 134879 | Alliance Polybind Complete G2 Jet Black | 50 | 56 | 2800 | |
| 134878 | Alliance Polybind Complete G2 Ivory White | 50 | 56 | 2800 | |



Notes: These numbers on coverage are only approximate due to variability in laying application. No minimum order requirements, can be ordered by bag or by pallet as needed. BC customers must order in full pallets. For coverage calculation, refer to Alliance calculator (www.alliancegator.com/nitro-sand-polymeric-sand-simplified-calculator).

| ✓ Yes ➤ No Optional Some sizes in this family meet requirements, call your local Barkman representative for more information. | LAYING PATTERNS | PEDESTRIANTRAFFIC | VEHICULAR TRAFFIC | EDGE RESTRAINTS | BEDDING SAND (25 MM/1 IN) | SPACERS REQUIRED | JOINT SAND ALLIANCE POLYBIND COMPLETE G2 SAND | COMPACT AFTER INSTALL COMPACT WITH SAVER MAT COMPACT WITH ROLLER COMPACTOR |
|--|-----------------|-------------------|-------------------|-----------------|---------------------------|------------------|---|--|
| SLABS | | | | | | | | |
| Arborwood | 3 | ~ | × | 0 | ✓ | ✓ | ✓ 0 | × ✓ |
| Bridgewood | 1 | ✓ | × | 0 | ✓ | ✓ | 0 0 | × ✓ |
| Brookside | 4 | | × | 0 | ✓ | ✓ | 0 0 | × ✓ |
| Diamond Face | - | ✓ | × | 0 | ✓ | ✓ | ×× | × ✓ |
| Footing Pads | - | ~ | × | 0 | ✓ | × | ×× | × ✓ |
| Lexington | 4 | ~ | × | 0 | ✓ | ✓ | 0 0 | × ✓ |
| Rosetta® Dimensional Flagstone | 2 | ✓ | × | 0 | ✓ | 0 | ✓ 0 | × ✓ |
| Rosetta® Grand Flagstone | 1 | ✓ | × | 0 | ✓ | 0 | ✓ 0 | × ✓ |
| Stepping Stone – Broadway 300 x 300 x 65mm | - | ✓ | X | 0 | ✓ | × | ×× | × ✓ |
| Terrace NEW BC-EXCLUSIVE | 2 | ✓ | × | × | × | × | ×× | ×× |
| PAVERS (60 MM/2.36 IN) | | | | | | | | |
| Broadway 65mm | 9 | ✓ | × | ✓ | ✓ | × | ✓ 0 | ✓ ✓ |
| Fjord | 6 | ✓ | × | ✓ | ✓ | × | ✓ 0 | ✓ ✓ |
| Flagstone | 1 | / | × | / | ✓ | ✓ | × < | 111 |
| Hexagon 65mm NEW | 1 | ✓ | ✓ | ✓ | ✓ | × | ✓ 0 | ✓ ✓ |
| Holland | 6 | ~ | ✓ | / | ✓ | × | ✓ 0 | V 0 V |
| Roman | 3 | ✓ | ✓ | / | ✓ | ✓ | ✓ 0 | ✓ × ✓ |
| Roman Circle | 1 | ✓ | ✓ | / | ✓ | ✓ | ✓ 0 | < < |
| Verano | 2 | ~ | ✓ | ✓ | ✓ | × | ✓ 0 | ~ 0 ~ |
| PAVERS (80 MM/3.15 IN) | | | | | | | | |
| Boardwalk (Special Order) | 1 | ~ | ✓ | ✓ | ✓ | × | ✓ 0 | /// |
| Cobble | 1 | / | ✓ | ✓ | ✓ | × | ✓ 0 | /// |
| Holland 80mm | 5 | ~ | ~ | ✓ | ✓ | × | ✓ 0 | ~0~ |
| Mesa Flagstone | 1 | | / | | ✓ | × | X ✓ | /// |
| Navarro | 1 | ~ | / | ~ | ✓ | × | ✓ 0 | /// |
| PAVERS (100 MM/3.94 IN) | | | | | | | | |
| Broadway 100mm & Broadway Planks | 12 | ~ | ~ | ✓ | ✓ | × | 1 1 | √~~ |
| Broadway Contour 100mm NEW | 12 | / | ~ | / | ✓ | × | / / | /~~ |

Note: Alliance Polybind Complete G2 sand recommended for commercial/high traffic areas. Indications on Terrace refer to rooftop applications.

2-2023 Download the App Today. barkman

| | NATURAL | CHARCOAL | ANTIQUE BROWN | SIERRA GREY | DESERT BUFF | GLACIER | BEDROCK | STERLING | CEDAR BROWN | WEATHERED GREY | FOND DU LAC | COPPER CANYON | NORTHERN CHARCOAL | PACIFIC GREY | HAZEL | FLINT | SANDSTONE | KODIAK BROWN | TIMBER WOLF GREY | QUARTZ | ASH | AMBER | GRAPHITE (BC only) |
|--|---------|--------------|---------------|--------------|-------------|---------|---------|----------|-------------|----------------|-------------|---------------|-------------------|--------------|-------|-------|-----------|--------------|------------------|--------|-----|-------|--------------------|
| PAVERS | | | | | | | | | | | | | | | | | | | | | | | |
| Boardwalk | | | | | | | | | 5 | Spec | ial O | rdei | r Col | ours | ; | | | | | | | | |
| Broadway 65mm | • | • | | lacktriangle | | | | • | | | | | | | | | • | | | • | • | • (| |
| Broadway 100mm | • | • | | | | | | • | | | | | | | | | | | | • | • | • | |
| Broadway Contour 100mm | | | | | | | | | | Spec | cial C | Orde | r Col | lours | 5 | | | | | | | | |
| Bullnose | | lacktriangle | | | | | | | | | | | | | | | | | | | | | |
| Cobble | | • | | | | | | | | | | | | | | | | | | | | | |
| Colonial Eco | | | | | | | | | | Spec | cial C | rde | r Col | lours | 5 | | | | | | | | |
| Fjord | | | | | | | • | | | | | | | | | | | | | | | | |
| Flagstone | | | • | • | | | | | | | | | | | | | | | | | | | |
| Granite Edger | | • | | | | | | | | | | | | | | | | | | | | | |
| Hexagon 65mm | • | • | | | | | | | | | | | | | | | | | | | • | | |
| Holland | • | | | | | | | | | | | | | | | | | | | | | | |
| Holland 80mm | | • | | | | | | | | | | | | | | | | | | | | | |
| Holland Eco | | | | | | | | | | Spec | cial C | Orde | r Col | lour | S | | | | | | | | |
| I-con Edger | | • | | | • | | | | | | | | | | | | | | | | | | |
| Mesa Flagstone | | | | | | | | | | | | | | | | | | | | | | | |
| Navarro | | | | | • | | | | | | | | | | | | | | | | | | • |
| Roman | | | | | | | | | | | | | | | | | | | | | | | |
| Roman Bullnose Roman Circle | | | | | | | | | | | | | | | | | | | | | | | |
| Turfstone Eco | | | | | | | | | | | | | | | | | | | | | | , | |
| Verano | | | | | | | | | | | | | | | | | | | | | | | |
| verano | | | | | | | | | | | | | | | | | | | | | | | |
| SLABS | | | | | | | | | | | | | | | | | | | | | | | |
| Arborwood | | | | | | | | | | | | | | | | | | | | | | | |
| Bridgewood | | | | | | | | | • | | | | | | | | | | | | | | |
| Brookside | | • | | • | | | | | | _ | | | | | • | | | | | | | | |
| Diamond Face | • | | | | | | | | | | | | | | | | | | | | | | |
| Lexington | | | | | | | | • | | | | | | | | • | • | | | | | | |
| Rosetta® Dimensional Flagstone | | | | | | | | | | | | • | | • | | | | | | | | | |
| Rosetta® Grand Flagstone | | | | | | | | | | | • | • | • | • | | | | | | | | | |
| Stepping Stone - Broadway 300 x 300 x 65mm | • | • | | | | | | • | | | | | | | | | • | | | | • | • (| |
| Terrace (BC only) | • | • | | | | | | | | | | | | | | | | | | | | | |

Note: Sierra Grey for Broadway 65mm and Stepping Stone is BC only.

| | NATIRAL | CHARCOAL | SIERRAGREY | DESERT BUFF | GREY | FOND DU LAC | COPPER CANYON | NORTHERN CHARCOAL | PACIFIC GREY | FLINT | ASH | CEDAR BROWN | WEATHERED GRET GRAPHITE (BC only) |
|---------------------------------|---------|----------|------------|-------------|------|-------------|---------------|-------------------|--------------|-------|-----|-------------|--------------------------------------|
| WALLS | | | | | | | | | | | | | |
| Architextures | | | | | • |) | | | | • | • | | |
| Architextures Atlas | | | | | • |) | | | | | | | |
| Bridgewood Wall | | | | | | | | | | | | • (| |
| Keystone Compac III – Hewnstone | • | • | • | | | | | | | | | | |
| MagnumStone™ | • | | | | | | | | | | | | |
| Quarry Stone | | • | • | | | | | | | | | | |
| RomanStack® | | • | • | • | | | | | | | | | |
| Rosetta® Belvedere | | | | | | • | | | • | | | | |
| Rosetta® Dimensional Wall | | | | | | • | | • | • | | | | |
| Rosetta [®] Kodah | | | | | | • | • | | • | | | | |
| Rosetta®Outcropping | | | | | | • | lacktriangle | lacktriangle | ullet | | | | |
| Smooth Quarry Stone | | • | | | | | | | | | | | |
| Splitface Coping | | • | • | | | | | | | | | | |
| StackStone [®] | | • | | | | | | | | | | | |

It's What's Underneath That Counts



Compacted Native Soil Subgrade

Preparation of the native soil subgrade is critical to the performance of an interlocking concrete pavement. Large rocks, roots, organic material and all other debris should be removed from the native soil subgrade and in turn be replaced with the crushed aggregate material that will be used to construct the compacted aggregate base. From there, the soil subgrade should be compacted to a minimum 98% standard Proctor density, with modified Proctor density being the preferred standard to use for vehicular applications. The overall success of an interlocking concrete pavement begins with a native soil subgrade that has been prepared and compacted as per the standards and guidelines set out by the Interlocking Concrete Pavement Institute.

Compacted Aggregate Base Layer

The functionality, lifespan and success of an interlocking concrete pavement application is directly related to the compacted aggregate base installed beneath it. Each unique project requires that a proper base design and materials be determined based upon several different variables. Contact your local Barkman representative for more information.

Screeded Bedding Layer

Like the compacted aggregate base, the screeded bedding layer plays a vital role in the overall performance of an interlocking concrete pavement application. The Interlocking Concrete Pavement Institute states that precast concrete pavers should be installed on top of an uncompacted 25 mm layer of concrete sand (CSA A23.1). For more information on what your commercial project will require, you can get in touch with your local Barkman representative.

The ICPI technical specifications are also great resources for application information. (www.icpi.org)



Quarry Stone Fireplaces


| | | 1 | | | | | | | | | |
|---|------------------|--------------------|--------------------------|--|----------|---------|-----|-------|----------|---|--|
| | SPEC | IFICATIONS | | | | PALLET | S | | | | |
| KIT | ASSEMBLE | D SIZE (H X W X D) | NO. 0F | | | | | | INCLUDES | PRICE | |
| | MM | IN | SKIDS | 1 | 2 | 3 | 4 | TOTAL | CHARGED | | |
| Quarry Stone Fireplace | 2699 x 1397 x 11 | 56 106.25 x 55 x 4 | 5.5 4 | 3064 | 2998 | 1320 | 683 | 8065 | 3 | Quarry Stone, Charcoal accents, fire brick, arch, mantle, recess panel, roof, fire brick, fireplace caps, raincap, plastic and steel shims, adhesive, gloves, instructions | |
| Raincap | 257 x 476 x 686 | 10.13 x 18.75 x | 27 1 | 10 | | | | 10 | - | Raincap | |
| Quarry Stone Fireplace Wood Storage | 889 x 1061 x 91 | 4 35 x 40 x 36 | 5 1 | 2359 | | | | 2359 | 2 | Quarry Stone, countertop, shims, adhesive, gloves, instructions | |
| Quarry Stone Compact Fireplace | 1981 x 1118 x 10 | 78 x 44 x 40 | 3 | 3036 | 2176 | 594 | | 5806 | 3 | Quarry Stone, fire brick, hearth, cap, mantle, spark arrestor, shims, high heat sealant, adhesive, instructions, gloves | |
| Quarry Stone Compact Fireplace Wood Storage | 965.2 x 813 x 71 | 1 38 x 32 x 28 | 1 | 2047 | 2176 | 594 | | 2047 | 2 | Quarry Stone, countertop, shims, adhesive, gloves, instructions | |
| COLOURS | | TEM NU. | M NO. Mpact Eplace | ITEM NO COMPAC FIREPLA WOOD S | T ICE | RAINCAF | | | | | |
| Sierra Grey/ Charcoal Accent | 134517 | 113461 119 | 9339 | 120519 | | 134752 | | | | | |

Notes: These kits were formerly named Stone Oasis Fireplace and Stone Oasis Compact Fireplace. Colours may vary between various components. For detailed video installation, please visit BarkmanConcrete.com

Architextures Fire Pit

| | SPECIFIC | CATIONS | PA | LLETS | | |
|-----------------------------|--------------------------------|------------------------------|---------|---------|---|-------|
| KIT | ASSEMBLED SI | ZE (H X W X D) | NO. OF | WEIGHT | INCLUDES | PRICE |
| | MM | IN | PALLETS | LB | | |
| Architextures Wall Fire Pit | 400 x 1184 x 1184 (outside) | 15.75 x 47 x 47 (outside) | 1 | 2069.68 | Architextures Wall Corners, Coping, 30" Fire pit liner, 23" Spark Arrestor | |
| | 400 x 614 x 614 (inside) | 15.75 x 24 x 24 (inside) | | | | |
| Fire Pit Liner (141369) | 409.7 x 762 x 762 | 16.13 x 30 x 30 | | | | |
| Spark Arrestor (134499) | 584.2 x 584.2 | 23 x 23 | | | | |

| COLOURS | ITEM NO. |
|----------|----------|
| Ash | 123824 |
| Sterling | 123839 |
| Flint | 123842 |




Notes: The Architextures Fire Pit has 2 layers with 4 pcs per layer and 8 pcs of coping layer. Inside dimensions of steel liner are 24.19" or 615mm. The consumer is responsible for reviewing the local regulations, by-laws, building codes, insurance implications any above ground and underground services pertaining to product installation and use. Fire pit fire size should not allow flame to contact the top layers. Fire pits should not be placed directly on concrete products as high heat can adversely affect the product integrity.

Bridgewood Fire Pit

| | SPECIFICATIONS ASSEMBLED SIZE (H X W X D) | | | LETS | | |
|-----------------------------|---|---------------------------|---------|---------|--|-------|
| KIT | | | | WEIGHT | INCLUDES | PRICE |
| | MM | IN | PALLETS | LB | | |
| Bridgewood Wall Fire Pit | 305 x 1270 x 1270 (outside) | 12 x 50 x 50 (outside) | 1 | 1491.44 | Bridgewood Wall, gloves, instructions, 37" Steel liner, 29" spark arrestor | |
| | 305 x 864 x 864 (inside) | 12x 34 x 34 (inside) | | | | |
| Fire Pit Liner (134764) | 318 x 940 x 940 | 12.5 x 37 x 37 | | | | |
| Spark Arrestor (134783) | 737 x 737 | 29 x 29 | | | | |

| COLOURS | ITEM NO. |
|----------------|----------|
| Cedar Brown | 141047 |
| Weathered Grey | 141048 |




Notes: The Bridgewood Wall Fire Pit has 2 layers with 4 pcs per layer. Inside dimensions of steel liner are 34" or 864mm. The consumer is responsible for reviewing the local regulations, by-laws, building codes, insurance implications any above ground and underground services pertaining to product installation and use. Fire pit fire size should not allow flame to contact the top layers. Fire pits should not be placed directly on concrete products as high heat can adversely affect the product integrity.

2-2023 Download the App Today.

Quarry Stone Fire Pit

| | SPECIFI | ICATIONS | PALL | ETS | | |
|-----------------------------------|--------------------------------|---------------------------|---------|--------|--|-------|
| KIT | ASSEMBLED S | SIZE (H X W X D) | NO. OF | WEIGHT | INCLUDES | PRICE |
| | MM | IN | PALLETS | LB | | |
| Square Complete | 305 x 1118 x 1118 (outside) | 12 x 44 x 44 (outside) | 1 | 1190 | Quarry Stone, gloves, 27" spark arrestor | |
| | 305 x 711 x 711 (inside) | 12 x 28 x 28 (inside) | | | | |
| Square Spark Arrestor (113807) | 686 x 686 | 27 x 27 | - | 5 | | |
| Fire Pit Liner* (115253) | 711 x 711 | 28 x 28 | 1 | 55 | | |

| COLOURS | ITEM NO. |
|-------------|----------|
| Charcoal | 113806 |
| Sierra Grey | 115753 |




Notes: The Quarry Stone Fire pit, formerly the Stone Oasis Square Fire Pit has 3 layers with 12 pieces per layer. *Fire Pit liner sold separately.

The consumer is responsible for reviewing the local regulations, by-laws, building codes, insurance implications any above ground and underground services pertaining to product installation and use. Fire pit fire size should not allow flame to contact the top layers. Fire pits should not be placed directly on concrete products as high heat can adversely affect the product integrity.

Smooth Quarry Stone Fire Pit

| | SPECII | PALLETS | | | | |
|-----------------------------------|--------------------------------|---------------------------|---------|--------|---|-------|
| KIT | ASSEMBLED | SIZE (H X W X D) | NO. OF | WEIGHT | INCLUDES | PRICE |
| | MM | IN | PALLETS | LB | | |
| Square Complete | 305 x 1118 x 1118 (outside) | 12 x 44 x 44 (outside) | 1 | 1217 | Smooth Quarry Stone, gloves, 27" spark arrestor, Fire Pit liner | |
| | 305 x 711 x 711 (inside) | 12 x 28 x 28 (inside) | | | | |
| Square Spark Arrestor (113807) | 686 x 686 | 27 x 27 | - | 5 | | |
| Fire Pit Liner (115253) | 711 x 711 | 28 x 28 | 1 | 55 | | |

| COLOURS | ITEM NO. |
|-------------|----------|
| Charcoal | 134379 |
| Sierra Grey | 137931 |



Notes: The Smooth Quarry Stone Fire pit, formerly the Modern Fire Pit has 3 layers with 12 pieces per layer. The consumer is responsible for reviewing the local regulations, by-laws, building codes, insurance implications any above ground and underground services pertaining to product installation and use. Fire pit fire size should not allow flame to contact the top layers. Fire pits should not be placed directly on concrete products as high heat can adversely affect the product integrity.

Rosetta Belvedere Fire Pit

| | SPECIFIC | SPECIFICATIONS | | | | |
|----------------------------------|---------------------------------|------------------------------|---------|--------|-------------------------------------|-------|
| KIT | ASSEMBLED S | ASSEMBLED SIZE (H X D) | | WEIGHT | INCLUDES | PRICE |
| | MM | IN | PALLETS | LB | | |
| Belvedere Fire Pit | 368.3 x (+x/-73.2) (outside) | 14.5 x (+/- 58) (outside) | 1 | 1257 | Belvedere, gloves, black steel ring | |
| | 381 x 940 (inside) | 15 x 37 (inside) | | | | |
| Circle Spark Arrestor* (114836) | - x 940 | - x 37 | - | 12 | | |
| Circle Black Steel Ring (103593) | 305 x 965 | 12 x 38 | 1 | 45 | | |

| COLOURS | ITEM NO. |
|-------------------|----------|
| Fond du Lac | 103507 |
| Copper Canyon | 103511 |
| Pacific Grey | 103508 |
| Northern Charcoal | 138122 |



Notes: 37" diameter spark arrestor sold separately. Caps don't contact lip of steel ring. For detailed video installation, please visit BarkmanConcrete.com. The consumer is responsible for reviewing the local regulations, by-laws, building codes, insurance implications any above ground and underground services pertaining to product installation and use. Fire pit fire size should not allow flame to contact the top layers. Fire pits should not be placed directly on concrete products as high heat can adversely affect the product integrity.

Rosetta Dimensional Fire Pit

| | SPECIFIC | ATIONS | PALL | ETS | | |
|--------------------------------|--------------------------------|---------------------------|---------|--------|---|-------|
| KIT | ASSEMBLED SIZ | ZE (H X W X D) | NO. OF | WEIGHT | INCLUDES | PRICE |
| | MM | IN | PALLETS | LB | | |
| Dimensional Fire Pit | 305 x 1118 x 1118 (outside) | 12 x 44 x 44 (outside) | 1 | 1170 | Dimensional Wall, 27" spark arrestor, liner, gloves | |
| | 305 x 711 x 711 (inside) | 12 x 28 x 28 (inside) | | | | |
| Square Spark Arrestor (113807) | 675 x 675 | 27 x 27 | - | 5 | | |
| Square Fire Pit Liner (115253) | 711 x 711 | 28 x 28 | 1 | 55 | | |

| COLOURS | ITEM NO. |
|-------------------|----------|
| Fond du Lac | 115347 |
| Copper Canyon | 115346 |
| Pacific Grey | 115348 |
| Northern Charcoal | 138123 |



Notes: The consumer is responsible for reviewing the local regulations, by-laws, building codes, insurance implications any above ground and underground services pertaining to product installation and use. Fire pit fire size should not allow flame to contact the top layers. Fire pits should not be placed directly on concrete products as high heat can adversely affect the product integrity.

2-2023 Download the App Today.

StackStone Fire Pit

| | SPECIFICATIONS | | PALLETS | | | |
|-----------------------------------|----------------------|-------------------|---------|--------|---|-------|
| ' | ASSEMBLED : | SIZE (H X D) | NO. OF | WEIGHT | INCLUDES | PRICE |
| | MM | IN | PALLETS | LB | | |
| Circle Complete | 305 x 1067 (outside) | 12 x 42 (outside) | 1 | 838 | StackStone®, gloves, 24" spark arrestor, instructions | |
| | 305 x 635 (inside) | 12 x 25 (inside) | | | | |
| Circle Spark Arrestor (112548) | - x 610 | - x 24 | | 5 | | |

| COLOURS | ITEM NO. |
|-------------|----------|
| Charcoal | 103520 |
| Desert Buff | 103519 |
| Sierra Grey | 103522 |



Notes: The StackStone Fire pit, formerly the Stone Oasis Circle Fire Pit has three layers with 16 pieces per layer. For detailed video installation, please visit BarkmanConcrete.com. The consumer is responsible for reviewing the local regulations, by-laws, building codes, insurance implications any above ground and underground services pertaining to product installation and use. Fire pit fire size should not allow flame to contact the top layers. Fire pits should not be placed directly on concrete products as high heat can adversely affect the product integrity.

StackStone Fire Pit Accessories NEW

| | SPECIFICATIONS | | | PALLETS | | |
|--------|---------------------|------------------|---------|---------|----------------|-----|
| KIT | ASSEMBLED | SIZE (H X D) | NO. OF | WEIGHT | INCLUDES PRI | ICE |
| | MM | IN | PALLETS | LB | | |
| Coping | 51 x 1118 (outside) | 2 x 44 (outside) | 1 | 171.54 | 6 coping units | |
| | 51 x 635 (inside) | 2 x 25 (inside) | | | | |
| Liner | 356mm x 762mm | 14 x 30 | 1 | 48 | | |

| COLOURS | ITEM NO. | | |
|--|----------|--|-----|
| Natural & Charcoal (| Coping | | |
| Stackstone Firepit Coping Kit – Charcoa | l 143518 | | F |
| Stackstone Firepit Coping Kit - Natural | 143308 | | CI. |
| Steel Ring Liner | | | |
| Stackstone Firepit Liner Kit | 143309 | | |



Notes: The StackStone Fire Pit is sold separately. The Coping for the fire pit is sold separately and can be purchased as a set of 6 pieces. The liner is sold separately. Liner only fits in the fire pit unit with the coping around it. Without the coping, the liner will be too high for the fire pit.

Barkman Outdoor Kitchen Kits

| SPECIFIC | | CATIONS | | | | | ſS | | | | | |
|---|----------|---------------------------------|-------------------------------|--------|---------|---|------|---------|---------|--------------------|--|-------|
| KIT | ITEM NO. | ASSEMBLED SI BASE (| | NO. OF | | | WEIG | HT (LB) | | | INCLUDES | PRICE |
| | | MM | IN | SKIDS | | 2 | 3 | 4 | TOTAL | PALLETS CHARGED | | |
| Quarry Stone Bar Counter | 141078 | 953 x 1226 x 787 1219 x 711 | 37.5 x 48.25 x 31 48 x 28 | 1 | 3049.04 | - | - | - | 3049.04 | 2 | Quarry Stone, Polished Granular Finish Countertop, Gloves, Shims, Adhesive | |
| Quarry Stone Extended Bar Counter | 141270 | 953 x 1226 x 1041 1219 x 711 | 37.5 x 48.25 x 41 48 x 28 | 1 | 3109.35 | - | - | - | 3109.35 | 2 | Quarry Stone, Polished Granular Finish Countertop, Gloves, Shims, Adhesive | |
| Compact Pizza Oven Unit | 135882 | 1016 x 762 x 749 814 x 711 | 40 x 30 x 29.5 32 x 28 | 1 | 115 | - | - | - | 115 | 1 | Pizza Oven unit, pizza peel | |
| Quarry Stone Corner Unit | 141079 | 953 x 953 x 953 914 x 914 | 37.5 x 37.5 x 37.5 36 x 36 | 1 | 2936.73 | - | - | - | 2936.73 | 2 | Quarry Stone, Polished Granular Finish Countertop, Gloves, Shims, Adhesive | |
| Quarry Stone LH Extended Corner Unit | 141271 | 953 x 1207 x 953 914 x 914 | 37.5 x 47.5 x 37.5 36 x 36 | 1 | 2983.56 | - | - | - | 2983.56 | 3 | Quarry Stone, Polished Granular Finish Countertop, Gloves, Shims, Adhesive | |
| Quarry Stone RH Extended Corner Unit | 141272 | 953 x 1207 x 953 914 x 914 | 37.5 x 47.5 x 37.5 36 x 36 | 1 | 2983.56 | - | - | - | 2983.56 | 3 | Quarry Stone, Polished Granular Finish Countertop, Gloves, Shims, Adhesive | |
| Quarry Stone End Unit | 141080 | 953 x 749 x 787, 711 x 711 | 37.5 x 29.5 x 31, 28 x 28 | 1 | 2022.2 | - | - | - | 2022.2 | 2 | Quarry Stone, Polished Granular Finish Countertop, Gloves, Shims, Adhesive | |
| Quarry Stone Extended End Unit | 141273 | 953 x 749 x 1041, 711 x 711 | 37.5 x 29.5 x 41, 28 x 28 | 1 | 1974.98 | - | - | - | 1974.98 | 2 | Quarry Stone, Polished Granular Finish Countertop, Gloves, Shims, Adhesive | |
| Quarry Stone Fridge Surround | 141077 | 953 x 1226 x 787 1219 x 711 | 37.5 x 48.25 x 31 48 x 28 | 1 | 2473.42 | - | - | - | 2473.42 | 2 | Quarry Stone, Polished Granular Finish Countertop, Gloves, Shims, Adhesive | |
| Quarry Stone Extended Fridge Surround | 141269 | 953 x 1226 x 1041 1219 x 711 | 37.5 x 48.25 x 41 48 x 28 | 1 | 2533.74 | - | - | - | 2533.74 | 2 | Quarry Stone, Polished Granular Finish Countertop, Gloves, Shims, Adhesive | |
| Quarry Stone Grill Base | 141073 | 953 x 1630 x 787 | 37.5 x 64.19 x 31 | 1 | 3260.65 | - | - | - | 3260.65 | 2 | Quarry Stone, Door Frame, Set of Doors, Polished Granular Finish Countertop, Gloves, Shims | |
| Quarry Stone Grill Surround | 141075 | 953 x 611 x 787 610 x 711 | 37.5 x 24.06 x 31 24 x 28 | 1 | 1758.86 | - | - | - | 1758.86 | 2 | Quarry Stone, Polished Granular Finish Countertop, Gloves, Shims, Adhesive | |

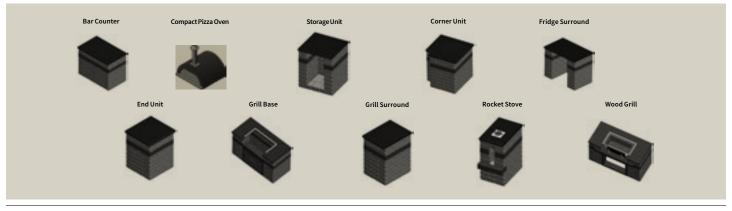
2-2023 Download the App Today. barkman



| | | SPECIFIC ASSEMBLED S | ZE (H X W X D) | | | | PALLET WEIG | TS SHT (LB) | | | | |
|--|----------|--------------------------------|--------------------------------|-----------------|------|---|----------------|----------------|-------|--------------------|--|-------|
| KIT | ITEM NO. | MM BASE | (L X D) IN | NO. OF SKIDS | 1 | 2 | 3 | 4 | TOTAL | PALLETS CHARGED | INCLUDES | PRICE |
| Quarry Stone Rocket Stove | 141076 | 953 x 510 x 851 508 x 711 | 37.5 x 20.06 x 33.5 20 x 28 | 1 | 1681 | - | - | - | 1681 | 2 | Quarry Stone, Polished Granular Finish Countertop, Stainless Steel Trim, Rocket Stove Assemble, Stainless Steel Cooking Element, Adhesive, Gloves, Shims. | |
| Quarry Stone Storage Unit | 141081 | 953 x 814 x 787 813 x 711 | 37.5 x 32.09 x 31 32 x 28 | 1 | 1947 | - | - | ÷ | 1947 | 2 | Quarry Stone, Polished Granular Finish Countertop, shims, adhesive, gloves, instructions | |
| Quarry Stone Extended Storage Unit | 141274 | 953 x 814 x 1041 813 x 711 | 37.5 x 32.06 x 41 32 x 28 | 1 | 1987 | - | - | - | 1987 | 2 | Quarry Stone, Polished Granular Finish Countertop, Gloves, Shims, Adhesive | |
| Quarry Stone Wood Grill | 141074 | 953 x 1630 x 787 1626 x 711 | 37.5 x 64.19 x 31 64 x 28 | 1 | 4206 | - | - | - | 4206 | 3 | Quarry Stone, Door Frame, Polished Granular Finish Countertop, Firebrick, Stainless Steel Spark Arrestor, Stainless Steel Food Grill, Adhesive, Gloves, Shims | |

COLOURS

Sierra Grey/Charcoal Accent



Notes: Quarry Stone Outdoor Kitchen Kits come with Polished Granular Finish Countertop which have an exposed aggregate and smooth finish. Colours may vary between various components. When ordering the Extended Countertop, determine Left or Right unit by imagining standing behind the bar counter looking out towards the extended countertop section. Example: looking to the right side would entail ordering a right unit Extended Countertop. The Quarry Stone Compact Pizza Oven kit is made up of the Pizza Oven unit (Nonno Peppe) and the Quarry Stone Storage Unit that acts as a wood storage. These components are purchased separately. Outdoor kitchen kits produced prior to 2020 contain a wetcast band, which makes these kits 1" shorter than our current ones. These kits won't line up with our latest Quarry Stone Outdoor due to the height difference.

Barkman Outdoor Kitchen Kit Components

| | | SPECIFICATIONS | | PALLETS | | | |
|--|----------|----------------|-------------------------|-----------|------------|---|--|
| KIT COMPONENTS | ITEM NO. | | SIZE (L X W X H) | NO. OF | LDO | INCLUDES | |
| Bar & Fridge | 141065 | MM | IN 48.25 x 31 x 1.5 | PALLETS 1 | LBS 187 | Polished Granular Finish Countertop | |
| Countertop | 141005 | - | 46.23 X 31 X 1.3 | 1 | 101 | Polished Grandiar Finish Countertop | |
| Bar and Fridge Extended Countertop | 141066 | - | 48.25 x 41 x 1.5 | 1 | 247 | Polished Granular Finish Countertop | |
| Corner Unit Countertop | 141069 | - | 37.5 x 37.5 x 1.5 | 1 | 171 | Polished Granular Finish Countertop | |
| Corner Unit Extended LH Countertop | 141017 | - | 47.5 x 37.5 x 1.5 | 1 | 217 | Polished Granular Finish Countertop | |
| Corner Extended RH Countertop | 141016 | - | 47.5 x 37.5 x 1.5 | 1 | 217 | Polished Granular Finish Countertop | |
| Compact Storage Countertop | 141067 | - | 32 x 31 x 1.5 | 1 | 124 | Polished Granular Finish Countertop | |
| End Unit Countertop | 141071 | - | 29.5 x 31 x 1.5 | 1 | 114 | Polished Granular Finish Countertop | |
| End Unit Extended Countertop | 141072 | - | 29.5 x 41 x 1.5 | 1 | 151 | Polished Granular Finish Countertop | |
| Grill Base Door Assembly | 141003 | - | 32 x 6.5 x 24 | 1 | 139 | Frame, Hinges (4), Doors (2), Pulls (2) | |
| Grill Surround Countertop | 141063 | - | 24 x 31 x 1.5 | 1 | 94 | Polished Granular Finish Countertop | |
| Storage Unit Extended Countertop | 141068 | - | 32 x 41 x 1.5 | 1 | 165 | Polished Granular Finish Countertop | |
| Rocket Stove Assembly | 140286 | - | 12.13 x 4.75 x 22.25 | 1 | 23 | Heat Assembly | |
| Rocket Stove Cooking Element | 140284 | - | 7 x 7 x 1.25 | 1 | 1 | Stainless Steel Cooking Element | |
| Rocket Stove Countertop | 141064 | - | 20 x 31 x 1.5 | 1 | 76 | Polished Granular Finish Countertop | |
| Rocket Stove Trim | 140292 | - | 8 x 8 x .13 | 1 | 2 | Stainless Steel Trim | |
| Countertop Trim | 141001 | - | 34.5 x 18 x 1.5 | 1 | 3 | Stainless Steel Trim | |
| Grill Back Countertop | 141062 | - | 32 x 9.5 x 1.5 | 1 | 38 | Polished Granular Finish Countertop | |
| Grill Base Door Frame | 141012 | - | 32 x 6.5 x 24 | 1 | 138 | GFRC door frame | |
| Grill Side Countertop | 141061 | - | 16 x 31 x 1.5 | 1 | 63 | Polished Granular Finish Countertop | |
| Stainless Steel Food Grill | 141008 | - | 31 x 15 x .75 | 1 | 4 | Stainless Steel Food Grill | |
| Wood Grill Bridge | 141010 | - | 40 x 13.5 x 8 | 1 | 214 | - | |
| Wood Grill Spark Arrestor | 141009 | - | 23 x 4.5 x 8.125 | 1 | 5 | Stainless Steel Spark Arrestor | |

Notes: Polished Granular Finish Countertop have an exposed aggregate and smooth finish. Colours may vary between various components. When ordering the Extended Countertop, determine Left or Right unit by imagining standing behind the bar counter looking out towards the extended countertop section. Example: looking to the right side would entail ordering a right unit Extended Countertop.

2-2023 Download the App Today.

Barrier Curbs

| | DESCRIPTION | | PAL | | | | |
|---------------------|-------------|--------------------------|------------------|------|--------|--------|-------|
| ITEM NO. | | SIZE (L X W AT BASE X H) | | | NO. OF | WEIGHT | PRICE |
| | | MM | IN | LB | UNITS | LB | |
| 106470 | 120" x 26" | 3048 x 425 x 660 | 120 x 16.75 x 26 | 1570 | - | - | |
| 106484 [*] | 120" x 30" | 3048 x 425 x 762 | 120 x 16.75 x 30 | 2225 | - | - | |
| 106489 | 60" x 26" | 1524 x 425 x 660 | 60 x 16.75 x 26 | 775 | - | - | |
| 106488 [*] | 60" x 30" | 1524 x 425 x 762 | 60 x 16.75 x 30 | 1115 | - | - | |



Notes: *30" high Barrier Curbs have forklift pockets. No pallet required. All 10' Barrier Curbs have 3/4" Threaded insert for lifting.

Highway Barrier Curbs

| ITEM NO. | DESCRIPTION | UNIT | | | | PALLET | | |
|----------|-------------|------------------|-------------------|------|--------|--------|-------|--|
| | | SIZE (L X W X H) | | | NO. OF | WEIGHT | PRICE | |
| | | MM | IN | LB | UNITS | LB | | |
| 106480 | 60" | 1524 x 572 x 851 | 60 x 22.5 x 33.5 | 2150 | - | - | | |
| 106476 | 120" | 3048 x 572 x 851 | 120 x 22.5 x 33.5 | 4300 | - | - | | |



Notes: Lifting eyes sold separately. Highway barrier curbs have forklift pockets. 10' Barrier Curbs have 3/4" threaded insert for lifting.

Curbs

| | ITEM NO. | DESCRIPTION | UNIT | | | | PALLET | | |
|--|----------|-------------|------------------|--------------|--------|--------|--------|--|--|
| | | | SIZE (L) | WEIGHT | NO. OF | WEIGHT | PRICE | | |
| | | | MM | IN | LB | UNITS | LB | | |
| | 105179 | Parking | 2438 x 203 x 140 | 96 x 8 x 5.5 | 340 | 10 | 3400 | | |



Notes: Parking Curb includes 2 pins (15mm x 432mm). Sold by the piece.

Boat Ramp Pads

| | DESCRIPTION | UNIT | | | | |
|----------|-------------|------------------|--------------|-------|--|--|
| ITEM NO. | | SIZE (L.) | WEIGHT | PRICE | | |
| | | MM | IN | LB | | |
| 105669 | 10'/120" | 3048 x 356 x 102 | 120 x 14 x 4 | 565 | | |
| 105673 | 12'/144" | 3658 x 432 x 127 | 144 x 17 x 5 | 1011 | | |
| 105673 | 12/144" | 3658 X 432 X 127 | 144 X 17 X 5 | 1011 | | |



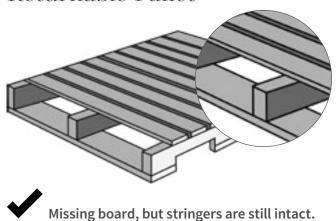
Notes: 12' Boat Ramp Pad coverage is 17" per Boat Ramp Pad. Detailed specifications available. 1/2" cable not supplied. 20 mm pipe sleeve not supplied. 10' Boat Ramp Pad includes bolting tabs. 5/8" x 3/4" bolts are included.

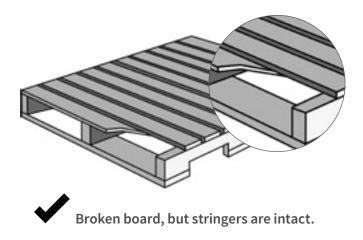
Splash Pads

| | DESCRIPTION | UNIT | | | | PALLET | | |
|----------|-------------|----------------|----------------|--------|--------|--------|--|--|
| ITEM NO. | | SIZE (L | WEIGHT | NO. OF | WEIGHT | PRICE | | |
| | | MM | IN | LB | UNITS | LB | | |
| 141474 | 30" Natural | 762 x 305 x 80 | 30 x 12 x 3.13 | 78 | 28 | 2184 | | |
| 141414 | 50 Naturat | 102 x 303 x 00 | 30 X 12 X 3.13 | 10 | 20 | 2104 | | |

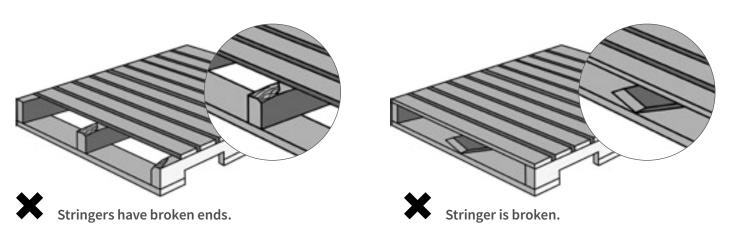
Notes: 30" Splash Pads sold in full bundles only.

Returnable Pallet





Unreturnable Pallet



Notes: Only pallets with "Barkman" painted on the side will be received by Barkman. Other brand pallets or pallets without the "Barkman" paint will not be received and no credit will be issued. Barkman will only charge for pallets with the "Barkman" name on the side. Barkman will receive and credit in full returnable Barkman pallets that are in acceptable condition. Barkman works diligently to ensure no broken pallets leave our yard to your location. Should an "unacceptable" pallet be brought to your yard by delivery, please document it before being unloaded and inform Barkman immediately. This will ensure Barkman does not improperly invoice you for faulty product. Contact your nearest drop off yard before drop off to ensure the best possible service.

2-2023 Download the App Today.

The Environment

At Barkman we are committed to being good stewards of the planet. Not only are our products excellent choices for people concerned about the environment, we employ environmental best practices throughout our manufacturing and operations whenever possible.

Barkman Warranty

Barkman Concrete warrants the structural integrity of our paving stone, slabs and retaining wall units. For homeowners, we offer a transferable lifetime warranty, where we will replace or repair at our option, without charge any defective product installed and maintained to our guidelines under normal use. Commercial uses have specific warranties as well.

For more information on this and our warranty policy on other product lines, please go to our website at www.barkmanconcrete. com/about/warranty.

Quality and Support Pledge

All Barkman products are guaranteed to meet or exceed the Canadian Standards Association (CSA) standards. We use only superior grade materials and employ stringent quality control measures throughout the manufacturing process to ensure a quality product every time. We also support our products with one of the industry's largest network of dealers and contractors. When you need us, we'll be there to help.

Important: Actual colours may vary per region and production facility. Every effort has been made to ensure accuracy in the colour representations found in our product catalogues. However, due to the natural characteristics of concrete, the manufacturing process and print reproduction, actual colours in the final product may vary from that shown.

How to Order

Ordering Barkman products is as simple as calling or visiting one of our many dealers or contractors. For our convenient dealer locator please visit our website BarkmanConcrete.com/find-a-dealer. Kindly be ready to specify product style and colour choice if required.

If working directly with a contractor, please be sure to specify Barkman products to ensure Barkman quality.

Installation and Project Estimation Support

Barkman provides easy-to-read installation guides that contain simple step-by-step instructions to help make installation a snap. Visit BarkmanConcrete.com/Resources to download a copy. Our website and Barkman App also features a handy product calculator that allows you to easily calculate the quantity of Barkman material and accessories.

Colour Blend Information Pavers, Slabs and Walls

Amber: White with Amber Speckles
Antique Brown: Brown (Reddish), Buff, Charcoal

Ash: Natural, Grey Charcoal: Charcoal

Cedar Brown: Various shades of Brown
Desert Buff: Various Shades of Buff
Flint: Charcoal, White, Gold Fleck

Hazel: Tan, Brown, Buff

Kodiak Brown: Light and Dark Brown

Natural: Natural Grey

Quartz: White with Black Speckles

Sandstone: Various shades of Brown and Buff,

with White

Sierra Grey: Buff, Charcoal Sterling: White, Charcoal, Greys Timber Wolf Grey: Light and Dark Grey Weathered Grey: Various shades of Grey Glacier: Light Grey with Dark Grey blends Bedrock: Dark Grey with Charcoal blends Graphite - Charcoal and Natural blend

Rosetta

Copper Canyon: Dark Brown, Charcoal Fond du Lac: Buff, Light Brown, Charcoal Pacific Grey: Light Grey, Charcoal Northern Charcoal: Charcoal

Product Changes for 2023 NEW PRODUCTS

Hexagon 65mm – Natural, Ash, Charcoal StackStone Fire Pit with Coping and Liner Broadway Contour 100mm (Special Order Only) Terrace Slab (BC only) Graphite colour (BC only)

DISCONTINUED PRODUCTS

Walls

Durahold Durahold2 Pisa2

Finishing Touches

Pillar Caps

Landscape Kits

Quarry Stone Curved Bar Quarry Stone Pillar Belvedere Pillar Dimensional Pillar

Specialty Products

Event Barrier
Landscape Curbs
Truck Curbs
Bicycle Stands
Pool Heater Pad
Rain Drain
51" Natural Splash Pad
96" Natural Splash Pad

All Site Furnishings are discontinued

All Septic Tanks, Well Cribbing and Sump Pump Pits are discontinued

Barkman does its best to ensure accuracy for all measurements of our paving stone. Measurements provided may vary slightly depending on laying application. Best practice is to always have physical product on site before pouring preset structures.



For installation ideas see the Barkman Spaces catalogue or BarkmanConcrete.com

Broadway 65mm Paver (page 12)



Charcoal

Quartz



Natural

Sandstone







Broadway

100mm Paver (page 21)













Sterling

BC-EXCLUSIVE COLOURS (NEW)






Broadway Planks 100mm Paver (page 21)











Cobble Paver (page 17)



Charcoal

Fjord Paver (page 14)





Bedrock

Glacier

Flagstone Paver (page 6)





Antique Brown

Sierra Grey

Holland Paver

(page 7)





Antique Brown

Charcoal





aturat Sierra Gi

BC-EXCLUSIVE COLOUR (NEW)



Graphite

Holland 80mm Paver

(page 18)



Charcoal

Mesa Flagstone Paver

(page 19)





Sierra Grey

Sterling

Navarro Paver

(page 20)





Charcoal

Sierra Grey

Roman Paver (page 8)





1-1



Desert Buff

Sierra Grey

BC-EXCLUSIVE COLOURS (NEW)





Graphite

Natural

Verano Paver

(page 11)





Charcoal

Sierra Grey

Turfstone Eco Paver

(page 24)



Natural

I-Con Edger (page 46)





Charcoal

Desert Buff



Sierra Grey

Granite Edger

(page 46)



Charcoal

Bullnose Paver

(page 6





Charcoal (Roman)

oman) Charcoal (Smooth)

Arborwood Slab

(page 27)





Kodiak Brown

Timber Wolf Grey

Bridgewood Slab

(page 28)



Cedar Brown



Weathered Grey

Brookside Slab

(page 29)





Charcoal

Hazel



Sierra Grey

Lexington Slab

(page 31)





Flint

Sandstone



Sterling

Diamond Face Slab

(page 30)



Natural

$Terrace\ Slabs\ (\text{NEW BC-Exclusive})$ (page 34)





Charcoal

Graphite



Natural

Footing Pads

(page 30)



Natural

Architextures Wall

(page 36)





I F



Sterling

Bridgewood Wall

(page 37)





Cedar Brown

Weathered Grey

$Keystone \\ Compac^* III Wall \ (page 37)$





Charcoal

Natural



Sierra Grey

BC-EXCLUSIVE COLOUR (NEW)



Graphite

MagnumStone ``Wall

(page 38)





Boulder Face -Natural

Ledgestone Face Natural

Quarry Stone Wall (page 39)





Charcoal

Sierra Grey

$RomanStack^*\ Wall$

(page 39)





Charcoal

Desert Buff



Sierra Grey

StackStone^{*} Wall

(page 43)





Charcoal

Desert Buff



Sierra Grey

Barkman Outdoor Kitchen Kits (page 59)





Sierra Grey

Charcoal Accent

Quarry Stone Outdoor Kitchen Kit Countertop (page 59)



Polished Granular Finish

Architextures Fire Pit (pages 55)



Ash



Flint





Keystone Charcoal Coping

Sterling

Rosetta® Fire Pit, Dimensional Fire Pit

(page 57)





Fond du Lac Copper Canyon



Northern Charcoal

Pacific Grey

Quarry Stone Fire Pit Kits (page 56)



Sierra Grey



Charcoal

Smooth Quarry Stone Wall & Fire Pit

(pages 39 & 56)





Charcoal

Sierra Grey

StackStone® Fire Pit

(page 58)





Charcoal

Desert Buff



Sierra Grey

StackStone® Fire Pit Coping (page 58)





Charcoal

Natural

Bridgewood Step

(page 44)





Cedar Brown

Weathered Grey

Rosetta[®] Dimensional and Grand Flagstone Slabs

(page 32-33)



Copper Canyon



Fond du Lac





Northern Charcoal Pacific Grey

Rosetta[®] Dimensional and Irregular Steps (page 44)





Copper Canyon

Pacific Grey





Fond du Lac

Northern Charcoal

Rosetta* Belvedere Wall

(page 40)





Copper Canyon



Fond du Lac

Northern Charcoal

Rosetta* **Dimensional Wall**

(page 41)





Copper Canyon





Northern Charcoal

Pacific Grey

Rosetta* Kodah Wall

(page 41)





Copper Canyon

Pacific Grey





Fond du Lac

Northern Charcoal

Rosetta* **Outcropping Wall**

(page 42)





Copper Canyon

Pacific Grey





Fond du Lac

Northern Charcoal

barkman

BarkmanConcrete.com









Steinbach Office and Distribution

Centre

152 Brandt Street Steinbach, MB R5G 0R2 T 204 326 3445 18004612278 F 204 326 5915 Steinbach@BarkmanConcrete.com

Winnipeg Office and **Distribution Centre** 901 Gateway Road Winnipeg, MB **R2K3L1** T 204 667 3310

1 800 342 2879 F 204 663 4854

Winnipeg@BarkmanConcrete.com

Calgary Office and Distribution Centre 813 McCool Street Box 1136, Crossfield, AB T0M 0S0 T 403 946 4630 F 403 946 4631

Vancouver Office Port Moody, BC T 1 800 461 2278 F 604 949 0321

Vancouver@BarkmanConcrete.com

Calgary@BarkmanConcrete.com

Merritt Office and **Distribution Centre** 1132 Midday Valley Road Merritt, BC V1K 1M9 T 778 661 1408

Saskatoon Distribution Centre 3550 Idylwyld Drive North, Saskatoon, SK S7L 6G3 T 1 800 461 2278

