

>>> SINGLE SPEED PUMP

# HIGH-PERFORMANCE PUMP SERIES

# PERFORMANCE OF A LIFETIME

Power your system with the energy efficient Super II ECO pump series from Hayward. These super efficient pumps are built to last and engineered to perform even under the most demanding conditions.

Convenient features include a see-through cover so pool owners know exactly when to empty the extra large debris basket and a housing design that makes it as quiet as it is dependable.



Pumps >> Filters >> Heating >> Cleaners >> Sanitisation >> Automation >> Lighting >> White Goods

### **FEATURES & BENEFITS**

#### >> HEAVY DUTY, HIGH PERFORMANCE MOTOR

With advanced airflow ventilation for quieter, cooler operation.

#### >> HIGH OUALITY

Industrial-Size Carbon Ceramic Mechanical Seal.

#### >> FULL FLOW HYDRAULICS

Allows a greater flow at a lower operation cost.

#### >> SIMPLE ACCESS

Motor and entire drive group assembly can be removed, without disturbing pipe or mounting connections by disengaging just six bolts.

#### >> DOUBLE INSULATED WATER CIRCUIT

#### >> IMPRESSIVE LEAF HOLDING CAPACITY

Rigid construction includes load-extender ribbing for free flowing operation, even under extra-heavy debris loads.

#### >> SELF-PRIMING

Suction lift up to 1.8m above water level without a check value.

#### >> SEE THROUGH STRAINER COVER

Lexan cover lets you see when basket needs cleaning and eliminates guesswork. This basket has a rigid construction including load-exterior ribbing for free flowing operation.

#### >> UNI-BRACKET MOUNTING BASE

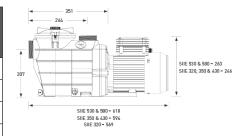
Provides stable, stress-free support, plus versatility for any installation requirement.

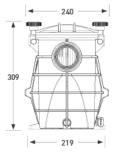
## **SPECIFICATIONS**

MODEL	INGRESS PROTECTION	INPUT POWER (KW)	INPUT AMPS	НР	LXW (MM)	PVC PIPE (MM)	NOISE DB(A)@1M	WEIGHT (KG)
SIIE 230	IPX5	0.74	3.3	0.75	569X 240	40/50	< 70	12.5
SIIE 320	IPX5	0.98	4.34	1	569X 240	40/50	< 70	13.4
SIIE 350	IPX5	1.1	5.1	1.25	594X 240	40/50	< 70	15.3
SIIE 430	IPX5	1.38	6.23	1.5	594X 240	40/50	< 70	15.3
SIIE 530	IPX5	1.86	8.33	2	618X 240	40/50	< 70	19.05
SIIE 580	IPX5	2.33	10.46	3	618X 240	40/50	<70	20.8

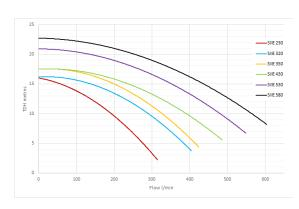
Typical installation for in ground pools-use 8M only as a guide. All dimensions listed without barrel unions fitted.

# DIMENSIONAL DRAWINGS





## SUPER II ECO PUMP PERFORMANCE



# CHARTED PERFORMANCE CURVE-FLOW (LPM) VS HEAD LOSS (M):

MODEL	6М	8M	10M	12M	15M	18M	20M	22M
SIIE 230	260	230	192	150	60			
SIIE 320	368	320	290	245	140			
SIIE 350	400	360	330	280	200			
SIIE 430	475	435	390	340	240			
SIIE 530		530	480	430	350	245	135	
SIIE 580		600	565	515	440	340	250	120

Typical installation for in ground pools-use 8M only as a guide. All dimensions listed without barrel unions fitted.

>> www.hayward-pool.com.au >> 1300 POOLS1 >> sales@hayward-pool.com.au

Pumps >> Filters >> Heating >> Cleaners >> Sanitisation >> Automation >> Lighting >> White Goods

