
# Linear - Recessed LR6836

## Architectural Luminaire



PROJECT: DATE:

NOTES:



Specification grade architectural LED fixtures deliver minimalistic and distinctive lines that are able to endorse any design of office, dealership & commercial space.

- Available from 36" to 96"
- Lumens from 2,024LM to 5,456LM
- Smoothly even lights, no leakage
- · Extruded aluminum housing
- 85 CRI, 90+ CRI optional
- Recessed mount

















# **ORDERING GUIDE** Example: LR6834-3ft-40K-U-DM-85-GR-N

MODEL	SIZE/LUMENS	COLOUR TEMP.	VOLTAGE	DIMMING	CRI	FINISH
_	-	-	-	_	_	
LR6836	<b>3ft</b> 36"   2,024LM	<b>27K</b> 2700K	<b>U</b> 120V-277V	<b>DM</b> 0-10V	<b>85</b> 85 CRI	<b>GR</b> Grey
	<b>4ft</b> 48"   2,816LM	<b>30K</b> 3000K	<b>UEB</b> 120V-277V W/ Emergency Backup	<b>*PD</b> Phase dimming Triac/ELV	<b>90</b> 90+ CRI	(RAL#9006)  WH  White
	<b>6ft</b> 72"   4,048LM	<b>35K</b> 3500K		,		ВК
	<b>8ft</b> 96"   5,456LM	<b>40K</b> 4000K				Black  Custom
	Custom					Specify Ral#

## MOUNTING OPTION

**N** N-Shape Clip

**B** Butterfly Clip \*Phase dimming Triac/ELV: Available Please contact manufacture

# Linear - Recessed LR6836

## Architectural Luminaire



#### **SPECIFICATION**

#### Construction

Extruded aluminum housing Polycarbonate lens

#### **Electrical**

0-10V dimming: 100%-10% Power factor>0.9 Integral Driver Standard

### **LED System**

Available in 2700K,3000K,3500K,4000K CRI 85, CRI 90+ optional Sustainable LED modules

#### **Emergency Battery**

Optional Emergency output 5 watts for 90 minutes

#### Finish

Standard: Polyester powder coat white, black or custom finish (Specify RAL#)

#### **Environment**

Suitable for dry or damp locations Indoor use only  $-20^{\circ}\text{C}$  to  $40^{\circ}\text{C}$  ( $-4^{\circ}\text{F}$  to  $104^{\circ}\text{F}$ )

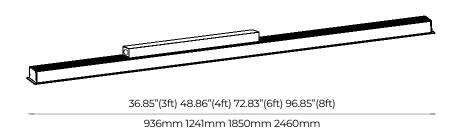
#### Certificates

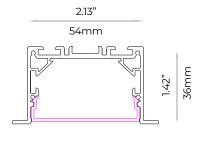
ETL and cETL. Rated Lifetime of L70 50,000+ hrs

#### Warranty

5 year limited parts warranty


#### **DIMENSIONS**





## Profile

#### **MOUNTING OPTIONS**



N-Shape Clip



**B** Butterfly Clip

# Linear - Recessed LR6836

## Architectural Luminaire

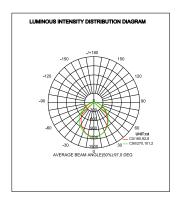



## **TECHNICAL INFOMATION**

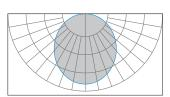
Size	Lumens	Wattage	lumen/W	lumen/ft	Watt/ft
3ft	2,024	23		675	7.7
4ft	2,734	31	88	684	7.8
6ft	4,048	46	00	675	7.7
8ft	5,456	62		685	7.8

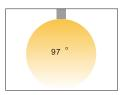
Testing on 4000K 85 CRI

### **DISTRIBUTION & OPTICAL**

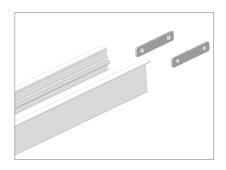










## **LINK CONNECTIONS**







## **CONNECTORS**











R8636-90L R8636-90W

R8636-90N

R8636-90T

R8636-90X