



At Corporate Reflection we aim to provide quality uniforms that are fashionable and corporate...functional and comfortable...stylish and professional.

Corporate Reflection is an innovative yet affordable corporate uniform experience.

Visit our website and online store at www.corporatereflection.com.au.

CORPORATI REFLECTION BELFECTION CORPORATI

- 4. ELLIE
- 8. CLASSIC STRIPE
- 12. CHLOE
- 18. GRAPH
- 24. JEWEL
- 30. BOLD STRIPE
- 34. DELUXE
- 38. MODEL STRIPE
- 44. POPPY
- 48. SERENITY
- 52. ARGENTO
- 56. STRETCH STRIPE
- 60. BREEZE
- 62. CLIMATE SMART
- 72. CUSTOM MADE
- 74. OUR SUPPLY CHAIN
- 75. MEASUREMENT GUIDE

CONTENTS.

MARVEL BUTTON

(Hidden button to eliminate bust gaping)

POCKET

(Loose pocket supplied with garment)

MOISTURE CONTROL FABRIC (Draws moisture away from the skin)


corporate reflection $\frac{3}{2}$



ELLIE.

Ellie is made in a luxuriously lightweight fabric with a crepe like texture. The chic neck tie feature can be worn in a bow or left untied to drape effortlessly. Ellie's elegant design allows it to work perfectly tucked in or worn out.





FEMALE

SEMI FIT6090N91 - Sleeveless
6090S91 - Short Sleeve
6 - 28 Style: Style: Size:

Colours: Fabric: Navy, Vanilla 100% Polyester NAVY

VANILLA



Classic Stripe is made from a crisp polyester cotton blend in a sophisticated design. The style has a flattering concealed placket with an open collar for women and a classic button up business style for men.





FITTED 6201S29 - Short Sleeve 6201L29 - Long Sleeve 6 - 28 FEMALE Style: Style: Size:


MALE

SEMI FIT 3090L29 - Long Sleeve S - 4XL Style: Size:

Colour: Fabric: Navy 51.7% Polyester 48.3% Cotton

NAVY






CHLOE.

Chloe is made in a lightweight polyester fabric with a silk like texture. Chloe can be buttoned all the way up to the small, feminine collar or worn open for a more relaxed look. The blouse features delicate tones and petite pleats on the sleeve and an inverted action back pleat for a stunning finish.





FEMALE Style: Style: Size: **SEMI FIT** 6410S80 - Short Sleeve 6410L80 - Long Sleeve 6 - 28

Colours: Fabric: Black, Blush, Melon, Mint, Navy 100% Polyester



-<u>#</u>14-






FEMALE Style: Style: Size: **SEMI FIT** 6410S80 - Short Sleeve 6410L80 - Long Sleeve 6 - 28

Black, Blush, Melon, Mint, Navy 100% Polyester Colours:

Fabric:







GRAPH.

Graph is made from a clean and classic polyester cotton blend, with a soft feel. Graph features a timeless check design in refreshing colours with easy care properties.






FITTED © 6201S23 - Short Sleeve 6201L23 - Long Sleeve 6 - 28 FEMALE Style: Style: Size:

MALE

SEMI FIT 3090L23 - Long Sleeve S - 4XL Style: Size:

Colours: Fabric: Melon, Navy 51.7% Polyester 48.3% Cotton



-**520**-





FEMALE Style: Style: Size: FITTED 6201S23 - ort Sleeve 6201L23 - Long Sleeve 6 - 28

MALE Style: Size:

SEMI FIT 3090L23 - ing Sleeve S - 4XL

Colours: Fabric: Melon, Navy 51.7% Polyester 48.3% Cotton

MELON NAVY



-822



JEWEL.

Jewel is made from lightweight polyester combined with spandex, allowing for a comfortable yet durable finish. It features short sleeves and a round neckline with finely detailed front and shoulder pleats for a flawless finish.

#**24**-



FEMALE Style: Size:

SEMI FIT 6400S37 - Short Sleeve 6 - 28

Aqua, Black, Cobalt, Coral, Dark Teal, Grape, Pepper, Silver 96% Polyester 4% Spandex Colours:

Fabric:







FEMALE

SEMI FIT 6400S37 - Short Sleeve 6 - 28 Style: Size:

Aqua, Black, Cobalt, Coral, Dark Teal, Grape, Pepper, Silver 96% Polyester 4% Spandex Colours:

Fabric:


BLACK COBALT CORAL DARK TEAL GRAPE PEPPER SILVER





-830-






SEMI FIT
6070Q11 - 3/4 Sleeve - Fold Back Cuff
6070L11 - Long Sleeve - Standard Cuff
6 - 28 FEMALE Style: Style: Size:

FITTED
3010L11 - Long Sleeve - Chiselled Cuff
S - 4XL MALE Style: Size:

Colour: Fabric:

Black 60% Cotton 40% Polyester





DELUXE.

A minimalistic stripe design made in a soft and lightweight cotton polyester blend, making it comfortable and cool to wear. Deluxe comes in a selection of designs and colours.





FEMALE Style: Size:

FEMALE

FITTED (3) (5) (6) 6200Q35 - 3/4 Sleeve - Fold Back Cuff 6 - 28 Style: Size:


MALE

SEMI FIT 3017L35 - Long Sleeve - Standard Cuff S - 4XL Style: Size:

Charcoal, Grape, Lilac, Red 55% Cotton 45% Polyester Soft Touch Colours:

Fabric:







-§36-







FEMALE

FITTED © 6200Q12 - 3/4 Sleeve - Fold Back Cuff 6 - 28 Style: Size:

FEMALE

SEMI FIT
6070Z12 - Short Sleeve - Fold Back Cuff
6070Q12 - 3/4 Sleeve - Fold Back Cuff
6 - 28 Style: Style: Size:

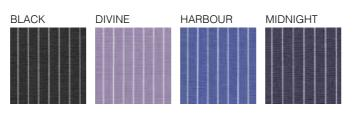
FEMALE

EASY FIT
6220S12 - Short Sleeve - Adjustable Cuff
6 - 28 Style: Size:

MALE

FITTED 3010L12 - Long Sleeve - Chiselled Cuff S - 4XL Style: Size:


Black, Divine, Harbour, Midnight 60% Cotton 40% Polyester Colours: Fabric:





-\footage 40-





FITTED © 6200Q12 - 3/4 Sleeve - Fold Back Cuff FEMALE Style: Size:

6 - 28

FEMALE

SEMI FIT
6070Z12 - Short Sleeve - Fold Back Cuff
6070Q12 - 3/4 Sleeve - Fold Back Cuff Style: Style: Size:

6 - 28

FEMALE EASY FIT

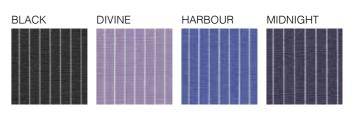
6220S12 - Short Sleeve - Adjustable Cuff 6 - 28 Style: Size:

FITTED MALE

3010L12 - Long Sleeve - Chiselled Cuff S - 4XL

Style: Size:

Black, Divine, Harbour, Midnight 60% Cotton 40% Polyester Colours: Fabric:




-<u>\u00e4</u>2-



POPPY.

Poppy is a fun and fashionable spot design. The blouse is made in a feminine lightweight fabric offering a flawless finish.






FEMALE

SEMI FIT 6410S91 - Short Sleeve 6 - 28 Style: Size:

Colours: Black

100% Polyester Fabric:



-**846**-



SERENITY.

Serenity is a cotton polyester blend that shows a refined simplicity. Featuring a very subtle self stripe giving a sophisticated and contemporary look.



FEMALE Style: Style: Size:

MALE


SEMI FIT 3091L33 - Long Sleeve - Chiselled Cuff S - 4XL

Style: Size:

Colours:

Black, Blue, White 55% Cotton 45% Polyester - Self Stripe Fabric:

BLACK BLUE WHITE



ARGENTO.

Argento is a cotton polyester, spandex blend combination with a textured touch. The high cotton content maintains its superior appearance while giving ultimate comfort and enhanced breathability.





FITTED © 6200S13 - Short Sleeve 6200Q13 - 3/4 Sleeve - Fold Back Cuff 6 - 28 **FEMALE** Style: Style: Size:

SEMI FIT
6070Q13 - 3/4 Sleeve - Fold Back Cuff
6 - 28 FEMALE Style: Size:

FEMALE

EASY FIT
6220S13 - Short Sleeve - Adjustable Cuff 6 - 28

Style: Size:

FITTED 3010L13 - Long Sleeve - Chiselled Cuff S - 4XL MALE Style: Size:

Colours:

Black, White 66% Cotton 31% Polyester 3% Spandex Fabric:

BLACK WHITE



-**5**4









FEMALE

SEMI FIT (1) (1) 6080Q36 - 3/4 Sleeve - V Cuff 6 - 28 Style: Size:


MALE

SEMI FIT 3017L36 - Long Sleeve - Chiselled Cuff S - 4XL

Style: Size:

Colours: Fabric:

Charcoal, Lilac 60% Cotton 37% Polyester 3% Spandex







FEMALE Style: Size:

EASY FIT
3033S34 - Short Sleeve S - 4XL MALE Style: Size:

Colour: Fabric:

Blue 100% Breathable Cool Dry Polyester





Climate Smart is made from a breathable wicking polyester that has tiny pores, allowing air in and moisture out. The special cross-section picks up moisture and carries it away from the body, so you stay cool and dry all day. The unique high-end quality of the fabric combined with the vibrant colour palette, allows Climate Smart to suit any workplace requirements.





SEMI FIT 6301S19 - Short Sleeve 6301Q19 - 3/4 Sleeve 6 - 28 **FEMALE** Style: Size:

Colours:

Fabric:





FEMALE Style: Size:

Avocado, Black, Charcoal, Chilli, Dark Navy, Lavender, Melon, Mint, Ocean, Pepper, Periwinkle, Pink, Royal, Rust, Teal, White Colours:

Fabric: 100% Breathable Polyester





EASY FIT - DOUBLE ACTION BACK BLOUSE 6303V19 - Short Sleeve - V Cuff 6 - 28 FEMALE Style: Size:

Colours: Avocado, Charcoal, Lavender, Melon, Mint, Pepper, Periwinkle, Pink, Royal, Teal, White

100% Breathable Polyester Fabric:



-§68-





EASY FIT (100)
3030S19 - Short Sleeve
3030L19 - Long Sleeve - Black Only
S - 4XL MALE Style: Style:

Size:

Avocado, Black, Charcoal, Chilli, Dark Navy, Lavender, Melon, Mint, Ocean, Pepper, Periwinkle, Royal, Rust, Teal 100% Breathable Polyester Colours:

Fabric:





-8 **7**0-CORPORATE REFLECTION



CUSTOM MADE.

Corporate Reflection design and manufacture custom made garments and have an experienced in-house design team who can provide conceptual ideas for presentation to your customer. We can advise on fabrics and designs for various industries and are able to design custom fabrics or prints if required.

The combination of fit, functionality and style is the key to a unique design.

Minimum order quantity is strictly 100 per style/colour for the initial order. Please contact us to discuss your requirements.





CORPORATE REFLECTION 4 72




OUR SUPPLY CHAIN.

As individuals and as a community, we can all make a difference by insisting suppliers provide transparency of their supply chain.

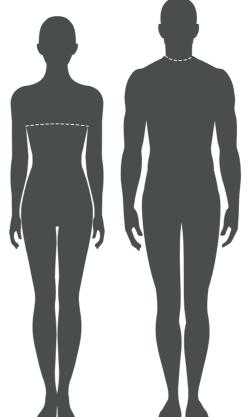
In 2012 we opened our own manufacturing company in Vietnam, where we now employ 250 staff, with intentions to expand. This ownership of our offshore manufacturing resource is a critical element in our strategic plan. It provides direct control over quality, lead time scheduling and manufacturing volumes. Corporate Reflection provides our customers with complete transparency of our manufacturing facility and confidence that we exceed both local and international labour standards.

We are fortunate to have such capable and motivated employees and we place the utmost importance on their health, safety and wellbeing in the workplace.



MEASUREMENT GUIDE.

STEP 1 - CHOOSE YOUR SIZE



Bust - Measure around the fullest part, keeping tape under arm and across the shoulder blades.

Neck - Measure around neck at top of collar keeping tape comfortably loose.

Female Blouse

| Body measurements in cr | | | | | | | | | | | n cms | |
|-------------------------|----|----|----|----|-----|-----|-----|-----|-----|-----|-------|-----|
| Size | 6 | 8 | 10 | 12 | 14 | 16 | 18 | 20 | 22 | 24 | 26 | 28 |
| Bust | 80 | 85 | 90 | 95 | 100 | 105 | 110 | 115 | 120 | 125 | 130 | 135 |

Male Shirt

| | ody measure | ements in cms | | | | | | |
|--|-------------|---------------|----|----|----|-----|-----|-----|
| | Size | S | M | L | XL | 2XL | 3XL | 4XL |
| | Collar | 39 | 41 | 42 | 44 | 46 | 47 | 49 |

Note - Size charts are body measurements. The garments will measure larger than the body for ease and comfort.

STEP 2 - CHOOSE YOUR FIT

Fitted

This style is shaped to the contour of the body, particularly fitted at the waist.

Semi Fit

This style is tailored, giving shape to the body without being fitted.

Easy Fit

This garment has extra ease for movement, falling free from the waist and hips.

For all detailed garment measurements please log onto our website www.corporatereflection.com.au.

All Corporate Reflection garments shown are subject to availability

Every effort is made to ensure accuracy of the information supplied. Should discrepencies occur, we apologise for any incon

Please note that because of limitations of the photgraphic and printing processes, garments may not be the exact same colour as shown in the catalogue

Images and designs in this catalogue cannot be reproduced without the express written consent of the publisher

