



OWL CROSS STITCH DISHCLOTH

**SCC0512-007589M** | June 9, 2021



#### **MATERIALS**

**Lily** Sugar'n Cream (2.5 oz/70.9 g; 120 yds/109 m)

Main Color (MC) Ecru (00004) 1 ball or 109 yds/100 m

Contrast A Wine (00015) 1 ball or 27 yds/25 m

1 ball or 66 yds/60 m **Contrast B** Country Red (01530)

**Contrast C** Tangerine (01699) 1 ball or 66 yds/60 m

Size U.S. G/6 (4 mm) crochet hook or size needed to obtain gauge. Yarn needle.





CROCHET I SKILL LEVEL: EASY

### **ABBREVIATIONS**

**Approx** = Approximately

Ch = Chain(s)

**Rep** = Repeat

Rnd(s) = Round(s)

**RS** = Right side

**Sc** = Single crochet

**SI st** = Slip stitch

**Sp** = Space

### **MEASUREMENT**

Approx 11" [28 cm] square.

## **GAUGE**

15 sc and 16 rows = 4'' [10 cm].

# **INSTRUCTIONS**

With MC, ch 42.

1st row: (RS). 1 sc in 2nd ch from hook. 1 sc in each ch to end of chain, 41 sc. Turn.

2nd row: Ch 1. 1 sc in each sc to end of row. Turn.

Rep 2nd row 40 times more. Fasten off.

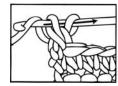
# **FINISHING**


Using cross st, embroider Chart on RS of Dishcloth (See Chart on page 2).

Edging: 1st rnd: With RS facing, join C with sl st in bottom left corner. Ch 1. 3 sc in same sp as sl st. Work 1 rnd of sc evenly around, having 3 sc in each corner. Join A with sl st to first sc. Break C.

**2nd rnd:** With A, ch 1. *Working from* **left** to right instead of from **right** to left as usual, work 1 reverse sc in each sc around. Fasten off.

## Reverse Sc



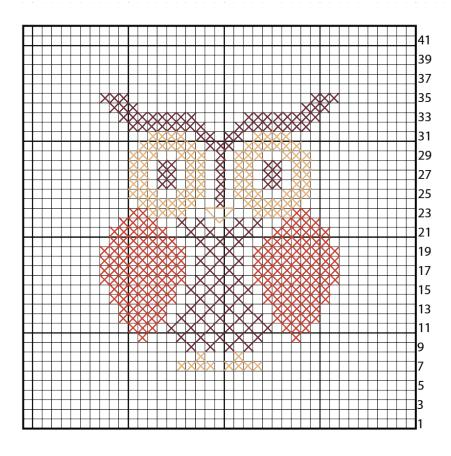






**OWL CROSS STITCH DISHCLOTH** 

**SCC0512-007589M** | June 9, 2021





Key

 $\boxtimes$  = Contrast A

■ Contrast B