


**APATONS** STRAIGHT LINES KNIT TANK

**PAK0130-036610M** | April 21, 2024



| M |        | - |       |       |    |
|---|--------|---|-------|-------|----|
|   | _      |   | 158 H | 7 A W |    |
|   | A 1 II | _ | N V   | / a 1 | ~4 |

|              |      | _   |     |     |       |       |       |
|--------------|------|-----|-----|-----|-------|-------|-------|
| Sizes        | XS/S | M   | L   | XL  | 2/3XL | 4/5XL |       |
| Sage (14013) | 3    | 3   | 3   | 4   | 4     | 4     | balls |
|              | 617  | 700 | 755 | 851 | 933   | 1084  | yds   |
|              | 565  | 640 | 690 | 778 | 853   | 991   | m     |

Size U.S. 6 (4 mm) Susan Bates® knitting needles or size needed to obtain gauge. Susan Bates® stitch markers. Susan Bates® stitch holder. Susan Bates® yarn needle.



Nicole Winer Designer





KNIT I SKILL LEVEL: INTERMEDIATE

## **ABBREVIATIONS**

**Approx** = Approximate(ly)

**Beg** = Begin(ing)

**Cont** = Continu(e)(ity)

**Dec** = Decrease

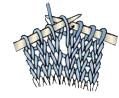
Inc = Increas(e)(ing)

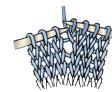
 $\mathbf{K} = Knit$ 

**K2tog** = Knit next 2 stitches

together

**M1** = Make 1 stitch by picking up horizontal loop lying before next stitch and knitting into back of loop.





**Pat** = Pattern

**Rem** = Remaining

Rep = Repeat

**RS** = Right side

**SI1Pwyf** = Slip next stitch purlwise, with yarn held in front of work.

**Ssk** = Slip next 2 stitches knitwise one at a time. Pass them back onto left-hand needle, then knit through back loops together

**St(s)** = Stitch(es)

**Tog** = Together

**WS** = Wrong side



**APATONS** STRAIGHT LINES KNIT TANK

**PAK0130-036610M** | April 21, 2024

## **SIZES**

## To fit chest measurement

XS/S 28-34" [71-86.5 cm]
M 36-38" [91.5-96.5 cm]
L 40-42" [101.5-106.5 cm]
XL 44-46" [112-117 cm]
2/3XL 48-54" [122-137 cm]
4/5XL 56-62" [142-157.5 cm]

#### **Finished chest**

XS/S 36" [91.5 cm]
M 40" [101.5 cm]
L 44" [112 cm]
XL 48" [122 cm]
2/3XL 56" [142 cm]
4/5XL 63" [160 cm]

## **GAUGE**

24 sts and 34 rows = 4" [10 cm] in garter stitch.

#### **INSTRUCTIONS**

The instructions are written for XS/S. If changes are necessary for larger sizes the instructions will be written XS/S (M-L-XL-2/3XL-4/5XL). Numbers for each size are shown in the same color throughout the pattern. When only one number is given in black, it applies to all sizes.

#### **FRONT**

\*\*Cast on **69** (**79-89-99-129- 149**) sts.

**1st row:** (WS). K2. M1. K2. \*Sl1Pwyf. K4. Rep from \* to last 5 sts. Sl1Pwyf. K2. M1. K2. **71** (81-91-101-131-151) sts.

**2nd row:** (RS). K2. M1. Knit to last 2 sts. M1. K2. **73** (83-93-103-133-153) sts.

**3rd row:** K2. M1. K4. \*Sl1Pwyf. K4. Rep from \* to last 7 sts. Sl1Pwyf. K4. M1. K2. **75** (85-95-105-135-155) sts.

**4th row:** K2. M1. Knit to last 2 sts. M1. K2. **77** (87-97-107-137-157) sts.

**5th row:** K2. M1. K1. \*Sl1Pwyf. K4. Rep from \* to last 4 sts. Sl1Pwyf. K1. M1. K2. **79** (89-99-109-139-159) sts.

**6th row:** K2. M1. Knit to last 2 sts. M1. K2. **81** (91-101-111-141-161) sts.

**7th row:** K2. M1. K3. \*Sl1Pwyf. K4. Rep from \* to last 6 sts. Sl1Pwyf. K3. M1. K2. **83** (93-103-113-143-163) sts.

**8th row:** K2. M1. Knit to last 2 sts. M1. K2. **85** (95-105-115-145-165) sts.

**9th row:** K2. M1. \*Sl1Pwyf. K4. Rep from \* to last 3 sts. Sl1Pwyf. M1. K2. **87** (97-107-117-147-167) sts.

**10th row:** K2. M1. Knit to last 2 sts. M1. K2. **89** (99-109-119-149-169) sts.

**11th row:** K2. M1. K2. \*Sl1Pwyf. K4. Rep from \* to last 5 sts. Sl1Pwyf. K2. M1. K2. **91** (101-111-121-151-171) sts.

**12th row:** K2. M1. Knit to last 2 sts. M1. K2. **93** (**103-113-123-153-173**) sts.

Cont as established, inc 1 st at each end of every row, taking increased sts into pat, until there are **109** (119-139-149-169-189) sts, ending on a RS row.

Place markers at each end of last row.

Proceed in pat as follows:

**1st row:** (WS). \*K4. SI1Pwyf. Rep from \* to last 4 sts. K4.

**2nd row:** Knit.

Rep last 2 rows for pat until work from marked row measures 10 (10-10-11-11-12)" [25.5 (25.5-25.5-28-28-30.5) cm], ending on a WS row.\*\*

**Armhole shaping:** Keeping cont of pat, cast off **6** (8-8-6-9-11) sts beg next **2** (2-2-4-4-4) rows. **97** (103-123-125-133-145) sts.

**Next row:** (RS). K2. ssk. Knit to last 4 sts. K2tog. K2. **95** (101-121-123-131-143) sts.

**Next row:** K2. K2tog. Pat to last 4 sts. ssk. K2. **93** (**99**-11**9**-121-129-141) sts.

**Divide for Left Front neck shaping: 1st row:** K2. ssk. K**38** (**41**-**51-52-56-62**). K2tog. K2 (neck edge). **Turn. 44** (**47-57-58-62-68**) sts for Left Front.

Leave rem **47** (**50-60-61-65-71**) sts on st holder for Right Front.

**Size XS/S only: 2nd row:** (WS). K4. Pat to last 4 sts. K4.

**3rd row:** K2. ssk. Knit to last 4 sts. K2tog. K2. 42 sts.

Rep last 2 rows 8 times more. 26 sts.

**Next row:** (WS). K4. Pat to last 4 sts. K4.

**Next row:** Knit to last 4 sts. K2tog. K2.

Rep last 2 rows 13 times more. 12 sts.

Knit 2 rows.

Cast off knitwise.



## **APATONS** STRAIGHT LINES KNIT TANK

**PAK0130-036610M** | April 21, 2024

Sizes M, L, XL, 2/3XL and 4/5XL only: 2nd row: (WS). K4. Pat to last 4 sts. ssk. K2.

**3rd row:** K2. ssk. Knit to last 4 sts. K2tog. K2.

Rep last 2 rows (1-5-5-5) time(s) more. (41-39-40-44-50) sts.

**Next row:** (WS). K4. Pat to last 4 sts. K4.

**Next row:** K2. ssk. Knit to last 4 sts. K2tog. K2.

Rep last 2 rows (**7-6-4-5-9**) times more. (**25-25-30-32-30**) sts.

**Next row:** (WS). K4. Pat to last 4 sts. K4.

**Next row:** Knit to last 4 sts. K2tog. K2.

Rep last 2 rows (12-10-13-13-11) times more. (12-14-16-18-18) sts. Knit 2 rows.

Cast off knitwise.

All sizes: Right Front neck shaping: 1st row: (RS). Join yarn to rem 47 (50-60-61-65-71) sts on st holder. Cast off first (center) st. K2 (including st on needle after cast off). ssk. Knit to last 4 sts. K2tog. K2. 44 (47-57-58-62-68) sts.

**Size XS/S only: 2nd row:** (WS). K4. Pat to last 4 sts. K4.

**3rd row:** K2. ssk. Knit to last 4 sts. K2tog. K2. 42 sts.

Rep last 2 rows 8 times more. 26 sts.

**Next row:** (WS). K4. Pat to last 4 sts. K4.

**Next row:** K2. ssk. Knit to end of row. Rep last 2 rows 13 times more. 12 sts.

Knit 2 rows.

Cast off knitwise.

Sizes M, L, XL, 2/3XL and 4/5XL only: 2nd row: (WS). K2. K2tog. Pat to last 4 sts. K4.

**3rd row:** K2. ssk. Knit to last 4 sts. K2tog. K2.

Rep last 2 rows (1-5-5-5) time(s) more. (41-39-40-44-50) sts.

**Next row:** (WS). K4. Pat to last 4 sts. K4.

**Next row:** K2. ssk. Knit to last 4 sts. K2tog. K2.

Rep last 2 rows (7-6-4-5-9) times more. (25-25-30-32-30) sts.

**Next row:** (WS). K4. Pat to last 4 sts. K4.

**Next row:** K2. ssk. Knit to end of row.

Rep last 2 rows (12-10-13-13-11) times more. (12-14-16-18-18) sts. Knit 2 rows.

Cast off knitwise.

#### **BACK**

Work from \*\* to \*\* as given for Front.

**Armhole Shaping:** Keeping cont of pat, cast off **6** (8-8-6-9-11) sts beg next **2** (2-2-4-4-4) rows. **97** (103-123-125-133-145) sts.

**Next row:** (RS). K2. ssk. Knit to last 4 sts. K2tog. K2. **95** (101-121-123-131-143) sts.

**Next row:** K2. ssk. Pat to last 4 sts. K2tog. K2. **93** (**99-119-121-129-141**) sts.

Size XS/S only: 1st row: K2. ssk. Knit to last 4 sts. K2tog. K2. 91 sts. 2nd row: K4. Pat to last 4 sts. K4. Keeping cont of pat, rep last 2 rows 9 times more. 73 sts.

Sizes M, L, XL, 2/3XL and 4/5XL only: 1st row: K2. ssk. Knit to last 4 sts. K2tog. K2.

**2nd row:** K2. K2tog. Pat to last 4 sts. ssk. K2.

Keeping cont of pat, rep last 2 rows (2-6-6-6-6) times more. (87-91-93-101-113) sts.

**Next row:** K4. Pat to last 4 sts. K4. **Next row:** K2. ssk. Knit to last 4 sts. K2tog. K2.

Rep last 2 rows (7-6-4-5-9) times more. (71-77-83-89-93) sts.

**All sizes:** Work even in pat on rem **73** (**71-77-83-89-93**) sts until armhole measures approx **4½** (**5-5-5-5-5½**)" [**11.5** (**12.5-12.5-12.5-12.5-14**) cm], ending on a WS row.

Back neck shaping: 1st row: (RS). K19 (19-21-26-28-28). K2tog. Turn. Leave rem sts unworked. 20 (20-21-27-29-29) sts.

**2nd row:** K2tog. Pat to end of row. **3rd row:** Knit to last 2 sts. K2tog. Rep last 2 rows **2** (2-2-1-1-1) time(s) more. **14** (14-15-23-25-25) sts.

Dec 1 st at neck edge only every RS row to 12 (12-14-16-18-18) sts. Knit 2 rows.

Cast off knitwise.



# **Patons** straight lines knit tank

**PAK0130-036610M** | April 21, 2024

With RS facing, cast off next **31** (29-31-27-29-33) sts.

1st row: ssk. Knit to end of row. 2nd row: Pat to last 2 sts. ssk. Rep last 2 rows 2 (2-2-1-1-1) time(s) more. 14 (14-15-23-25-25) sts.

Dec 1 st at neck edge only every RS row to 12 (12-14-16-18-18) sts. Knit 2 rows.
Cast off knitwise.

### **FINISHING**

Sew shoulder seams. Sew side seams to markers.

