

PATONS® GRACE™ SUNNY DAYS TANK (TO KNIT)

SIZES

To fit bust measurement

Extra-Small/Small	28-34" [71-86.5 cm]
Medium	36-38" [91.5-96.5 cm]
Large	40-42" [101.5-106.5cm]
Extra-Large	44-46" [112-117 cm]
2/3 X-Large	48-54" [122-137 cm]
4/5 X-Large	56-62" [142-157.5 cm

Finished bust

Extra-Small/Small	36" [91.5 cm]			
Medium	40" [101.5 cm]			
Large	44" [112 cm]			
Extra-Large	48" [122 cm]			
2/3 X-Large	56" [142 cm]			
4/5 X-Large	64" [162.5 cm]			

MATERIALS

Patons® Grace™ (50 g/1.75 oz; 125 m/136 yds)						
Sizes XS/S	SM	L,	XL	2/3X	L 4/5XL	
Sunkissed (62622) 5	6	6	7	8	10 balls	

Sizes 3.5 mm (U.S. 4) and 3.75 mm (U.S. 5) knitting needles or size needed to obtain tension. 2 stitch holders.

TENSION

24 sts and 32 rows = 4" [10 cm] in stocking st with larger needles.

STITCH GLOSSARY

www.patonsyarns.com/abbreviations

Alt = Alternate(ing) Approx = Approximate(ly) Beg = Begin(ing) Cont = Continue(ity) **Dec** = Decrease(ing) K = Knit **K2tog** = Knit next 2 stitches together **P2tog** = Purl next 2 stitches together P2togtbl = Purl next 2 stitches together through back loops Pat = Pattern

Psso = Pass slipped stitch over Rep = Repeat RS = Right side SI1 = Slip next stitch knitwise Ssk = Slip next 2 stitches knitwise one at a time. Pass them back onto lefthand needle, then knit through back loops together. St(s) = Stitch(es) WS = Wrong side Yo = Yarn over

INSTRUCTIONS

The instructions are written for smallest size. If changes are necessary for larger sizes the instructions will be written thus (). Numbers for each size are shown in the same color throughout the pattern. When only one number is given in black, it applies to all sizes.

Lace Panel Pat I (worked over 15 sts). (See chart on page 2).

1st row: K4. K2tog. (K1. yo) twice. K1. ssk. K4. **2nd and alt rows:** Purl.

3rd row: K3. K2tog. K1. yo. K3. yo. K1. ssk. K3. **5th row:** K2. K2tog. K1. yo. K5. yo. K1. ssk. K2. **7th row:** K1. K2tog. K1. yo. K7. yo. K1. ssk. K1. **8th row:** Purl.

These 8 rows form Lace Panel Pat I. Lace Panel Pat II (worked over 15 sts). 1st row: K1. K2tog. K1. yo. K2. K2tog. yo. K3. yo. K1. ssk. K1.

2nd and alt rows: Purl.

3rd row: K4. K2tog. (K1. yo) twice. K1. ssk. K4. **5th row:** K3. K2tog. K1. yo. K3. yo. K1. ssk. K3. **7th row:** K2. K2tog. K1. yo. K5. yo. K1. ssk. K2. **9th row:** K1. K2tog. K1. yo. K2. K2tog. yo. K3. yo. K1. ssk. K1.

11th row: K3. yo. ssk. K1. yo. Sl1. K2tog. psso. yo. K1. K2tog. yo. K3.

13th row: K4. yo. ssk. K2tog. yo. K1. K2tog. yo. K4.

15th row: K5. yo. ssk. K1. K2tog. yo. K5. **17th row:** K6. yo. Sl1. K2tog. psso. yo. K6. **18th row:** Purl.

These 18 rows form Lace Panel Pat II.

BACK

With smaller needles, cast on **108 (124-132-143-169-192) sts.

Knit 5 rows (garter st), noting first row is WS.

Change to larger needles and proceed in pat as follows:

1st row: (RS). K9 (2-6-4-2-6). Work 1st row of Lace Panel Pat I 6 (8-8-9-11-12) times. K9 (2-6-4-2-6).

2nd row: P9 (2-6-4-2-6). Work 2nd row of Lace Panel Pat I 6 (8-8-9-11-12) times. P9 (2-6-4-2-6). Lace Panel Pat I is now in position.

Cont as established until work from beg measures approx **7** (**7-8-8-9-9**)" [**18** (**18-20.5-20.5-23-23**) cm], ending on a 6th row of Lace Panel Pat I.

Next row: (RS). K9 (2-6-4-2-6). Work 1st row of Lace Panel Pat II 6 (8-8-9-11-12) times. K9 (2-6-4-2-6).

2nd row: P9 (2-6-4-2-6). Work 2nd row of Lace Panel Pat II 6 (8-8-9-11-12) times. P9 (2-6-4-2-6). Lace Panel Pat II is now in position.

Cont even until 18th row of Lace Panel Pat II is complete.

Cont even in stocking st until work piece from beg measures **14** (**14-14-15-15-15**)" [**35.5** (**35.5-35.5-38-38-38**) cm], ending on a purl row.

Shape armholes: Cast off 5 (6-6-7-8-9) sts beg of next 2 (2-2-2-4-4) rows. 98 (112-120-129-137-156) sts.**

Sizes XL, 2/3XL and 4/5XL only: 1st row: K1. K2tog. Knit to last 3 sts. ssk. K1.

2nd row: P1. P2togtbl. Purl to last 3 sts. P2tog. P1.

Rep last 2 rows (1-2-8) time(s) more. (121-125-120) sts.

All sizes: 1st row: K1. K2tog. Knit to last 3 sts. ssk. K1.

2nd row: Purl.

Rep last 2 rows **3** (6-9-8-8-5) times more. **90** (98-100-103-107-108) sts.

Cont even until armhole measures **6** (6¹/₂-6¹/₂-**7**-**7**-**7**/₂)" [**15** (16.5-16.5-18-18-19) cm], ending with a purl row.

Shape neck: Next row: K21 (24-24-25-26-26) (neck edge). Turn. Leave rem sts on a st holder. Dec 1 st at neck edge on next 6 rows. 15 (18-18-19-20-20) sts.

Cont even until armhole measures **7**¹/₂ (8-8-**8**¹/₂-**8**¹/₂-**9**)" [**19** (20.5-20.5-21.5-21.5-23) cm], ending with a purl row.

Shape shoulder: Cast off **7** (9-9-9-10-10) sts beg of next row. Purl 1 row. Cast off rem **8** (9-9-10-10-10) sts.





With RS facing, slip next **48** (50-52-53-55-56) sts onto st holder. Join yarn to rem sts and knit to end of row.

Dec 1 st at neck edge on next 6 rows. **15** (18-18-19-20-20) sts.

Cont even until armhole measures **7½** (8-8-**8½-8½-9)**" [**19** (20.5-20.5-21.5-21.5-23) cm], ending with a knit row.

Shape shoulder: Cast off **7** (9-9-9-10-10) sts beg of next row. Knit 1 row. Cast off rem **8** (9-9-10-10-10) sts.

FRONT

Work from ** to ** as given for Back.

Sizes XS/S, M and L only: 1st row: K1. K2tog. Knit to last 3 sts. ssk. K1. 2nd row: Purl. Rep last 2 rows 3 (6-4) times more. 90 (98-110) sts.

Sizes XS/S and M only:

Shape neck: 1st row: (RS). K25 (28). Turn. Leave rem sts on a st holder. Dec 1 st at neck edge on next 6 rows, then

every alt row 4 times more. **15** (18) sts.

Sizes XL, 2/3XL and 4/5XL only: 1st row: K1. K2tog. Knit to last 3 sts. ssk. K1.

2nd row: P1. P2togtbl. Purl to last 3 sts. P2tog. P1.

Rep last 2 rows (1-2-8) time(s) more. (121-125-120) sts.

Sizes XL and 2/3XL only: Next row: K1. K2tog. Knit to last 3 sts. ssk. K1.

2nd row: Purl.

Rep last 2 rows (2-3) times more. (115-117) sts. Sizes L, XL, 2/3XL and 4/5XL only: Shape neck: 1st row: (RS). K1. K2tog. K(30-31-32-33). Turn. Leave rem sts on a st holder.

Dec 1 st at armhole edge every alt row (4-5-4-5) times more, AT SAME TIME, dec 1 st at neck edge on next 6 rows, then every following alt row 4 times more. (18-18-20-20) sts.

 Shape shoulder: Cast off 7 (9-9-9-10-10) sts
 23¹/2

 beg of next row. Purl 1 row. Cast off rem 8 (9 23¹/2

 9-9-10-10) sts.
 24

With RS facing, slip next **40** (**42-44-47-47-48**) sts onto a st holder. Join yarn to rem **25** (**28-32-33-34-35**) sts and proceed as follows: Sizes XS/S and M only: Dec 1 st at neck edge on next 6 rows, then every following alt row 4 times more. 15 (18) sts.

Sizes L, XL, 2/3XL and 4/5XL only: Dec 1 st at armhole edge every alt row (4-5-4-5) times more, AT SAME TIME, dec 1 st at neck edge on next 6 rows, then every following alt row 4 times more. (18-19-20-20) sts.

All sizes: Cont even until armhole measures 7½ (8-8-8½-8½-9)" [19 (20.5-20.5-21.5-21.5-23) cm], ending with a knit row.

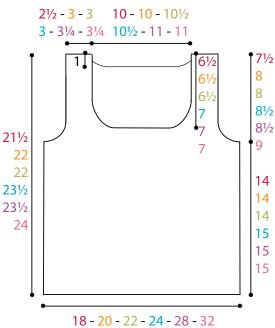
Shape shoulder: Cast off **7** (9-9-9-10-10) sts beg of next row. Knit 1 row. Cast off rem **8** (9-9-10-10-10) sts.

FINISHING

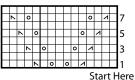
Sew right shoulder seam.

Neckband: With RS facing and smaller needles, pick up and knit 31 (31-31-34-34-34) sts down left front neck edge. K40 (42-44-47-47-48) from Front st holder. Pick up and knit 31 (31-31-34-34-34) sts up right front neck edge and 8 sts down right back neck edge. K48 (50-52-53-55-56) from Back st holder, dec 3 sts evenly across. Pick up and knit 8 sts up left back neck edge. 163 (163-171-181-183-185) sts. Knit 2 rows. Cast off knitwise (WS). Sew left shoulder and neckband seam.


Armbands: With RS facing and smaller needles, pick up and knit **90** (96-96-102-108-108) sts evenly along armhole edge. Knit 2 rows. Cast off knitwise (WS). Sew side seams.



Lace Panel Pat I







Key

 \square = Knit on RS rows. Purl on WS rows.

- = yo
- ☑ = K2tog
- = SI1. K2tog. psso.= ssk



UNNY DAYS TANK 2 of 2

≜Patons Gr<u>ace</u>

...*a part of your life.* P.O. Box 40, Listowel ON N4W <u>3H3</u>