

APATONS LOVELY FLORAL KNIT HAT

PAK0116-035241M | August 26, 2023



MATERIALS

Patons® Highland Bulky™ (3.5 oz/100 g; 83 yds/76 m)

Main Color (MC) Harbor (13011)

1 ball or 70 yds/ 64 m

Anchor® Tapestry Wool (10 meters/skein)

Contrast A 9632

Contrast B 8022

Contrast C 9198

Contrast D 9204

Sizes U.S. 10½ (6.5 mm) and U.S. 11 (8 mm) Susan Bates[®] circular knitting needle 16" [40.5 cm] long. Set of 4 size U.S. 11 (8 mm) Susan Bates® double-pointed knitting needles or size needed to obtain gauge. Susan Bates® stitch marker. Anchor® tapestry needle.



Emily Berney Designer





ABBREVIATIONS

Alt = Alternate

Beg = Begin(ning)

 $\mathbf{K} = Knit$

K2tog = Knit next 2 stitches

together

Pat = Pattern

 $\mathbf{P} = Purl$

Rem = Remaining

Rep = Repeat

Rnd(s) = Round(s)

Ssk = Slip next 2 stitches knitwise one at a time. Pass them back onto left-hand needle, then knit through back loops together

St(s) = Stitch(es)

WS = Wrong side

SIZE

One size to fit Adult

GAUGE

11 sts and 14 rows = 4" [10 cm] with larger needles in stocking st.

INSTRUCTIONS

Ribbing: With smaller circular needle and MC, cast on 56 sts. Join in rnd, placing marker on first st.

1st rnd: *K1. P1. Rep from * around.

Rep last rnd until work from beg measures 2" [5 cm].

Change to larger circular needle. Knit in rnds until work from beg measures 7½" [19 cm].



♣ Patons° LOVELY FLORAL KNIT HAT

PAK0116-035241M | August 26, 2023

Change to set of double-pointed needles.

Shape top: 1st rnd: *K2tog. K10. ssk. Rep from * around. 48 sts.

2nd and alt rnds: Knit.

3rd rnd: *K2tog. K8. ssk. Rep from

* around. 40 sts.

5th rnd: *K2tog. K6. ssk. Rep from

* around, 32 sts.

7th rnd: *K2tog. K4. ssk. Rep from

* around, 24 sts.

9th rnd: *K2tog. K2. ssk. Rep from

* around. 16 sts.

10th rnd: *K2tog. Rep from *

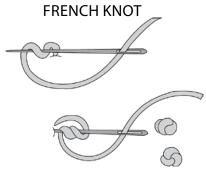
around. 8 sts.

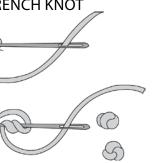
Break yarn leaving a long end. Thread end through rem sts and

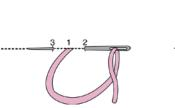
fasten securely.

Use Embroidery Diagram to embroider floral motif on Hat.

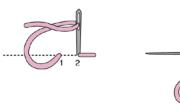








BACK STITCH





LAZY DAISY STITCH

