

spark your inspiration!

CARON[®] LONG AND LACY KNIT JACKET



MATERIALS

Caron [®] Simply Soft [®] (6 oz/170.1 g; 315 yds/288 m)							
Sizes	XS/S	Μ	L	XL	2/3XL	4/5XL	
Light Country Blue (9709)	5	6	6	7	8	9	balls
Size U.S. 7 [4.5 mm] Susan Bates [®] knitting needles or sizes needed to							

obtain gauge. Susan Bates® yarn needle.



KNIT I SKILL LEVEL: INTERMEDIATE

ABBREVIATIONS

Alt = Alternate(ing) Beg = Beginning Cont = Continue(ity) K = Knit K2tog = Knit next 2 stitches together Pat = Pattern Psso = Pass slipped stitch over Rem = Remaining Rep = Repeat Rnd(s) = Round(s)

SIZES

To fit bust measurementXS/S28-34" [71-86.5 cm]M36-38" [91.5-96.5 cm]L40-42" [101.5-106.5 cm]XL44-46" [112-117 cm]2/3XL48-54" [122-137 cm]4/5XL56-62 [142-157.5 cm]

Finished bust measurement

XS/S	36" [91.5 cm]
Μ	40" [101.5 cm]
L .	44" [112 cm]
XL	48" [122 cm]
2/3XL	56" [142 cm]
4/5XL	64" [162.5 cm]

RS = Right side SI st = Slip stitch SI1 = Slip next stitch knitwise Ssk = Slip next 2 stitches knitwise one at a time. Pass them back onto left-hand needle, then knit through back loops together St(s) = Stitch(es) WS = Wrong side Yo = Yarn over

GAUGE

17 sts and 24 rows = 4" [10 cm] in pat.

INSTRUCTIONS

The instructions are written for smallest size. If changes are necessary for larger sizes the instructions will be written XS/S (M-L-XL-2/3XL-4/5XL). Numbers for each size are shown in the same color throughout the pattern. When only one number is given in black, it applies to all sizes.

Note: Back, Fronts and Sleeves are worked from top edge down.

Yarnspirations

spark your inspiration!

CARON LONG AND LACY KNIT JACKET

BACK

See chart on page 4.

Beg from top edge, cast on 79 (79-94-94-124-139) sts.

Proceed in Lace Pat A (multiple of 15 sts + 4) as follows:

1st row: (RS). K2 (selvedge sts). *K4. K2tog. (K1. yo) twice. K1. ssk. K4. Rep from *, ending with K2 (selvedae sts).

2nd and alt rows: Purl.

3rd row: K2. *K3. K2tog. K1. yo. K3. yo. K1. ssk. K3. Rep from *, ending with K2.

5th row: K2. *K2. K2tog. K1. yo. K5. yo. K1. ssk. K2. Rep from *, ending with K2.

7th row: K2. *K1. K2tog. K1. yo. K7. yo. K1. ssk. K1. Rep from *, ending with K2.

9th row: K2. *K4. K2tog. (K1. yo) twice. K1. ssk. K4. Rep from *, ending with K2.

11th row: K2. *K3. K2tog. K1. yo. K3. yo. K1. ssk. K3. Rep from *, ending with K2.

13th row: K2. *K2. K2tog. K1. yo. K5. yo. K1. ssk. K2. Rep from *, ending with K2.

15th row: K2. *K1. K2tog. K1. yo. K7. yo. K1. ssk. K1. Rep from *, ending with K2.

16th row: Purl.

Rep last 16 rows for Lace Pat A 9 (9-9-9-9-10) times more.

Proceed in Lace Pat B as follows:

1st row: (RS). K2 (selvedge sts). *K4. K2tog. (K1. yo) twice. K1. ssk. K4. Rep from *, ending with K2 (selvedge sts).

2nd and alt rows: Purl.

3rd row: K2. *K3. K2tog. K1. yo. K3. yo. K1. ssk. K3. Rep from *, ending with K2.

5th row: K2. *K2. K2tog. K1. yo. K5. yo. K1. ssk. K2. Rep from *, ending with K2.

7th row: K2. *K1. K2tog. K1. yo. K2. K2tog. yo. K3. yo. K1. ssk. K1. Rep from *, ending with K2.

9th row: K2. *K4. K2tog. (K1. yo) twice. K1. ssk. K4. Rep from *, ending with K2.

11th row: K2. *K3. K2tog. K1. yo. K3. yo. K1. ssk. K3. Rep from *, ending with K2.

13th row: K2. *K2. K2tog. K1. yo. K5. yo. K1. ssk. K2. Rep from *, ending with K2.

15th row: K2. *K1. K2tog. K1. yo. K2. K2tog. yo. K3. yo. K1. ssk. K1. Rep from *, ending with K2.

17th row: K2. *K3. yo. K2tog. K1. yo. Proceed in Lace Pat B as follows: SI1. K2tog. psso. yo. K1. ssk. yo. K3. Rep from *, ending with K2. **19th row:** K2. *K4. yo. K2tog. ssk. yo. K1. ssk. yo. K4. Rep from *, ending with K2.

21st row: K2. *K5. yo. K2toq. K1. ssk. 2nd to 24th rows: Cont as yo. K5. Rep from *, ending with K2. **23rd row:** K2. *K6. yo. Sl1. K2tog. psso. yo. K6. Rep from *, ending with K2.

24th row: Purl.

Knit 3 rows (garter st). Cast off LEFT FRONT knitwise (WS).

RIGHT FRONT

See chart on page 4. Beg from top edge, cast on 42 (57- Proceed in Lace Pat A as follows: 57-57-72-87) sts.

Proceed in Lace Pat A as follows: **1st row:** (RS). K2. Beg with 8th st of Lace Pat A (refer to chart), then cont working Lace Pat A to last 2 sts. K2. Note: This will make 2¹/₂ reps of Lace Pat A across row.

2nd to 16th rows: Cont as established until 16 rows of Lace Pat A have been completed. Rep last 16 rows for Lace Pat A 9 (9-9-9-9-10) times more.

1st row: (RS). K2. Beg with st 8 of Lace Pat B (refer to chart on page 4), then cont working Lace Pat B to last 2 sts. K2. **Note**: This will make 2¹/₂reps of Lace Pat B across row. established until 24 rows of Lace Pat B have been completed. Knit 3 rows (garter st). Cast off knitwise (WS).

See chart on page 4. Beg from top edge, cast on 42 (57-57-57-72-87) sts.

1st row: (RS). K2. Work in Lace Pat A to last 10 sts, then work first 8 sts of Lace Pat A. K2. **Note**: This will make 2¹/₂ reps of Lace Pat A across row. 2nd to 16th rows: Cont as established until 16 rows of Lace Pat A have been completed. Rep last 16 rows for Lace Pat A 9 (9-9-9-9-10) times more.

Proceed in Lace Pat B as follows: **1st row:** (RS). K2. Work in Lace Pat B across to last 10 sts, then work first 8 sts of Lace Pat B. K2. Note: This will make 2¹/₂ reps of Lace Pat B across row.



CARON LONG AND LACY KNIT JACKET

2nd to 24th rows: Cont as established until 24 rows of Lace Pat B have been completed. Knit 3 rows (garter st). Cast off knitwise (WS).

SLEEVES

Beg with top edge, cast on 64 (64-79-79-79-94) sts.

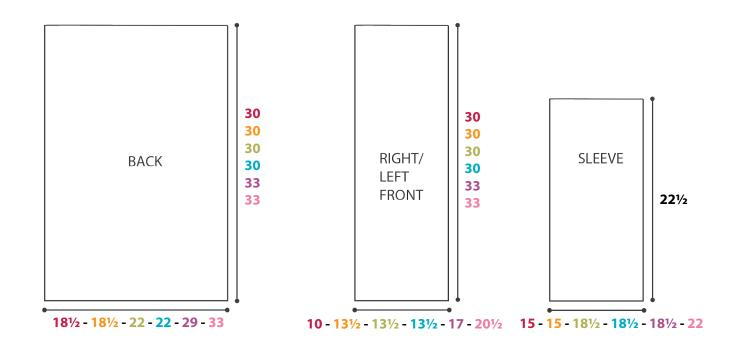
Work 1st to 16th rows of Lace Pat A as given for Back, maintaining 2 selvedge sts on each end of every row 6 (6-7-7-7-7) times, ending at 8th (8th-16th-16th-16th) row.

Work 1st to 24th rows of Lace Pat B as given for Back, maintaining 2 selvedge sts on each end of every row twice.

Knit 3 rows (garter st). Cast off knitwise (WS).

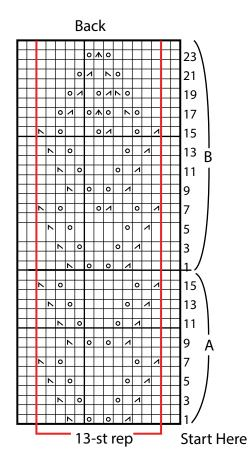
FINISHING

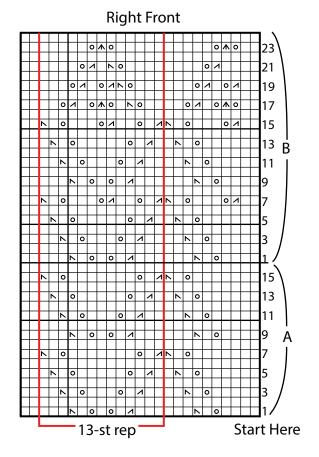
Sew shoulder seams. Sew Sleeves in place. Sew side and Sleeve seams.

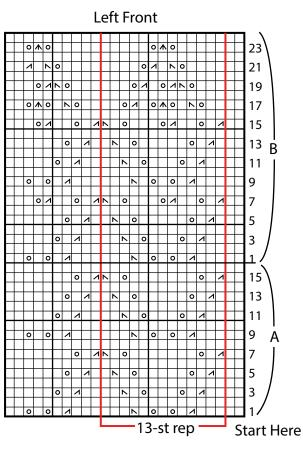


Yarnspirations™ spark your inspiration!

CARON® LONG AND LACY KNIT JACKET







Key

 \Box = Knit on RS rows. Purl on WS rows.

- $\square = K2tog$
- ⊾ = ssk
- \blacksquare = SI1. K2tog. psso.
- o = yo