

CARON CROCHET ALPINE STITCH BLANKET

CAC0502-034815M | June 19, 2023



MATERIALS

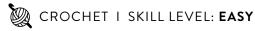
Caron[®] **Jumbo Ombre**[™] (12 oz/340 g; 595 yds/544 m)

Lake Mist (19013)

4 balls or 2319 yds/2120 m

Size U.S. J/10 [6 mm] Susan Bates® Silvalume crochet hook **or size needed to obtain gauge.** Susan Bates® yarn needle.





ABBREVIATIONS

Approx = Approximately

Beg = Begin(ning)

Ch = Chain(s)

Dc = Double crochet

Pat = Pattern

Rem = Remain(s)(ing)

Rep = Repeat(s)

Rnd(s) = Round(s)

RS = Right side

Sc = Single crochet

SI st = Slip stitch

St(s) = Stitch(es)

Tog = Together

Trfp = (Yoh) twice and draw up a loop around post of next stitch at front of work, inserting hook from right to left. (Yoh and draw through 2 loops on hook) 3 times.

Yoh = Yarn over hook

MEASUREMENTS

Approx $48\frac{1}{2}$ " x 56" [123 x 142 cm], excluding fringe.

GAUGE

11 sts and 10 rows = 4" [10 cm] in pat.

INSTRUCTIONS

Notes:

- Ch 3 at beg of rows counts as dc throughout.
- Always skip sc above any dc that trfp is worked around.

Ch 134.

(See Diagram on page 2)

1st row: (RS). 1 sc in 2nd ch from hook. 1 sc in each ch to end of chain. Turn. 133 sc.

2nd row: Ch 1. 1 sc in each st to end of row. Turn.

3rd row: Ch 3. *1 trfp around sc below next sc. 1 dc in next sc. Rep from * to end of row. Turn.

4th row: Ch 1. 1 sc in each st to end of row. Turn.

5th row: Ch 3. 1 dc in next sc. *1 trfp around dc below next sc. 1 dc in next sc. Rep from * until 1 st rem. 1 dc in last st. Turn.

6th row: As 4th row.



CARON® CROCHET A

CROCHET ALPINE STITCH BLANKET

CAC0502-034815M | June 19, 2023

7th row: Ch 3. *1 trfp around dc below next sc. 1 dc in next sc. Rep from * to end of row. Turn.

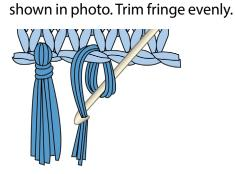
Rep 4th to 7th rows for pat until Blanket measures approx 56" [142 cm], ending on a 4th or 6th row of pat.

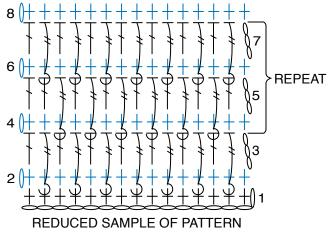
Do not fasten off.

EDGING

1st rnd: Ch 1. (1 sc in each st to end of row. Work 3 sc in corner. Work sc evenly along edge to next corner. 3 sc in corner) twice. Join with sl st to first sc. Fasten off.

Fringe: Cut lengths of yarn 15" [38 cm] long. Taking 4 strands tog, knot into fringe evenly across top and bottom edges of Blanket as





STITCH KEY

= chain (ch)

= single crochet (sc)

= double crochet (dc)

= front post treble crochet (trfp)

