



MATERIALS

Bernat® Softee Chunky Tweeds™ (10.5 oz/300 g; 316 yds/289 m) Sizes XS/S XL 2/3XL 4/5XL

Soft Gray Tweed (11004) 3 5 balls

Sizes U.S. 10½ (6.5 mm) and U.S. 11 (8 mm) circular knitting needles 29" [73.5 cm] long. Set of 4 sizes U.S. 10½ (6.5 mm) and U.S. 11 (8 mm) double-pointed knitting needles or sizes needed to obtain gauge. Cable needle, 2 stitch markers, Stitch holder, 6 buttons,





KNIT I SKILL LEVEL: INTERMEDIATE

ABBREVIATIONS

Approx = Approximately

Beg = Begin(ning)

C6B = Slip next 3 stitches onto cable needle and leave at back of work. K3, then K3 from cable needle

C6F = Slip next 3 stitches onto cable needle and leave at front of work. K3, then K3 from cable needle

Cont = Continue(ity)

K = Knit

K2tog = Knit next 2 stitches together M1L = Make 1 stitch by picking up horizontal loop lying before next stitch from front to back and knitting into back of loop.

M1R = Make 1 stitch by picking up horizontal loop lying before next stitch from back to front and knitting into front of loop

 $\mathbf{P} = Purl$

Pat = Pattern

P2tog = Purl next 2 stitches together

P2togtbl = Purl next 2 stitches together through back loops

PM = Place marker

Rem = Remain(ing)

Rep = Repeat

Rnd(s) = Round(s)

RS = Right side

SM = Slip marker

Ssk = Slip next 2 sitches one at a time. Pass them back onto left-hand needle, then knit through the back loops together.

St(s) = Stitch(es)

WS = Wrong side

Yo = Yarn over

SIZES

To fit bust measurement

XS/S 28-34" [71-86.5 cm] 36-38" [91.5-96.5 cm] M L 40-42" [101.5-106.5 cm] XL 44-46" [112-117 cm] 2/3XL 48-54" [122-137 cm] 4/5XL 56-62" [142-157.5 cm]

Finished bust measurement

XS/S [94 cm] 41½" [105.5 cm] M [117 cm] XL [124.5 cm] 57½" [146 cm] 2/3XL 4/5XL [157.5 cm]



GAUGE

11 sts and 14 rows = 4" [10 cm] in stocking st on larger needles.

INSTRUCTIONS

The instructions are written for smallest size. If changes are necessary for larger size(s) the instructions will be written thus (). Numbers for each size are shown in the same color throughout the pattern. When only one number is given in black, it applies to all sizes.

Right Cable Panel (worked over 8 sts). See chart on page 4.

1st row: P1. C6F. P1. **2nd row:** K1. P6. K1. **3rd row:** P1. K6. P1. **4th row:** As 2nd row.

5th to 8th rows: Rep 3rd and 4th

rows twice.

These 8 rows form Right

Cable Panel.

Left Cable Panel (worked over 8 sts). See chart on page 4.

1st row: P1. C6B. P1. **2nd row:** K1. P6. K1. **3rd row:** P1. K6. P1. **4th row:** As 2nd row.

5th to 8th rows: Rep 3rd and 4th

rows twice.

These 8 rows form Left Cable Panel.

Note: Body is worked in one piece to armholes. Sleeves are worked in the round until the cap shaping, then they are worked back and forth in rows to top.

BODY

With smaller circular needle, cast on **98** (110-122-130-154-166) sts.

1st row: (RS). K2. *P2. K2. Rep from * across.

2nd row: P2. *K2. P2. Rep from * across.

Rep last 2 rows (K2. P2) ribbing for 2½" [6.5 cm], ending on a WS row.

Change to larger circular needle and proceed as follows:

1st row: K9 (9-11-11-12-12). Work 1st row of Right Cable Panel across next 8 sts. Knit to last **17** (17-19-19-20-20) sts. Work 1st row of Left Cable Panel across next 8 sts. K9 (9-11-11-12-12).

2nd row: P9 (9-11-11-12-12). Work 2nd row of Left Cable Panel across next 8 sts. Purl to last 17 (17-19-19-20-20) sts. Work 2nd row of Right Cable Panel across next 8 sts. P9 (9-11-11-12-12). Cable Panels are now in position. Cont in pat, keeping cont of Cable Panels, until work from beg measures 18½" [42 cm], ending on a WS row.

Keeping cont of Cable Panels, begin front shaping:

1st row: (RS). K1. ssk. Pat to last 3 sts. K2tog. K1. **96** (108-120-128-152-164) sts.

2nd row: Work even in pat.

Divide for Right Front: 1st row: K1. ssk. Pat across next 18 (20-23-

24-28-29) sts. **Turn**. Leave rem sts on spare needle. **20** (22-25-26-30-31) sts for Right Front.

Next row: Work even in pat.

Sizes XS/S, M, L, XL only: 1st row: K1. ssk. Pat to last 3 sts. K2tog. K1. **18** (20-23-24) sts.

2nd row: Work even in pat.3rd row: Pat to last 3 sts. K2tog.

K1. **17** (**19-22-23**) sts.

4th row: As 2nd row.

Sizes M, L and XL only: Rep last 4 rows once more. (16-19-20) sts.

Sizes XS/S, L and XL only: Next row: K1. ssk. Pat to last 3 sts. K2tog. K1. 15 (17-18) sts.

Sizes 2/3XL and 4/5XL only: 1st row: K1. ssk. Pat to last 3 sts. K2tog. K1. (28-29) sts.

2nd row: P1. P2tog. Pat to end of row. (**27-28**) sts.

3rd row: Pat to last 3 sts. K2tog. K1. (26-27) sts.

4th row: P1. P2tog. Pat to end of row. (**25-26**) sts.

5th row: As 1st row. (23-24) sts. **6th row:** Work even in pat.

7th row: Pat to last 3 sts. K2tog. K1. (22-23) sts.

8th row: As 6th row.

9th row: As 1st row. (20-21) sts.

10th row: As 6th row.

Sizes XS/S, L, XL, 2/3XL and 4/5XL only: Work 2 rows even in pat.

All Sizes: 1st row: (RS). K1. ssk. Pat to end of row. **14** (**15-16-17-19-20**) sts.

2nd to 4th rows: Work even in pat. Rep last 4 rows until **11** (**12-12-13-14**) sts rem.



Cont even in pat until armhole measures **8** (8-9-9½-10-10½)" [**20.5** (**20.5-23-24-25.5-26.5**) cm], ending on a RS row.

Shape shoulder: Cast off **5** (6-6-6-7-7) sts at beg of next row. Purl 1 row.

Cast off rem **6** (6-6-6-7) sts.

Back: With larger circular needle, join yarn to next unworked st. **Next row:** (RS). Cast off **6** (8-8-10-14-16) sts. K**42** (**46-52-54-62-68**) (including rem st on needle after cast off). **Turn**. Leave rem sts on spare needle.

Next row: Purl. **42** (**46-52-54-62-68**) sts.

Sizes XS/S, M, L and XL only: 1st row: (RS). K1. ssk. Knit to last 3 sts. K2tog. K1. **40** (**44-50-52**) sts. **2nd row:** Purl.

Rep these 2 rows until **36** (**38-42-44**) sts rem, ending on a WS row.

Sizes 2/3XL and 4/5XL only: 1st row: K1. ssk. Knit to last 3 sts. K2tog. K1. (**60-66**) sts.

2nd row: P1. P2tog. Purl to last 3 sts. P2togtbl. P1. (**58-64**) sts. **3rd row:** As 1st row. (**56-62**) sts.

4th row: As 2nd row. (**54-60**) sts. **5th row:** As 1st row. (**52-58**) sts.

6th row: Purl.

7th row: As 1st row. (**50-56**) sts.

8th row: Purl.

9th row: As 1st row. (**48-54**) sts.

10th row: Purl.

All sizes: Cont even in stocking st until armhole measures **8** (8-9-9½-10-10½)" [20.5 (20.5-23-24-25.5-26.5) cm], ending on a WS row.

Shape shoulders: Cast off **5** (6-6-6-7-7) sts at beg of next 2 rows, then **6** (6-6-6-6-7) sts at beg of following 2 rows.

Leave rem **14** (**14-18-20-22- 26**) sts on a st holder.

Left Front: With larger circular needle, join yarn to next unworked st.

1st row: (RS). Cast off **6** (**8-8-10-14-16**) sts. Pat to last 3 sts. K2tog. K1. **20** (**22-25-26-30-31**) sts. **2nd row:** Work even in pat.

Sizes XS/S, M, L and XL only: 1st row: K1. ssk. Pat to last 3 sts. K2tog. K1. 18 (20-23-24) sts. 2nd row: Work even in pat. **3rd row:** K1. ssk. Pat to end of row. **17** (**19-22-23**) sts. **4th row:** As 2nd row.

Sizes M, L and XL only: Rep last 4 rows once more. (16-19-20) sts.

Size XS/S, L and XL only: Next row: K1. ssk. Pat to last 3 sts. K2tog. K1. 15 (17-18) sts.

Sizes 2/3XL and 4/5XL only: 1st row: K1. ssk. Pat to last 3 sts. K2tog. K1. **(28-29)** sts.

2nd row: Pat to last 3 sts. P2toqtbl. P1. (**27-28**) sts.

3rd row: K1. ssk. Pat to end of row. (**26-27**) sts.

4th row: As 2nd row. (**25-26**) sts. **5th row:** As 1st row. (**23-24**) sts. **6th row:** Work even in pat.

7th row: K1. ssk. Pat to end of row. (22-23) sts.

8th row: As 6th row.

9th row: As 1st row. (**20-21**) sts.

10th row: As 6th row.

Sizes XS/S, L, XL, 2/3XL and 4/5XL only: Work 2 rows even in pat.

All Sizes: 1st row: (RS). Pat to last 3 sts. K2tog. K1. **14** (**15-16-17-18**) sts.

2nd to 4th rows: Work even in pat. Rep last 4 rows until **11** (**12-12-13-14**) sts rem.

Cont even in pat until armhole measures **8** (8-9-9½-10-10½)" [**20.5** (**20.5-23-24-25.5-26.5** cm], ending on a WS row.

Shape shoulder: Cast off 5 (6-6-6-7-7) sts at beg of next row. Knit 1 row. Cast off rem 6 (6-6-6-7) sts.

SLEEVES

With smaller double-pointed needles, cast on 24 (24-28-28-32-32) sts. Divide sts onto 3 needles and join in rnd, PM on first st.

1st rnd: *K2. P2. Rep from * around. Rep last rnd of (K2. P2) ribbing for 2½" [6.5 cm].

Change to larger set of double-pointed needles and knit 2 rnds.

Begin Sleeve Increases

Inc rnd: K1. M1L. Knit to last st. M1R. K1. 26 (26-30-30-34-34) sts.



Rep inc rnd every following **6th** (**5th-5th-4th-4th-3rd**) rnd **6** (8-7-9-9-11) times more. **38** (**42-44-48-52-56**) sts.

Cont even until Sleeve from beg measures **18** (**18-17-16**½-**16**½-**16**)" [**45.5** (**45.5-43-42-42-40.5**) cm].

Next rnd: Knit to last 3 (3-4-5-6-7) sts. Bind off next 6 (6-8-10-12-14) sts. 32 (36-36-38-40-42) sts.

Working back and forth in rows, proceed as follows:

1st row: (RS). K1. ssk. Knit to last 3 sts. K2tog. K1. **30** (**34-34-36-38-40**) sts.

2nd row: Purl.

Rep these 2 rows to **18** (**18-18-22-22**) sts, ending on a WS row.

Next row: (RS). ssk. Knit to last 2 sts. K2tog.

Next row: P2tog. Purl to last 2 sts.

P2togtbl.

Rep last 2 rows to 6 sts. Cast off.

FINISHING

Sew shoulder seams. Sew in Sleeves.

Button and Buttonhole Band:

With RS facing and smaller circular needle, pick up and knit 72 (72-74-75-78-80) sts up Right Front to shoulder seam. K14 (14-18-20-22-26) from Back st holder. Pick up and knit 72 (72-74-75-78-80) sts down Left Front edge to cast on edge. 158 (158-166-170-178-186) sts.

1st row: (WS). *P2. K2. Rep from * to last 2 sts. P2.

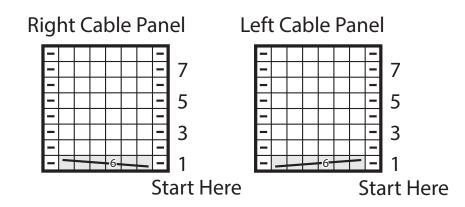
2nd row: *K2. P2. Rep from * to last 2 sts. K2.

3rd row: As 1st row.

4th row: K2. P2tog. yo. (K2. P2. K2. P2tog. yo) 5 times. *K2. P2. Rep from * to last 2 sts. K2.

5th and 6th rows: As 1st and 2nd rows. Cast off in ribbing.

Sew buttons to left side of button band to correspond to buttonholes.



Key

 \square = Knit on RS rows; Purl on WS rows

□ = Purl on RS rows; Knit on WS rows

= C6B

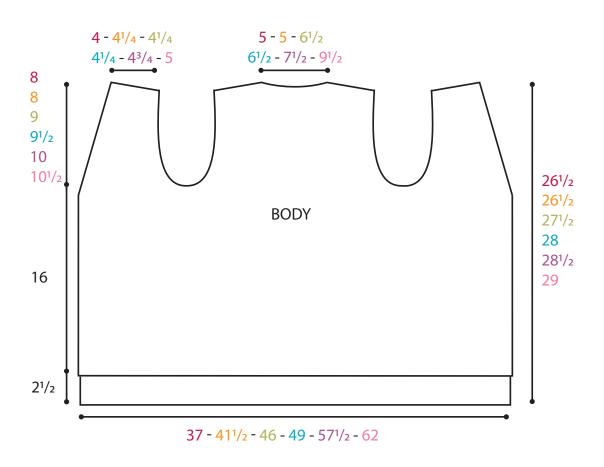
= C6F

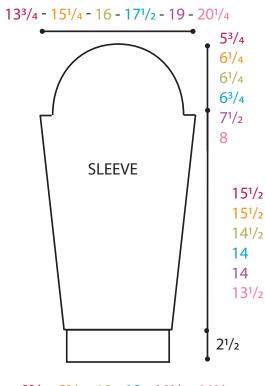
FRONT BACK











83/4 - 83/4 - 10 - 10 - 111/2 - 111/2