

BERNAT LITTLE DOTS CROCHET BABY BLANKET



MATERIALS

Bernat® **Baby Blanket**™ (10.5 oz/300 g; 220 yds/201 m)

Main Color (MC) Vanilla (04008) 2 balls or 381 yds/348.5 m

Contrast A Seafoam (04736) 1 ball or 81 yds/74 m

Contrast B Baby Sand (04010) **1 ball or 76.5 yds/70 m**

Size U.S. L/11 (8 mm) crochet hook or size needed to obtain gauge.





CROCHET I SKILL LEVEL: EASY

ABBREVIATIONS

Approx = Approximately

Ch = Chain(s)

Dc = Double crochet

Rep = Repeat **RS** = Right side Rnd(s) = Round(s)
SI st = Slip stitch
Sp(s) = Space(s)
Tog = Together

Tr = Treble crochet

MEASUREMENT

Approx 39" [99 cm] square.

GAUGE

7 dc and 4 rows = 4" [10 cm]. Motif = Approx $6\frac{1}{2}$ " [16.5 cm] square.

INSTRUCTIONS

MOTIFS (make 13 with A as Color 1 and 12 with B as Color 1)
See diagram on page 2.
With Color 1, ch 4.

1st rnd: 11 dc in 4th ch from hook (skipped ch-3 counts as dc). Break Color 1. Join MC with sl st to top of ch 3. 12 dc.

2nd rnd: With MC, ch 3 (counts as dc). 1 dc in same sp as sl st. 2 dc in each of next 11 dc. Join with sl st to top of ch 3. 24 dc.

3rd rnd: Ch 4 (counts as tr). 1 tr in same sp as sl st. *1 dc in each of next 5 dc. (2 tr. Ch 2. 2 tr) all in next dc. Rep from * to last 5 dc. 1 dc in each of next 5 dc. 2 tr in same sp as sl st. Ch 2. Join with sl st to top of ch 4. Fasten off.

Join Motifs tog as shown in Assembly Diagram on page 2.

Border

With RS facing, join A with sl st to any Blanket corner.


1st rnd: Ch 3. 4 dc in same corner. Work 1 rnd of dc evenly around edges of Blanket, having 5 dc in each corner. Break A. Join B with sl st to top of ch-3.

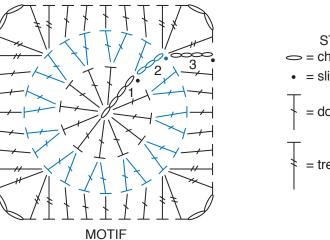


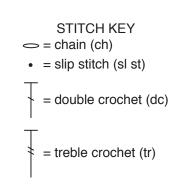
BERNAT LITTLE DOTS CROCHET BABY BLANKET

2nd rnd: With B, ch 3. 1 dc in each dc around, having 5 dc in each corner dc. Break B. Join MC with sl st to top of ch-3.

3rd rnd: With MC, ch 3. 1 dc in each dc around, having 5 dc in each corner dc. Join with sl st to top of ch-3. Fasten off.









BRC0202-028718M | March 2, 2020 LITTLE DOTS CROCHET BABY BLANKET 2 of 2