MZ0704 SHOWER RAIL SET

melr.



FEATURES

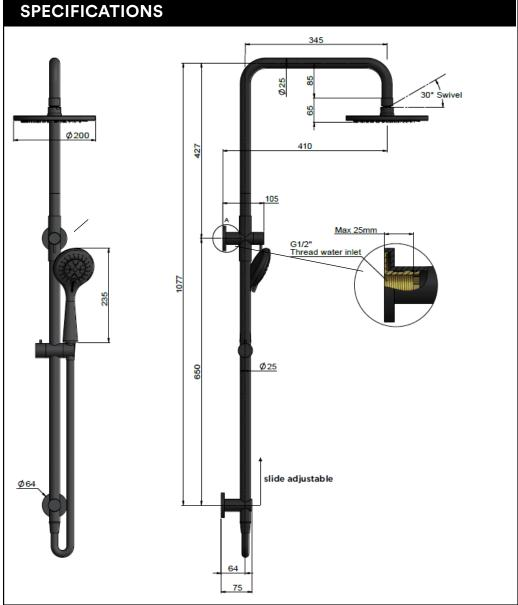
- Refer to the Meir website for warranty terms & conditions, and available finishes.
- Flow rate 9 L p/m at 3 bar pressure.
- European components and cartridge
- Solid brass construction
- Box Weight 5.5 kg
- 68mm long 1/2" threaded adapter included for non-AU regions only

CARE

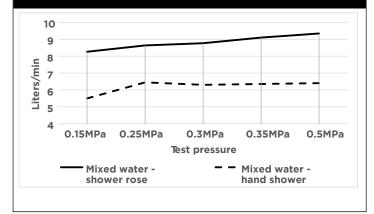
- Do not install tapware using any form of acetone silicones.
- Do not apply physical items (such as tools) directly to product.
- Never use house-hold or commercial detergents, citrus based cleaners, or abrasive cleaners.
- Clean using a mild washing soap solution rinsed, and dry with a soft cloth.
- Check for any product defects before installation.
- Refer to the installation manual for correct installation.

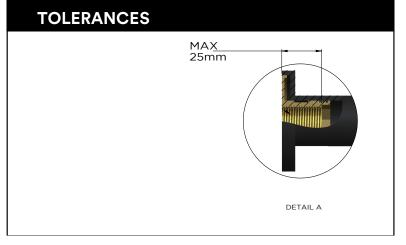
CREDENTIALS

- Watermark AS/NZS3718WMKA25013
- 3-star WELS rated
- 9 litres p/minute
- WELS registration No: S17621



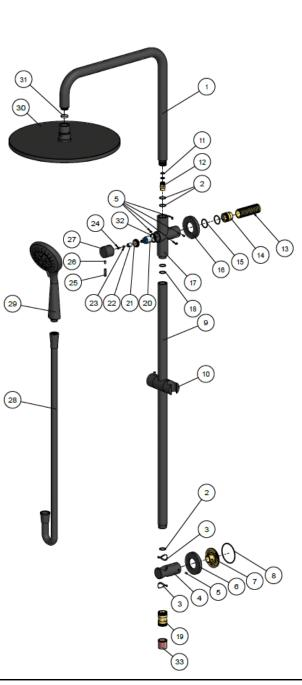
FLOW RATE GRAPH





melr.

EXPLODED VIEW



| No. | Part Name |
|-----|-------------------------|
| 1 | Pipe |
| 2 | O-ring |
| 3 | Plastic Protection Ring |
| 4 | Retaining Bracket |
| 5 | Screw |
| 6 | Cover |
| 7 | Fixed Base |
| 8 | O-ring |
| 9 | Pipe |
| 10 | Sliding Bracket |
| 11 | O-ring |
| 12 | Connector |
| 13 | Threaded Adapter |
| 14 | Water Inlet Connector |
| 15 | O-Ring |
| 16 | Cover |
| 17 | Body |
| 18 | O-Ring |
| 19 | Connector |
| 20 | Diverter Cartridge |
| 21 | Nut |
| 22 | Connector |
| 23 | Washer |
| 24 | Screw |
| 25 | Handle Pin Lever |
| 26 | Screw |
| 27 | Handle |
| 28 | Shower Hose |
| 29 | Handle Shower |
| 30 | Shower Rose |
| 31 | Flow Controller |
| 32 | Wearing Ring |
| 33 | Check Valve |

