# melr.



### **FEATURES**

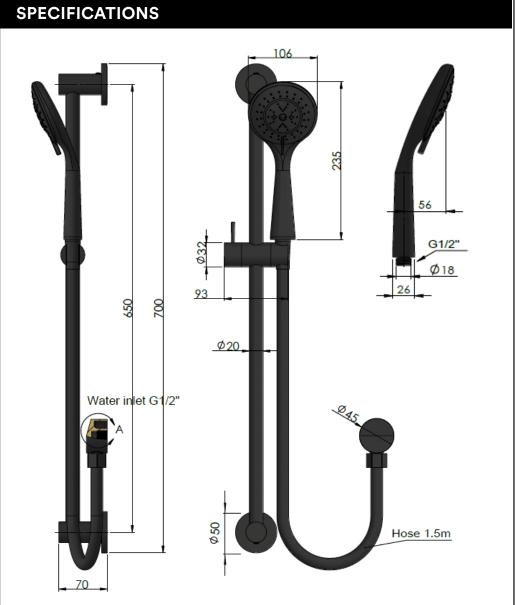
- Refer to the Meir website for warranty terms & conditions, and available finishes
- Flow rate **8** L p/m at 3 bar pressure.
- European components and cartridge
- · Solid brass construction
- Box Weight 2 kg
- 68mm long 1/2" threaded adapter included for non-AU regions only

### **CARE**

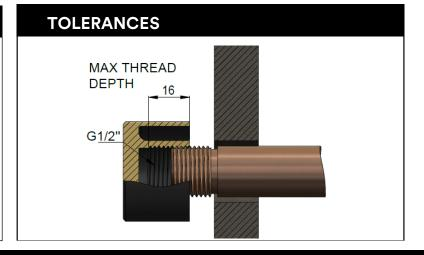
- Do not install tapware using any form of acetone silicones.
- Do not apply physical items (such as tools) directly to product.
- Never use house-hold or commercial detergents, citrus based cleaners, or abrasive cleaners.
- Clean using a mild washing soap solution rinsed, and dry with a soft cloth.
- Check for any product defects before installation.
- Refer to the installation manual for correct installation.

### **CREDENTIALS**

- Watermark AS/NZS3718WMKA25013
- 3-star WELS rated
- 9 Litres p/minute
- WELS registration No: S17606

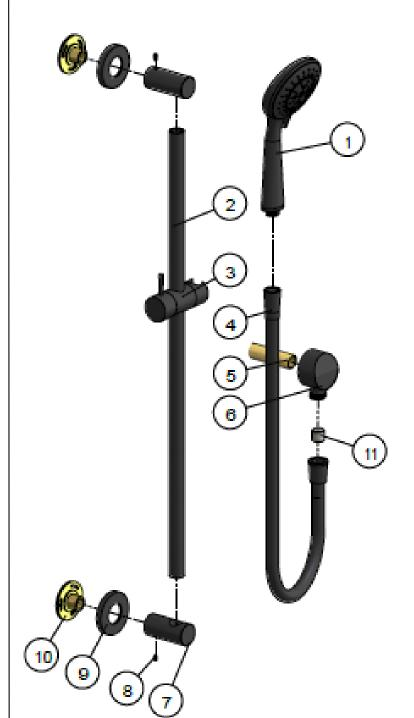


# FLOW RATE GRAPH 11 10 9 8 0.15MPa 0.25MPa 0.3MPa 0.35MPa 0.35MPa 0.5MPa Test pressure Mixed Water



# melr.

## **EXPLODED VIEW**



Part Name
Hand Shower
Shower Rail
Shower Bracket
Shower Hose
Threaded Adapter
Elbow
Base
Screw
Back Plate
Mounting Base
Check Valve