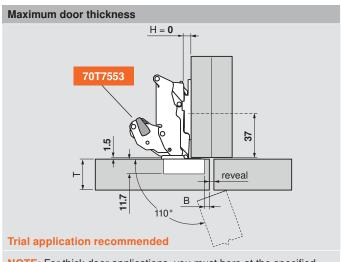


SKU 268601 - B10115 - B10116



CLIP top BLUMOTION 155°
Straight-Arm Special Applications





Trial application recommended

H = 0

34 max

B = 23 max

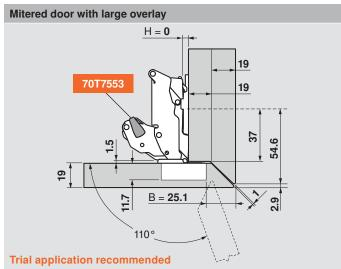
NOTE: For thick door applications, you must bore at the specified boring distance listed in the chart below

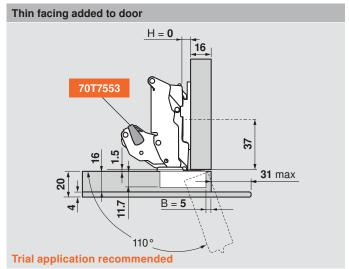
NOTE: Inset application can also be achieved with either a straight-arm hinge with a 18 mm plate or half-cranked hinge with 9 mm plate. Setback of mounting plate would be 38.5 mm + door thickness.

Minimum reveal	T = door thickness					
2	28	27		26	25	
	3	4	5	6	7	*8
	B = boring distance					

П				Ove	ilay			
0	19	22	24	26	28	30	32	34
	8	11	13	15	17	19	21	23
			В	= boring	g distand	ce		

*Minimum reveal is 1 mm on a 25 mm thick door when bored at 8 mm





NOTE: Special applications can be achieved in face frame cabinets by blocking out behind the frame or use of the new CLIP wing plates (pages 62-63)

Straight-arm	Soft close
Screw-on	71B7550
Press-in	71B7580
INSERTA	71B7590

Abbreviations			
Н	= Plate height		
Р	= Door protrusion		
S	= Side arm protrusion		
W	= Side panel width		