



KEEP EVERYTHIN( IN







FIAMMA SDN.BHD. (47268-M)
Wisma Fiamma, No.20, Jalan 7A/62A,
Bandar Manjalara, 52200 Kuala Lumpur.
Tel: 03-6279 8888 Fax: 03-6279 8846



www.elba.com.my



\*Product images are for illustration purposes only.

Actual colours and specifications may vary from images shown in this catalogue.

## REFRIGERATOR

Let ELBA's exclusive Refrigerator range create the most favourable environment for preserving fresh food in your house. These space-saving wonders with their simple sleek designs fit in nicely into any corner of your elegant kitchen.

With endlessly brilliant and eternally modern technology, ELBA serves only exceptional expertise in preserving the freshness of your weekly groceries. Take your pick from our versatile choices of fridge designs, all aimed to please with flexible storage styles to keep your groceries for different seasons and special events.



## **Multi Air Flow**

Circulation of cool air through multiple vents ensures efficient cooling at ideal temperature.



## Total No Frost Cooling Technology

Eliminates the hassle of manual frost removal and provides better freezing. Even air flow distribution allows foods to be kept fresh longer in a no frost environment.



## **Moist Control Fresh Zone**

Controlled airflow in the drawers ensures fruit and vegetables stay crisp and fresh longer. High humidity reduces dryness and increases moisture in vegetables to keep them fresh. Low humidity lets moisture to escape and keep the fruits crispy.

# CONTENT

## **Refrigerator Range**

Side-by-Side Refrigerator 03-04 French Door Refrigerator 05-06 Multi Door Refrigerator 07-08 **Bottom Freezer** 09 Top Mount Refrigerator 10-12 Single Door Refrigerator / Mini Bar 13 **Upright Freezer** 14 Chest Freezer 15-16 Showcase 17 Specifications 18




## **Adjustable Tempered Glass Shelf**

Achieve efficient storage with shelves that can be lowered or raised, while the tempered glass design is able to withstand heavy loads.



## Lower Noise

Noise-absorption copper tube with optimised cooling system and high-efficiency, low-noise compressor



## Energy-Saving LED Lighting

LED lighting has a longer lifespan and consumes lesser energy compared to conventional bulb.



## Movable Twist Ice Maker

You can remove the ice maker for a more convenient and efficient use of storage space when not in used.



## **Energy Efficiency**

A fridge runs 24 hours a day but ELBA's energy-efficient models consume less electricity, thus giving you more savings in cost while maximising your food freshness.



## LTC Sterilization Device \*

Nano-silver ion technology purifies the air and preserves the original flavour and fragrance of food, while effectively prevent bacteria and removes unpleasant odours inside the fridge.

\* Applicable for EMR-H5244D(BS) & EMR-G5244D(SV)

01 CONTENTS REFRIGERATOR 02

# SIDE-BY-SIDE





Smart Mode
Sets the temperature of two compartments automatically according to internal temperature and ambient temperature.



uper Cooling Mode
cool and conceal the fridge compartment quickly to the
west temperature.




Optimizes cooling power by adjusting the temperature automatically for small or light storage to ensure better energy saving.



Super Freezing Mode
Enables faster freezing of food in very short amount of time to prevent bacteria growth in the food while preserving







Upgraded for extra storage to accommodate a comfortable and lavish lifestyle, ELBA Side-by-Side Refrigerator is a definite family favourite with its timeless design and style. With the convenience of controlling your refrigerator temperature at your

fingertip, a continuous supply of fresh food is a definite yes!

Separate Cooling System, No Odour Transfer
Make storage easy for foods with a strong odour with its
Separate Cooling System, a feature designed to mitigate odour transfer between the freezer and the fridge while ensuring the food stays fresh for longer with optimal temperature in each section.

Total No Frost Cooling Technology
Eliminates the hassle of manual frost removal and provides better freezing. Even air flow distribution allows foods to be kept fresh longer in a no frost environment.

## **Multi Air Flow**

Circulation of cool air through multiple vents ensures efficient cooling at ideal temperature.

Energy-Saving LED Lighting
LED lighting has a longer lifespan and consumes lesser energy compared to conventional bulb.

# ESR-K6260D(SV)



- > Dual-inverter Compressor
- > Total No Frost Technology
- > Multi Air Flow
- > Movable Twist Air Maker
- > Sensor Touch Control Panel
- > External LED Display & Stylish Door Handle
- > Fresh Zone Crisper Drawer
- > Interior LED Lighting
- > Door Open Alarm
- > Product Dimension (mm): 900 (W) x 660 (D) x 1,780 (H)



















Total No Frost

Energy Efficiency

Saving LED Light

# FRENCH DOOR REFRIGERATOR

With the technology to maintain the optimum cooling temperature, indulging in fresh vegetables, fruits, and meats isn't a dream. Built to maximize convenience with wider compartments that take up less space, you can organize many of your favourite food according to your liking while keeping them crisp for a longer period.



Extra Wide Interior Spacious interior layout with double sliding cases

lets you store large

dishes and big items.

Multi Door & Door Pockets
Organise different types of food

separately at the optimal temperature.

Pull-out Freezer Drawers
Smooth and easy access.



## Smart Mode

Sets the temperature of two compartments automatically according to internal temperature and ambient temperature.



## Quick Cooling Mode

To cool and conceal the fridge compartment quickly to the lowest



## Super Freeze Mode

Enables faster freezing of food in very short amount of time to prevent bacteria growth in the food while preserving flavour and freshness.



## Holiday Mode

To optimizes the fridge in higher temperature to save energy when away for holiday while keeping the freezer in fronzen state.



## Child Lock on Control Panel

Prevents children from changing temperature settings.





## **Multi Air Flow**

The multi directional air-flow system assures the even circulation of the cold air throughout the entire compartment while the absence of frost guarantees the optimal preservation of food freshness by keeping the natural quality and nutrition of food intactly.



## Metal Guide Rail

Smooth push and pull, saving labor in storage and taking.



# The Fresh Convertible (Crisper & Chill In One Box)

The flexible compartment adapts to your needs to adjust airflow and humidity for preserving meat or vegetables.



## Inverter Technology

It can help you save energy, in turn saving your money, measures the conditions inside your fridge and manages the output accordingly, and also ensures a more stable temperature inside to extend the life of your appliance.



# ER-M5342FD(SV)



- > Dual-inverter Compressor
- > Total No Frost Technology
- > Multi Air Flow
- > Electronic Humidity Control Fresh Zone
- > Conversion Room
- > Sensor Touch Control Panel
- > External LED Display
- > Mute Slide & Huge Freezer Drawer
- > Interior LED Lighting
- > Door Open Alarm
- > Product Dimension (mm): 753 (W) x 678 (D) x 1,846 (H)













Energy Saving



# MULTI DOOR REFRIGERATOR

Inimitably designed to optimise your kitchen space, the ELBA Multi Door Refrigerator is a treat for every home with vast spaciousness catered to surpass the capacity claims of conventional fridges. Now you can stock up on your favourite food and drinks without guilt!

What's more, ELBA's latest patented technology of Multi Air Flow and Total No Frost Technology seal farm-fresh quality into your meat, produce, and other food items. Experience the pure pleasure of cooking at home, when you use and serve only the freshest ingredients to your loved ones!







# EMR-H5244D(BS)



- > Inverter Compressor
- > Total No Frost Technology
- > Multi Air Flow
- > Movable Twist Ice Maker
- > Sensor Touch Control Panel
- > Conversion Room
- > Humidity Control Fresh Zone
- > Adjustable Tempered Glass Shelf
- > Interior LED Lighting
- > Product Dimension (mm): 795 (W) x 700 (D) x 1,800 (H)


Available in: Black Stainless Steel



# EMR-G5244D(SV)

- > Capacity: 520L
- > Inverter Compressor
- > Total No Frost Technology
- > Multi Air Flow
- > Movable Twist Ice Maker
- > Sensor Touch Control Panel
- > Conversion Room
- > Humidity Control Fresh Zone
- > Adjustable Tempered Glass Shelf
- > Interior LED Lighting
- > Product Dimension (mm): 795 (W) x 700 (D) x 1,800 (H)

Available in: Silver



# BOTTO

Get the best of both worlds with ELBA Bottom Freezer where powerful performance meets energy efficiency! Yes, we are inviting you to choose the combination that best suits your needs. You get to enjoy maximum control on what makes your life simpler. Our guarantee? Unrivalled quality and satisfying performance across the range!



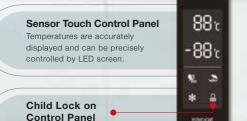
**Conversion Room** 

arately adjust temperature between the Vegetables and Meat modes for more appropriate storages.



**Removable Transparent Drawers** The separate drawers in the freeze

compartment let you store items separately and organized.



Low Noise

(%)

**Moist Fresh** 

Energy Efficiency

Prevents children from changing



## ER-J4032BF(SV)

- > Capacity: 410L
- > Total No Frost Technology
- > Multi Air Flow
- > Sensor Touch Control Panel
- > Conversion Room
- > Humidity Control Fresh Zone
- > Adjustable Tempered Glass Shelf
- > Interior LED Lighting
- > Product Dimension (mm): 600 (W) x 685 (D) 1,850 (H)



4

Energy









# **ULTIMO** series

# TOP MOUNT REFRIGERATOR

There's more than what meets the eye when it comes to ELBA Top Mount Refrigerators which boasts a surge of brilliance when tradition meets technology at its best! Integrating form and functionality to work within your kitchen space and usage, the state-of-the-art Multi Air Flow and Total No Frost Technologies infuses quality freshness into your food and drinks.








# ER-K6253D(SV)

- > Total No Frost Technology
- > Multi Air Flow
- > Movable Twist Air Maker
- > Sensor Touch Control Panel
- > Humidity Control Fresh Zone
- > Chilled Room
- > Adjustable Tempered Glass Shelf
- > Interior LED Lighting
- > Product Dimension (mm): 790 (W) x 620 (D) x 1,840 (H)

Available in: Silver





Air Flow





Low Noise



Moist Fresh









Twist Ice



10

Adjustable Shelves

09 **BOTTOM FREEZER** TOP MOUNT REFRIGERATOR











## ER-G4334(SV)

- > Capacity: 430L
- > Total No Frost Technology
- > Multi Air Flow
- > Movable Twist Ice Maker
- > Humidity Control Fresh Zone
- > Chilled Room
- > Adjustable Tempered Glass Shelf
- > Interior LED Lighting
- > Product Dimension (mm): 600 (W) x 655 (D) x 1,700 (H)









## ER-G3529(SV)

- > Capacity: 350L
- > Total No Frost Technology
- > Multi Air Flow
- > Movable Twist Ice Maker
- > Humidity Control Fresh Zone
- > Adjustable Tempered Glass Shelf
- > Interior LED Lighting
- > Product Dimension (mm): 605 (W) x 670 (D) x 1,515 (H)





















Movable Shelves











Multi Air Flow

## ER-G3125(SV)

- > Capacity: 310L
- > Total No Frost Technology
- > Multi Air Flow
- > Movable Twist Ice Maker
- > Humidity Control Fresh Zone
- > Chilled Room

Total No Frost

- > Adjustable Tempered Glass Shelf
- > Interior LED Lighting
- > Product Dimension (mm): 545 (W) x 595 (D) x 1,665 (H)



## **ER-G2521(SV)**

- > Capacity: 250L
- > Total No Frost Technology
- > Multi Air Flow
- > Movable Twist Ice Maker
- > Humidity Control Fresh Zone
- > Chilled Room
- > Adjustable Tempered Glass Shelf
- > Interior LED Lighting
- > Product Dimension (mm): 545 (W) x 595 (D) x 1,417 (H)

















Movable



## SINGLE DOOR REFRIGERATOR

It's back to the basics with ELBA Single Door Refrigerator, which promises understated convenience and is the epitome of every modern kitchen. Do away with all the fuss and frills and embrace timeless freshness from within the minimalist ELBA Single Door Refrigerator! Decked with the latest cooling technology, rest assured that the nutrients and moisture of your favourite food are locked-in for lasting freshness equivalent to fresh produce from the farm!





Elegant

Exquisite



Concealed

Compressor

High Efficiency



Low Noise




Mechanically Adjustable Thermostat

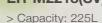
Adjustable





0





- > Semi-auto Defrost Function
- > Direct Cool System
- > Interior Lighting
- > Product Dimension (mm): 520 (W) x 553 (D) x 1,275 (H)











## **ER-C1815(SV)**

- > Capacity: 185L
- > Semi-auto Defrost Function
- > Direct Cool System
- > Interior Lighting
- > Product Dimension (mm): 525 (W) x 515 (D) x 1,135 (H)







# ER-M1184(SV)

- > Capacity: 110L > Direct Cool System
- > Interior Lighting
- > Product Dimension (mm): 474 (W) x 446 (D) x 853 (H)

## MINI BAR





## EMB-G6047(SV)

- > Capacity: 60L
- > Adjustable Thermostat Setting
- > Product Dimension (mm): 440 (W) x 465 (D) x 510 (H)












Say yes to more room for your frozen goods! A practical but wonderful solution to your family needs with ELBA Upright freezer, this perfect addition to your kitchen space is best for those bulky food storage. Now you get to enjoy mouth-watering delicacy every day!









## **Easy Storage**

With compartments designed to shorten time waste, you can easily store and find all of your groceries at one glance. Not only is everything visible and easy to find, but your items are also kept neatly stored for maximum convenience and ease





EUF-K5744FF(SV)

> Mechanical Thermostat Control

> Frost Free Cooling System

> 3 Layer Wire Rack with

1 Large Compartment

> Product Dimension (mm): 707 (W) x 747 (D) x 1,721 (H)

> Capacity: 570L

## EUF-J2923(SV)

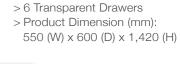
- > Capacity: 290L
- > Mechanical Thermostat Control
- > 7 Transparent Drawers
- > Product Dimension (mm): 600 (W) x 632 (D) x 1,700 (H)





VCM Panel





**EUF-J2217(SV)** 

> Mechanical Thermostat Control

> Capacity: 220L

1000

13





7 Large \* Crystal Drawers \* Applicable for EUF-J2923(SV)







ELBA





**Elegant And** Exquisite



Efficiency Compressor



Resistant

**Key Lock** 









Roomy without appearing bulky, the ELBA Chest Freezer scores you extra storage space you deserve, whenever you need to stock up on larger food items. So store your products and never worry about running out of space again!

PCM Concealed Inner Compartment



Electronic Thermostat Control

Super Freezing Enable faster freezing of food in very short amount of time to prevent bacteria growth in the food while preserving flavour and



Convertible Fridge & Freezer Mode Dual usage of fridge and freezer mode enable you the flexibility to use two function by a single touch.



- > Capacity: 860L
- > Double Door Design
- > PCM Concealed Inner Compartment
- > Electronic Thermostat Control
- > Universal Castor for Easy Moving
- > LED Light
- > Key Lock
- > Product Dimension (mm): 1,905 (W) x 870 (D) x 882 (H)





- > Capacity: 660L
- > Double Door Design
- > PCM Concealed Inner Compartment
- > Electronic Thermostat Control
- > Universal Castor for Easy Moving
- > LED Light
- > Key Lock
- > Product Dimension (mm): 1,640 (W) x 751 (D) x 876 (H)



- > Capacity: 510L
- > PCM Concealed Inner Compartment
- > Electronic Thermostat Control
- > Universal Castor for Easy Moving
- > Key Lock
- > Product Dimension (mm): 1,300 (W) x 700 (D) x 850 (H)



**CHEST FREEZER** 





## EF-F4132E(GR)

- > Capacity: 410L
- > PCM Concealed Inner Compartment
- > Electronic Thermostat Control
- > Universal Castor for Easy Moving
- > Key Lock
- > Product Dimension (mm): 1,120 (W) x 700 (D) x 850 (H)



## EF-E2620(GR)

- > Capacity: 260L
- > PCM Concealed Inner Compartment
- > Mechanical Thermostat Control
- > Universal Castor for Easy Moving
- > Key Lock
- > Product Dimension (mm): 910 (W) x 560 (D) x 845 (H)





## EF-E1915(GR)

- > Capacity: 190L
- > PCM Concealed Inner Compartment
- > Mechanical Thermostat Control
- > Universal Castor for Easy Moving
- > Key Lock
- > Product Dimension (mm): 705 (W) x 560 (D) x 845 (H)



## EF-E1310(GR)

- > Capacity: 130L
- > PCM Concealed Inner Compartment
- > Mechanical Thermostat Control
- > Universal Castor for Easy Moving
- > Key Lock
- > Product Dimension (mm): 545 (W) x 560 (D) x 845 (H)



15 CHEST FREEZER CHEST FREEZER 16

# SHOWGASE

Space saving is an important aspect in any places and that includes your kitchen. The transparent double-layer glass

door of ELBA Showcase provides your kitchen with efficient use of space and instant access for any items stored inside

it. And with the aid of universal casters and movable shelves, adjustability can no longer pose a problem for all!



## EHSC-E1080TW(BK)

- > Capacity: 1,000L
- > Dual Layer Transparent Glass Door
- > Self-Closing Door
- > Manual Thermostat Control with LED Display
- > Universal Castor for Easy Moving
- > Product Dimension (mm): 1,000 (W) x 720 (D) x 2,020 (H)



## EHSC-E4433(BK)

- > Capacity: 440L
- > Dual Layer Transparent Glass Door
- > Self-Closing Door
- > Mechanical Thermostat Control
- > Universal Castor for Easy Moving
- > Product Dimension (mm):
- 578 (W) x 605 (D) x 1,980 (H)



## EHSC-E3729(BK)

- > Capacity: 370L
- > Dual Layer Transparent Glass Door
- > Self-Closing Door
- > Mechanical Thermostat Control
- > Universal Castor for Easy Moving
- > Product Dimension (mm): 578 (W) x 605 (D) x 1,824 (H)



## EHSC-E3123(BK)

- > Capacity: 310L
- > Dual Layer Transparent Glass Door
- > Self-Closing Door
- > Mechanical Thermostat Control
- > Universal Castor for Easy Moving
- > Product Dimension (mm): 538 (W) x 525 (D) x 1,772 (H)



Safety Lock



Transparent Double-layer Glass Door



Fan



Universal Caster For







- » Dynamic Fan Cooling System
- » Self-Closing Glass Door
- » Low Noise and Green Technology
- » Sprayed Aluminium Inner Material for a Clean Sleek Look
- » Intensive Circulating Design, Self-motion Defrost and Great Freezing Velocity

## REFRIGERATOR

Туре		Side-by-Side Refrigerator	French Door Refrigerator	Multi Door Refrigerator	Bottom Freezer	Top Mount Refrigerator				
Model		ESR-K6260D(SV)	ER-M5342(SV)	EMR-H5244D(BS) EMR-G5244D(SV)	ER-J4032BF(SV)	ER-K6253D(SV)	ER-G4334(SV)	ER-G3529(SV)	ER-G3125(SV)	ER-G2521(SV)
Gross Capaci	ity (L)	620	531	520	410	620	430	350	310	250
Nett Capacity	/ (L)	532	424	401	315	528	333	290	251	197
Direct Cool Sy	ystem	-	-	-	-	_	-	_	-	_
No Frost Technology		•	•	•	•	•	•	•	•	•
Semi-auto Defrost Function		-	-	-	-	-	-	-	-	-
Multi Air Flow		•	•	•	•	•	•	•	•	•
Sensor Touch	Control Panel	•	•	•	•	•	-	_	-	_
Humidity Con	trol Fresh Zone	-	-	•	•	•	•	•	•	•
Chilled Room		-	-	-	-	•	•	-	•	•
Conversion Room		-	-	•	•	-	-	-	-	-
Adjustable Tempered Glass Shelf		-	-	•	•	•	•	•	•	•
Refrigerator	Tempered Glass Shelves	3	3	2	2	3	2	2	2	2
Compartment	Half-Width Side Racks	-	-	-	1	3	-	4	-	2
	Full-Width Side Racks	4	4	6	2	2	3	1	4	2
	Egg Tray	-	-	•	•	-	•	•	•	•
	Crisper Drawer	2	2	-	-	-	-	-	-	-
_	Tempered Glass Shelves	3	-	-	-	1	1	1	1	1
Freezer Compartment	Full-Width Side Racks	4	-	-	-	2	2	2	2	2
	Freezer Drawer	2	2	4	3	-	-	-	-	_
	Sliding Drawer	-	-	2	-	_	-	-	-	_
	Movable Twist Ice Maker	•	-	•	-	•	•	•	•	•
Interior Lighting		LED	LED	LED	LED	LED	LED	LED	LED	LED
Recessed Handle		-	•	•	•	•	•	•	•	•
External Handle		•	-	-	-	-	-	-	-	-
Refrigerant		R600a	R600a	R600a	R600a	R600a	R600a	R600a	R600a	R600a
Energy Star Rating		-	-	-	-	3-Star	3-Star	4-Star	4-Star	4-Star
Colour			•	• •						
Product Dimension (W x D x H) (mm)		900 x 660 x 1,780	753 x 678 x 1,846	795 x 700 x 1,800	600 x 685 x 1,850	790 x 620 x 1,840	600 x 655 x 1,700	605 x 670 x 1,515	545 x 595 x 1,665	545 x 595 x 1,417

## SINGLE DOOR REFRIGERATOR

lype		Single Door Retrigerator				
Model		ER-M2218(SV)	ER-C1815(SV)	ER-M1184(SV)		
Gross Capacit	ty (L)	225	185	110		
Nett Capacity	(L)	183	150	84		
Direct Cool Sy	stem	•	•	•		
No Frost Tech	nology	-	-	-		
Semi-auto De	frost Function	•	•	-		
Multi Air Flow		-	-	-		
Sensor Touch	Control Panel	-	-	-		
Humidity Cont	trol Fresh Zone	-	-	-		
Chilled Room		•	•	-		
Conversion Ro	oom	-	-	-		
Adjustable Ter	mpered Glass Shelf	•	•	•		
	Tempered Glass Shelves	3	2	2		
Refrigerator	Half-Width Side Racks	2	-	2		
Compartment	Full-Width Side Racks	1	3	-		
	Egg Tray	-	•	-		
	Crisper Drawer	•	•	•		
	Tempered Glass Shelves	-	-	_		
_	Full-Width Side Racks	-	-	-		
Freezer Compartment	Freezer Drawer	-	-	-		
	Sliding Drawer	-	-	-		
	Movable Twist Ice Maker	-	-	-		
Interior Lightin	g	LED	BULB	LED		
Recessed Har	ndle	•		•		
External Handle		-	-	-		
Refrigerant		R600a	R600a	R600a		
Energy Star Rating		4-Star	4-Star	4-Star		
Colour				•		
Product Dime	nsion (W x D x H) (mm)	520 x 553 x 1,275	525 x 515 x 1,135	474 x 446 x 853		

Single Door Refrigerator

## MINI BAR

Туре	Mini Bar
Model	EMB-G6047(SV)
Gross Capacity (L)	60
Nett Capacity (L)	47
Silver VCM Panel	•
Adjustable Thermostat Setting	•
Reversible Door	•
Convenient Ice Tray	•
Drip Pan	•
Noise Level	41 dB(A)
Refrigerant	R600a
Product Dimension (W x D x H) (mm)	440 x 465 x 510

## UPRIGHT FREEZER

Туре	Upright Freezer				
Model	EUF-K5744FF(SV)	EUF-J2923(SV)	EUF-J2217(SV)		
Gross Capacity (L)	570	290	220		
Nett Capacity (L)	439	225	163		
Storage Temperature (°C)	≤-18	≤-18	≤-18		
Frost Free Cooling System	•	-	-		
Transparent Drawers	-	7	6		
Wire Rack	3 Layers	-	-		
Wire Rack Compartment	1	-	-		
Universal Castor for Easy Moving	•	•	•		
Mechanical Thermostat Control	•	•	•		
Refrigerant	R600a	R600a	R600a		
Product Dimension (W x D x H) (mm)	707 x 747 x 1,721	600 x 632 x 1,700	550 x 600 x 1,420		

17 SHOWCASE **SPECIFICATIONS**