

Commercial **Equipment**

We have the tools, you make the magic!



KATTEX

SPECTRUM







HASSLE FREE Warranty and Service

WINCO® appreciates your confidence and trust that our equipment will provide the highest quality & value in the industry. If and when any equipment failures occur requiring service and/or warranty repair, we are ready to help.

If your equipment fails, DON'T WAIT.
Contact WINCO EQUIP SERVICE immediately!

New Claim Registration:

https://www.wincous.com/contact-us/product-technical-support/



That's it! The Winco Service Team will take it from here and contact the location, diagnose the issue & initiate any required corrective action to Service, Repair, or Replace.

WE STOCK ALL THE PARTS!



Restaurant Countertop Equipment Essentials

Equipment is the cornerstone of any commercial kitchen. When choosing equipment for your restaurant, it's important to understand your needs.

A few key factors to consider:

What type(s) of food do you plan to serve?	Budget?
How much space is available in your kitchen?	Power source - Gas or Electric? Confirm voltages.

Winco® offers a wide selection of commercial kitchen equipment for your Clean, Prep, Cook, Hold, and Merchandising needs.

Table of Contents

CLEAN & SANITIZE

4

- Cutlery Cleaning
- Glass Cleaning
- Specialty Cleaning

FOOD PREP EQUIPMENT

6

- Blenders
- Can Openers
- Cutters, Slicers
- Heat Sealers
- Meat Processing
- Planetary Mixers

COOKING EQUIPMENT

13

- Concession
- Deep Fryers
- Grills, Griddles, Hot Plates
- Microwaves
- Rice Cookers & Warmers
- Sous Vide Cookers
- Toasters, Ovens

HOLD & MERCHANDISE

30

- Beverage Equipment
- Food Warmers
- Heating Lamps
- Hot Holding
- Merchandisers
- Steamers

CLEAN & SANITIZE

GLASS CLEANING

Bar Maid™ Glass Washers

Kar Maid	ITEM	FEATURES	PRODUCT DIMS L" X D" X H" (mm)	POWER/PLUG	SHIPPING CARTON L" X D" X H" (mm) SHIPPING WEIGHT
	A-200	Five spinning brushes clean inside and out simultaneously for crystal clear glassware Quiet, powerful 1/3 HP enclosed motor with sealed lower bearing		115V~60Hz, 440W, 4.3A, NEMA 5-15P, G.F.C.I.	16 x 11 x 20 (406 x 279 x 508)
		and exclusive Splashgard canopy, with automatic overload safety and ground fault protection plug • Heavy bronze bearings and stainless construction	12 x 8 x 18 (305 x 203 x 457)	included	(12.2 kgs)
	A-205-P	C E LOUIS INTERTER LINETER LIN		*220-230V~ 50/60Hz, Type E, G.F.C.I.	16 x 11 x 20 (406 x 279 x 508) 23 lbs (10.4 kgs)
A-200	SS-100	Compact design fits under bars even if space is tight Convenient inline switch Heavy-duty stainless construction and bronze bearings deliver outstanding performance and reliability Submersible 1/3 HP motor with automatic overload and ground fault	12 × 8 × 12 (305 × 203 × 305)	115V~60Hz, 440W, 4.3A, NEMA 5-15P, G.F.C.I.	16 x 11 x 14 (406 x 279 x 356)
SS-100		Protection plug C C Intertek Intertek C C C C C C C C C C C C C C C C		included	27 lbs (12.2 kgs)

Glass Pro Electric Glass Washers

Kar Maid *	ITEM	FEATURES	PRODUCT DIMS L" X D" X H" (mm)	POWER/PLUG	SHIPPING CARTON L" X D" X H" (mm) SHIPPING WEIGHT
1		Heavy duty stainless steel construction Four 6" brushes and one 63/4" center brush	12 x 8 x 17-3/4	115V~60Hz, 440W, 4.3A,	16 x 11 x 20 (406 x 279 x 508)
	AA	• 1/3 HP motor with automatic overload and ground fault protection plug C C Intertek Intertek	(305 x 203 x 450)	NEMA 5-15P, G.F.C.I. included	27 lbs (12.2 kgs)
AA		 Heavy duty stainless steel construction Four 6" brushes and one 63/4" center brush 1/3 HP motor with automatic overload safety and ground fault 	12 v 0 v 11	115V~60Hz, 440W, 4.3A,	16 x 11 x 14 (406 x 279 x 356)
	AA-SUB	protection plug C E Intertek Intertek Compare Com	12 x 8 x 11 (305 x 203 x 280)	NEMA 5-15P, G.F.C.I. included	27 lbs (12.2 kgs)
AA-SUB					

Bar Maid™ Glass Polishers

gar Maid *	ITEM	FEATURES	PRODUCT DIMS L" X D" X H" (mm)	POWER/PLUG	SHIPPING CARTON L" X D" X H" (mm) SHIPPING WEIGHT
35	GP-3MINI	 Dries while polishing warm air blower dries glassware and polishing heads Polish 290 (GP-3MINI) or 350 (GP-100) glasses per hour 	10.63 x 9.25 x 20.9	120V~50/60 Hz, 1300W, 12.5 A NEMA 5-15P	14.6 x 12.8 x 24 (371 x 325 x 610)
GP-3MINI		More sanitary than hand polishing reduce potential for contamination by unhygienic hands and towels Virtually eliminate glass breakage reduce glassware costs and hand injuries & claims	(270 x 235 x 530)		33 lbs (14.8 kgs)
	GP-100	• Use anywhere small footprint, lightweight and completely portable • Removable, washable polishing heads replacement heads and champagne flute polishing head available C E	12.8 × 11.8 × 19.7 (325 × 300 × 500)	120V~50/60Hz, 1350W, 12.5 A, NEMA 5-15P	16 x 15 x 22 (406 x 381 x 559)
GP-100		GP-100 VEAR			38 lbs (17.3 kgs)

CLEAN & SANITIZE

CUTLERY CLEANING

Bar Maid™ Cutlery Polishers

	ITEM	FEATURES	PRODUCT DIMS L" X D" X H" (mm)	POWER/PLUG	SHIPPING CARTON L" X D" X H" (mm) SHIPPING WEIGHT
Gar Maid CP-3000	CP-3000-D	Efficient and easy to use Dry and polish warm, wet cutlery right out of the dishwasher Fast payback The CP-7000 dries and polishes up to 7,000 pieces per hour and the CP-3000-D up to 3,000 pieces per hour, significantly reducing labor and other costs associated	22.4 x 20.5 x 17 (569 x 521 x 432)	120V~ 50/60 Hz, 550W, 4.6 A, NEMA 5-15P	36 x 28 x 25 (914 x 711 x 635)
		with hand-polishing • More sanitary Reduces the potential for contact with unhygienic hands and towels • Safe UV-C light sanitize cutlery killing any germs, viruses and bacteria			130 lbs (59 kgs)
	CP-7000	Portable Both the CP-7000 and CP-3000-D have a compact footprint that fits most work tables or the optional CP7C wheeled cart for easy portability and storage Spotless reputation Maintain customer confidence in cleanliness, as spotty or streaky cutlery can give the		120V~ 50/60 Hz,	35 x 30 x 27 (889 x 762 x 686)
	C1 7000	impression it is not clean C C Lower Lowe	25.6 x 24.5 x 19 (650 x 623 x 483) 750W, 6.25 A, NEMA 5-15P		177 lbs (80.3 kgs)

SPECIALTY CLEANING

Bar Maid™ Casino Chip Cleaners

	ITEM	FEATURES	PRODUCT DIMS L" X D" X H" (mm)	POWER/PLUG	SHIPPING CARTON L" X D" X H" (mm) SHIPPING WEIGHT
Bar Maid	CP-3000-D CC	Quaternary Tablet Sanitizer Economical tablet sanitizer (sold separately) is easy to store, dissolve in water according to label directions to prepare sanitizing solution on demand	1 -	120V~ 50/60 Hz, 550W, 4.6 A, NEMA 5-15P	36 x 28 x 25 (914 x 711 x 635)
		Fast payback CHIP CHAMPION models process thousands of chips, dice and tiles per hour. Significantly reducing labor costs of cleaning by hand or expensive chip cleaning services			130 lbs (59 kgs)
	CP-7000 CC	Increased hygiene Routine cleaning reduces potential spread of pathogens and increases chip life as chips look newer longer AUCHARDON CONTROL OF THE PROPERTY OF THE	25.6 x 24.5 x 19 (650 x 623 x 483) 25.6 x 28 x 31 (650 x 711 x 787)	120V~ 50/60 Hz, 750W, 6.25 A, NEMA 5-15P	35 x 30 x 27 (889 x 762 x 686)
		 Portable All CHIP CHAMPION models have a relatively small footprint that fits most work tables or use the optional wheeled cart for easy portability and storage. 			47711 (00.71)
CD 7000 CC		• CP-3000-D CC: 3,000-4,000 chips per hour or 60+ chips per minute			177 lbs (80.3 kgs)
CP-7000 CC		CP-7000 CC: 7000-9,000 chips per hour or 140+ chips per minute CP-7000-S CC with automatic feeder will process more than 10,000 chips per hour or 160+ chips per minute		120V~60 Hz, 750W, 6.25 A, NEMA 5-15P	35 x 30 x 35 (889 x 762 x 889)
		CP-7000-S CC C E c Intertek			192 lbs (87.1 kgs)

CAN OPENERS

Premium Manual Can Opener

winco [°]	ITEM	FEATURES	PRODUCT DIMS L" X D" X H" (mm)	SHIPPING CARTON L" X D" X H" (mm)
	CO-3N	 Includes base, blade, gear and installation kit for mounting on wooden or stainless steel work tables Easily disassembles for cleaning/sanitizing Heavy-duty stainless steel construction Rigid universal mounting base for screw-down or clamp on installation with wooden or stainless steel work tables 19" (482mm) long bar accommodates various sizes of cans up to 16" (406mm) tall Quick change dual-sided tempered knife blade and stainless steel gear 	8 ⁻⁷ / ₁₆ x 4 x 25 ⁻¹ / ₂ (214 x 102 x 648)	26 x 7 x 4 (660 x 178 x 102) SHIPPING WEIGHT 5.6 lbs (2.5 kg)



Standard #1 Manual Can Opener

winco [°]	ITEM	FEATURES	PRODUCT DIMS L" X D" X H" (mm)	SHIPPING CARTON L" X D" X H" (mm)
	CO-1	Includes base, blade, gear and installation kit Rigid universal mounting base for screw-down to a wooden or stainless steel work table 13" (330mm) long bar accommodates any size can up to 10" (254mm) tall Extra-durable dual-sided knife blade and gear are interchangeable with most other can opener brands	9 x 4 x 18 (229 x 102 x 457)	20 x 5 x 10.25 (508 x 127 x 260) SHIPPING WEIGHT 10.4 lbs (4.7 kg)

Meat Processing

Heavy-Duty Cast Iron Meat Grinder

KATTEX [™]	ITEM	FEATURES	PRODUCT DIMS L" X D" X H" (mm)	SHIPPING CARTON L" X D" X H" (mm)
	MG-10	 Large 3" by 4" (76 x102 mm) hopper opening Heavy-duty cast iron construction with food-safe tinned coating Durable cast iron grinding knife Easy to crank handle with heavy-duty nylon bearing for long life Two (2) grinding plates: medium grind 3/16" (4mm), coarse grind 5/16" (8mm) Sausage stuffing kit with three (3) stuffing tubes: 9/16" (14 mm), 3/4" (19 mm), & 15/16" (24 mm), stuffing star, and flange Clamp base easily secures to countertop or work surface 	10 x 4-1/4 x 8-7/8 (254 x 108 x 226)	4.25 x 6.5 x 10.25 (108 x 165 x 260) SHIPPING WEIGHT 5.5 lbs (2.5 kg)

Heavy-Duty Burger Patty Press with Interchangeable Plates

KATTEX	ITEM	FEATURES	PRODUCT DIMS L" X D" X H" (mm)	SHIPPING CARTON L" X D" X H" (mm)
NAMEA	HBP-3	Heavy-duty anodized aluminum construction with stainless steel press bowls and press plates Manual single-lever operation for quick, easy press-and release uniform patties Interchangeable 4" (100mm) and 5" (130mm) press plates & bowls; removal tool included Built-in patty paper holder, and includes 500 each of both 4" and 5" diameter patty paper	10 x 9-1/2 x 12-3/4 (254 x 241 x 324)	14.2 × 10.6 × 15.4 (361 × 269 × 391) SHIPPING WEIGHT 18.1 lbs (8.2 kg)



CUTTERS & SLICERS

Quick-Slice Fruit & Vegetable Slicer

KATTEX [™]	ITEM	FEATURES	PRODUCT DIMS L" X D" X H" (mm)	SHIPPING CARTON L" X D" X H" (mm)
	FVS-1	 Aluminum construction with 9-1/4" stainless steel adjustable blade Adjustable thickness gauge - select from 1/16" (1mm) up to 1/2"(12mm) thick slicing Accommodates fruits/vegetables up to 4" diameter and 5-1/2" in length Mounting bracket included - mounts directly to work surface, or on the cutting board mount (CBM-1218) 	16 x 8-11/ ₁₆ x 16 (406 x 220 x 406)	13 x 13.2 x 13.4 (330 x 335 x 340) SHIPPING WEIGHT 12.1 lbs (5.5 kgs)



Precise-Slice Tomato Slicers

	ITEM	DESCRIPTION	FEATURES	PRODUCT DIMS L" X D" X H" (mm)	SHIPPING CARTON L" X D" X H" (mm)
KATTEX	TTS-188	3/16" Cut w/ Straight Blade	,		16.54 x 8.27 x 9.45
	TTS-188S	3/16" Cut w/ Serrated Blade		16-½ x 8-¼ x 9-½ (420 x 210 x 240)	(420 x 210 x 240)
	TTS-250	1/4" Cut w/ Straight Blade			SHIPPING WEIGHT
	TTS-250S	1/4" Cut w/ Serrated Blade			9.3 lbs (4.2 kgs)

Quick-Slice Lettuce Cutter

KATTEX [™]	ITEM	DESCRIPTION	FEATURES	PRODUCT DIMS L" X D" X H" (mm)	SHIPPING CARTON L" X D" X H" (mm)
	TLC-1	1" x 1" Cut	Aluminum frame with easy-grip handle Stainless steel blade with 49 square cuts Cuts lettuce into 1" x 1" slices in less than 1 minute Rubber feet prevent slipping/scratching on work surface 7" x 7" cutting area	13 x 18 x 20 (330 x 457 x 508)	12.5 x 12 x 15 (318 x 305 x 381) SHIPPING
			NSF		17.8lbs (8.1 kgs)

Quick-Slice Onion/Fruit/Vegetable Slicers

KATTEX	ITEM	DESCRIPTION	FEATURES	PRODUCT DIMS L" X D" X H" (mm)	SHIPPING CARTON L" X D" X H" (mm)
	OS-188	3/16" Cut	Aluminum construction with stainless steel blades Unique lever-handle allows for quick and easy operation Sturdy base with non-skid feet Two blades included can be stacked to create a finer cut	19 x 10 x 19	15.35 x 8.86 x 13.78 (390 x 225 x 350)
	00.250	1/4" 0 :	• 4-1/2" x 3-3/4" cutting area	(483x 254 x 483)	SHIPPING WEIGHT
	OS-250	1/4" Cut	NSF		17.8 lbs (8.1 kgs

CUTTERS & SLICERS

Quick-Slice Cheese Slicers

KATTEX**	ITEM	DESCRIPTION	FEATURES	PRODUCT DIMS L" X D" X H" (mm)	SHIPPING CARTON L" X D" X H" (mm)
	TCT-375	3/8" Cut	Cast aluminum construction with stainless steel wires Cutting area accommodates 1/3 of a 5 lb cheese block		12.68 x 6.77 x 4.45 (322 x 172 x 113)
	TCT-750	3/4" Cut	Cut cheese sticks, cubes, or slices Cleaning brush included NSF.	13¼ x 6¾ x 4½ (335 x 170 x 115)	SHIPPING WEIGHT 4.2 lbs (1.9 kgs)

Quick-Slice Choppers/Dicers

KATTEX	ITEM	DESCRIPTION	FEATURES	PRODUCT DIMS L" X D" X H" (mm)	SHIPPING CARTON L" X D" X H" (mm)
NAILEX	HCD-250	1/4" Cut	Cast aluminum construction with stainless steel blades		8.5 x 8.5 x 19.9 (215 x 215 x 505)
	HCD-375	3/8" Cut	Sturdy base with non-skid feet 3-3/8" x 3-3/8" cutting area	$7^{-15}/_{16} \times 7^{-15}/_{16} \times 18^{-1/2}$ (200 x 200 x 470)	SHIPPING WEIGHT
	HCD-500	1/2" Cut			7.1 lbs (3.2 kgs)

Quick-Slice Fruit Wedge Slicers

Κ ΔΤΓΕΥ"	ITEM	DESCRIPTION	FEATURES	PRODUCT DIMS L" X D" X H" (mm)	SHIPPING CARTON L" X D" X H" (mm)
FWS-6	FWS-6	6-Wedge	Aluminum construction with sharp stainless steel blades that minimize squeezing and bruising Sturdy base with non-skid feet	7- ¹⁵ / ₁₆ x 7- ¹⁵ / ₁₆ x 18- ¹ / ₂	8.5 x 8.5 x 19.9 (215 x 215 x 505)
	FWS-8	8-Wedge	• 3-1/2" diameter cutting area	(200 x 200 x 470)	SHIPPING WEIGHT 5.7 lbs (2.6 kgs)



CUTTERS & SLICERS

Quick-Slice French Fry Cutters - Heavy-Duty

KATTEX™	ITEM	DESCRIPTION	FEATURES	PRODUCT DIMS L" X D" X H" (mm)	SHIPPING CARTON L" X D" X H" (mm) SHIPPING WEIGHT
	HFC-250	1/4" Cut	Press down on the short throw handle with comfortable grip for uniform cuts in one smooth stroke Extremely durable cast iron body with stainless steel		13.4 x 8.7 x 14.4 (340 x 222 x 365) 12.7 lbs (5.8 kgs)
4	HFC-375	3/8" Cut	components • Affix to counter or wall mount; wall bracket sold separately • 3-3/8" x 3-3/8" cutting area	8 x 14 x 16¾ (203 x 356 x 426)	13.4 x 8.7 x 14.4 (340 x 222 x 365) 13.6 lbs (6.2 kgs)
	HFC-500	1/2" Cut	Accessories to modify cut sizes and styles sold separately ISF.		13.4 x 8.7 x 14.4 (340 x 222 x 365) 13.3 lbs (6 kgs)

French Fry Cutters - Medium-Duty

VV. inco	ITEM	DESCRIPTION	FEATURES	PRODUCT DIMS L" X D" X H" (mm)	SHIPPING CARTON L" X D" X H" (mm)
winco	FFC-250	1/4" Cut			19.9 x 8.7 x 8.5 (505 x 220 x 215)
	FFC-375	3/8" Cut	Made of heavy-duty cast iron and fitted with sharp stainless steel blades for even slicing Ergonomic handle for easy operation, and sturdy legs for	8 x 14 x 16-3/4 (203 x 356 x 426)	SHIPPING WEIGHT
	FFC-500	1/2" Cut	stability on countertop/work surfaces		11.6 lbs (5.3 kg)






Wall Bracket Mount available for French Fry Cutters Item **HFC-BK**



MIXERS

Commercial Planetary Mixers

. III	ITEM	DESCRIPTION	FEATURES	PRODUCT DIMS L" X D" X H" (mm)	POWER / PLUG	SHIPPING CARTON L" X D" X H" (mm) SHIPPING WEIGHT
SPECTRUM	EMP-10	40.01	Heavy-duty die cast iron construction Gear-driven, high torque transmission	15- ¹ / ₈ x 18 x 24- ¹ / ₈	110V 50/60 Hz 750W 1HP 7A, NEMA 5-15P	19.9 x 18.7 x 29.9 (505 x 475 x 760)
-25		10 Qt	 Large capacity 304 stainless steel bowl with safety guard and interlock bowl lift 	(383 x 456 x 612)		99.2 lbs (45 kgs)
	EMB 20	20.01	(3) three fixed mixing speeds Manual resettable thermal overload protection	19- ⁷ / ₈ x 21- ¹¹ / ₁₆ x 29- ³ / ₄	110V 50/60 Hz	24 x 22.6 x 35.6 (610 x 575 x 905)
	EMP-20	20 Qt	Industry standard #12 attachment hub (EMP-20 & EMP-30) Wire whip, aluminum flat beater, & spiral dough hook attachments	(505 x 550 x 735)	1100W 1.5HP 10A, NEMA 5-15P	188.5 lbs (85.5 kgs)
EMP-20			Non-slip rubber feet	23- ¹³ / ₁₆ x 24- ¹ / ₂ x 44- ¹³ / ₁₆	110V 50/60 Hz 1500W 2HP 14A, NEMA 5-15P	28 x 26.4 x 50 (710 x 670 x 1270)
	EMP-30	30 Qt	Intertek Intertek	(605 x 620 x 1138)		345.1 lbs (156.5 kgs)



BLENDERS

68 oz (2 L) Large Capacity Commercial Blender

	ITEM	FEATURES	PRODUCT DIMS L" X D" X H" (mm)	POWER/PLUG	SHIPPING CARTON L" X D" X H" (mm)
Bar Maid	XLB-1000	 68 oz (2 L), break-resistant and BPA-free Tritan™ container High-performance 2 hp motor; unique high-impact blades Metal-to-metal coupling; easy to operate "PULSE" "ON /OFF" paddle controls & variable speed control dial Container/pitcher is heat-resistant up to 226°F (108°C); reduce pressure by removing cap in the lid Removable container cover and cap for adding/blending ingredients mid-cycle 11-1/2" tamper included – fits through lid opening and reaches 	$8^{-11}/_{16} \times 9^{-13}/_{16} \times 19^{-15}/_{16}$ $(220 \times 249 \times 490)$	120V~60Hz, 1450W, 12.1A, NEMA 5-15P	12.8 × 10.4 × 14.5 (325 × 265 × 368)
		full length of container to blend/stir while mixing • All parts [except bases & blade fixing block] are dishwasher safe			SHIPPING WEIGHT
				Intertek BPA Tritan™ container	

44 oz (1.25 L) 2-Speed Quiet Bar Blender

Bar Maid'	ITEM	FEATURES	PRODUCT DIMS L" X D" X H" (mm)	POWER/PLUG	SHIPPING CARTON L" X D" X H" (mm)
	*	 44 oz (1.25 L), break-resistant and BPA-free Tritan™ container Quiet, high-performance 1/2 hp self-lubricating motor; uniquely designed high-impact blades HIGH/LOW toggle switch for precise consistency control Blade is removable for easy cleaning 	7 x 7- ⁷ /16 x 15- ⁷ /16	120V~60Hz,	6.5 × 8 × 15.25 (165 × 203 × 387)
	XLB-44	Non-skid feet securely grip the surface for stable operation Removable container cover and cap for adding/blending	(178 x 189 x 392)	400W, 3.5A, NEMA 5-15P	SHIPPING WEIGHT
		ingredients mid-cycle Comparison of the container cover and cap for adding/ blending ingredients mid-cycle Comparison of the container cover and cap for adding/ blending ingredients mid-cap for adding ingr			5.5 lbs (2.5 kgs)

SEALING EQUIPMENT

Manual Impulse Bag Sealer

	ITEM	FEATURES	PRODUCT DIMS L" X D" X H" (mm)	POWER / PLUG	SHIPPING CARTON L" X D" X H" (mm)
SPECTRUM	EBS-400M	Seals in 0.2 to 3 seconds Compatible with rolled, embossed, flat or zipper vacuum bags with a thickness up to 1/32"(0.5mm) Adjustable timer with indicator light lets you know when seal is ready	20- ⁷ / ₈ x 3- ⁵ / ₈ x 12	120V~50/60Hz, 480W, 4A, NEMA 5-15P	22.7 x 4.1 x 7.3 (577 x 104 x 185)
CORN CORN		No warm-up time making it easy to seal as needed Made of durable aluminum and iron	(530 x 92 x 305)	*220V~50/60Hz,	SHIPPING WEIGHT
	EBS-400M-I	C E		480W, 2.2A, CEE 7/7	15 lbs (6.8 kgs)

Vacuum Sealer

winco° "	ITEM	FEATURES	PRODUCT DIMS L" X D" X H" (mm)	POWER / PLUG	SHIPPING CARTON L" X D" X H" (mm)
SPECTRUM EVPM-12	Compact design with large 3-gallon capacity vacuum chamber Dry vacuum pump and easy-to-use touch controls with adjustable vacuum & seal times, or instant-seal function Stainless steel body construction	14- ³ / ₁₆ x 16- ³ / ₄ x 15- ¹ / ₄ (359 x 425 x 388)	120~ 60Hz, 630W, 5.25A,	16.9 x 14.1 x 13.6 (429 x 359 x 345)	
		Heavy-duty transparent lid; dome adds to inner chamber height allowing larger items to fit for sealing	(339 x 423 x 300)	NEMA 5-15P	SHIPPING WEIGHT
		Intertek Intertek			59.7 lbs (27.1 kgs)

SOUS VIDE COOKERS

Immersion Circulators

SPECTRUM	ITEM	FEATURES	PRODUCT DIMS L" X D" X H" (mm)	POWER / PLUG	SHIPPING CARTON L" X D" X H" (mm) SHIPPING WEIGHT
	ESVI-1800	 Precise temperature accuracy: +1°F (0.5°C) Temperature range: 41°F to 210°F (5°-99°C) Timer setting range: 5 minutes to 99 hours LED display: Optional °F / °C, with last temperature and time memory when turned on 	8- ⁷ / ₈ x 7- ¹ / ₂ x 13	110-120V~60Hz, 1800W, 15A,	8.5 x 7.9 x 15.2 (215 x 200 x 385)
	E3VI-1000		(174 x 112 x 328)	NEMA 5-15P or NEMA 5-20P (Canada)	7.28 lbs 3.3 kgs
	 High wattage for faster heating and recovery Low water level detection and alarm Quick release fastening screw for fast cleaning 	3-11/16 x 6-9/16 x 12-7/8	110-120V~60Hz, 900W, 7.5A,	7.5 x 4.7 x 14.2 (190 x 120 x 360)	
	ESVI-1	• Attached clamp adjusts to fit over container	(94 x 167 x 326)	NEMA 5-15P	4.4 lbs (2 kgs)

Thermal Circulator

winco° "	ITEM	FEATURES	PRODUCT DIMS L" X D" X H" (mm)	POWER/PLUG	SHIPPING CARTON L" X D" X H" (mm)
SPECTRUM	ESVC-28	Wire clip on side conveniently holds lid when open Built-in faucet and drain for easy water removal Included tray with 8 slots for cooking multiple vacuum sealed portions	22-½x 17- ⁷ / ₁₆ x 12- ³ / ₁₆	110-120V~60Hz, 1800W, 15A,	26 x 20.5 x 14.4 (660 x 520 x 365)
	E3VC-26	Maximum volume capacity: 7.4 gallons (28L)	(571 x 442 x 308)	NEMA 5-15P or NEMA 5-20P (Canada)	SHIPPING WEIGHT
		ntertek Intertek		(Canada)	18.7 lbs (8.5 kgs)



COOKING RANGES

Drop-In Induction Cookers

	ITEM	FEATURES	PRODUCT DIMS L" X D" X H" (mm)	POWER/PLUG	SHIPPING CARTON L" X D" X H" (mm) SHIPPING WEIGHT
SPECTRUM	EIDS-18	Powder-coated steel body construction Compact drop-in-counter design that can be flush, recessed, or mounted with optional trim ring Easy to use digital control with ten (10) power wattage levels from warming to cooking for optimal cooking efficiency, control & speed		120V~60Hz, 1800W, 15A, NEMA 5-15P	13.4 × 12.6 × 3.9 (340 × 320 × 100)
	EIDS-18C (Canada)	 Remote control panel provided with 36" (915mm) quick connect cord High-impact and high-heat resistant 11-13/16" x 11-13/16" (299mm x 299mm) glass-ceramic cooking surface Accommodates pan sizes between 4-1/2" (114 mm) to 10-1/2" (267mm) Small-article and pan detection 	12-5/8 x 13-7/16 x 3-7/8 (320 x 340 x 98)	120V~60Hz, 1800W, 15A, NEMA 5-20P	
	EIDS-34	Timer up to 150 min (2-1/2 hours) Auto safety shut-off Linertek EIDS-18 Linertek EIDS-34 EIDS-34		*240V~60Hz, 3400W, 14A, NEMA 6-20P	27.7 lbs (12.6 kgs)

Countertop Induction Cookers

	ITEM	FEATURES	PRODUCT DIMS L" X D" X H" (mm)	POWER/PLUG	SHIPPING CARTON L" X D" X H" (mm) SHIPPING WEIGHT
SPECTRUM	EICS-18	 Stainless steel body construction Compact, easy-to-clean, portable Easy to use digitally controlled wattage and temperature from warming to cooking for optimal cooking efficiency, control & speed 			17.7 x 14.2 x 5.1 (450 x 360 x 129)
	EICS-18C	High-impact and high-heat resistant 11-13/16" x 11-13/16" (299mm x 299mm) glass-ceramic cooking surface	14-3/ ₁₆ x 18-1/ ₈ x 5-1/ ₈	120V~60Hz,	
6	(Canada)	 Accommodates pan sizes between 4-1/2" (114 mm) to 10-1/2" (267mm) Small-article and pan detection Timer up to 150 min (2-1/2 hours) 	(360 x 460 x 129)	1800W, 15A, NEMA 5-20P	
	EICS-34	• Auto safety shut-off • Auto safety shut-off • Intertek • Intertek • EICS-18 • EICS-18C • EICS-34		*240V~60Hz, 3400W, 14A, NEMA 6-20P	37.5 lbs (17 kgs)

Economy Countertop Induction Cooker

	ITEM	FEATURES	PRODUCT DIMS L" X D" X H" (mm)	POWER/PLUG	SHIPPING CARTON L" X D" X H" (mm)
winco	EIC-400E	Up to 1800 watts of continuous heat to cook everything from a low simmer to a rolling boil Easy-touch controls with adjustable power levels (1-10) Ceramic glass surface with small-article and pan detection, 4-3/4"-10-1/4" induction cookware Durable stainless steel and plastic body construction Timer up to 180 min. (3 Hours)	11-¾ x 15-¾ x 2-¾ (299 x 400 x 70)	120V~60Hz, 1800W, 15A, NEMA 1-15P	18.1 x 13.6 x 4.6 (460 x 345 x 117) SHIPPING WEIGHT 13.3 lbs (6 kgs)

Portable Butane Gas Stove

ITEM	ITEM	FEATURES	PRODUCT DIMS L" X D" X H" (mm)	POWER	SHIPPING CARTON L" X D" X H" (mm)
winco	PGS-1K	Single, top-quality solid brass burner, built-in pot support and wide base for stability Manually adjustable heat range with up to 9,500 BTU of power Comes with a black impact-resistant hard plastic carrying case for easy transport Automatic gas shut-off safety feature Uses standard 8 oz Butane DOT-2P canister (sold separately)	13- ³ / ₈ x 10- ³ / ₄ x 4- ¹ / ₄ (340 x 273 x 108)	9,500 BTUs	13.4 x 11 x 4.5 (340 x 280 x 115) SHIPPING WEIGHT 5.2 lbs (2.4 kgs)

COOKING RANGES

Gas Stock Pot Stove, Floor Use

winco 🆠	ITEM	DESCRIPTION	FEATURES	PRODUCT DIMS L" X D" X H" (mm)	POWER	SHIPPING CARTON L" X D" X H" (mm)
SPECTRUM NGS	NGSP-1	18" Gas Stock Pot Stove with	High performance single (1) grate with three (3) concentric ring burners Dual infinite heat controls Stainless steel body, legs and drip pan Heavy duty cast iron grate Standing pilot ignition system with stainless steel pilots and pilot tubes	18 x 21- ³ / ₈ x 25 ³ / ₄ (455 x 543 x 653)	80,000 BTU/HR	20.9 x 27.6 x 24 (530 x 700 x 610)
		2 Burners	3/4" rear gas connection with regulator Convenient storage area in cabinet		BTO/FIK	SHIPPING WEIGHT
TT.			• Conversion kit allows the use of propane or natural gas			132 lbs (60 kgs)





GRILLS & GRIDDLES

Countertop Gas Charbroilers, Natural / LP

	ITEM / DESCRIPTION	FEATURES	PRODUCT DIMS L" X D" X H" (mm)	POWER	SHIPPING CARTON L" X D" X H" (mm) SHIPPING WEIGHT
	NGCB-24R	High performance burners, each with output of 35,000 BTUH Infinite heat controls	24 x 34- ⁷ / ₁₆ x 15-½	70,000	27.6 x 33.5 x 19.3 (700 x 850 x 490)
SPECTRUM	24" Gas Broiler, 2 Burners	Stainless steel 10 gauge radiant burner covers; field convertible briquette rock kits sold separately Stainless steel insulated double-wall body, grease tray	(610 x 875 x 394)	BTU/HR	154 lbs (70 kg)
90 9	NGCB-36R	 and adjustable legs (4" to 6"); non-skid feet Heavy-duty reversible cast iron grate, adjusts to three (3) height positions 	36 x 34- ⁷ / ₁₆ x 15-½	105,000	39.4 x 33.5 x 19.3 (1000 x 850 x 490)
NGCB-24R	36" Gas Broiler, 3 Burners	5" cool-touch stainless steel front plate rail provides safety and knob protection 3-1/2" full-width grease trough Steel fine pilot is pitted and the steel st	(915 x 875 x 394)	BTU/HR	220 lbs (100 kg)
	NGCB-48R	Standing pilot ignition system with stainless steel pilots and pilot tubes, one per burner 3/4" rear gas connection with regulator Conversion kit allows the use of propane or natural gas	48 x 34- ⁷ / ₁₆ x 15-½	140,000	51.2 x 33.5 x 19.3 (1300 x 850 x 490)
	48" Gas Broiler, 4 Burners	SANITATION SANITATION	(1220 x 875 x 394)	BTU/HR	277 lbs (126 kg)

Countertop Gas Hot Plates, Natural / LP

	ITEM / DESCRIPTION	FEATURES	PRODUCT DIMS L" X D" X H" (mm)	POWER	SHIPPING CARTON L" X D" X H" (mm) SHIPPING WEIGHT
	NGGD-24M	High performance burners, each with output of 30,000 BTUH Infinite heat controls	24 x 34- ⁷ / ₁₆ x 15-½	60,000	27.6 x 33.5 x 19.3 (700 x 850 x 490)
SPECTRUM	24" Gas Griddle, 2 Heat Zones	5" wide cool-touch stainless steel front plate rail provides safety and knob protection	(610 x 950 x 394)	BTU/HR	196 lbs (89 kg)
2	NGGD-36M	Stainless steel insulated double-wall body, grease tray and adjustable legs (4" to 6"); non-skid feet 3/4" polished steel griddle plate with side and back	36 x 34- ⁷ / ₁₆ x 15-½	90,000	39.4 x 33.5 x 19.3 (1000 x 850 x 490)
1 - 0-	36" Gas Griddle, 3 Heat Zones	3-1/2" full width grease trough Standing pilot ignition system with stainless steel	(915 x 950 x 394)	BTU/HR	284 lbs (129 kg)
NGGD-24M	NGGD-48M	pilots and pilot tubes, one per burner • 3/4" rear gas connection with regulator • Conversion kit allows the use of propane or natural gas	48 x 34- ⁷ / ₁₆ x 15- ¹ / ₂	120,000	51.2 x 33.5 x 19.3 (1300 x 850 x 490)
	48" Gas Griddle, 4 Heat Zones	SANITATION (Signal Control Con	(1,219 x 950 x 394)	BTU/HR	355 lbs (161 kg)



GRILLS & GRIDDLES

Countertop Gas Hot Plates, Natural / LP

	ITEM / DESCRIPTION	FEATURES	PRODUCT DIMS L" X D" X H" (mm)	POWER	SHIPPING CARTON L" X D" X H" (mm) SHIPPING WEIGHT
Winco SPECTRUM	NGHP-2	High performance burners, each with output of 25,000 BTUH	12 x 34-1/8 x 15	50,000	15.7 x 33.5 x 17.3 (400 x 850 x 440)
SPECTRON	12" Hot Plate, 2 Burners	Infinite heat controls Stainless steel body, removable drip pan, and adjustable legs (4" to 6"); non-skid feet	(305 x 87 x 381)	BTU/HR	79 lbs (36 kgs)
0-0	NGHP-4	Heavy-duty 12" x 12" cast iron grates 5" wide cool-touch stainless front steel plate rail provides safety and knob protection	24x 34-1/8 x 15	100,000	27.6 x 33.5 x 17.3 (700 x 850 x 440)
	24" Hot Plate, 4 Burners	Standing pilot ignition system with stainless steel pilots and pilot tubes, one per burner 3/4" rear gas connection with regulator	(610 x 87 x 381)	BTU/HR	132 lbs (60 kgs)
NGHP-2	NGHP-6	Conversion kit allows the use of propane or natural gas	36x 34-1/8 x 15	150,000	39.4 x 33.5 x 17.3 (1000 x 850 x 440)
	36" Hot Plate, 6 Burners	SANITATION SANITATION	(915 x 87 x 381)	BTU/HR	198 lbs (90 kgs)

Countertop Electric Griddles

	ITEM / DESCRIPTION	FEATURES	PRODUCT DIMS L" X D" X H" (mm)	POWER / PLUG	SHIPPING CARTON L" X D" X H" (mm) SHIPPING WEIGHT
winco*	EGD-16M	Solid 1/2" thick polished steel plate for fast heat up and high heat retention	16 x 19-1/8 x 12-7/8	120V 50/60 Hz 1750W 14.6A, NEMA 5-15P or	24 x 19.3 x 12.3 (610 x 490 x 312)
SPECTRUM	16" Griddle, 1 Heat Zone	Heavy gauge stainless steel body with 3" high backsplash; sides taper back to front Large-volume removable grease drawer with	(406 x 486 x327)	NEMA 5-20P (Canada)	53 lbs (24 kgs)
mann Tunna	EGD-24M	weep hole and baffle • Heavy duty, stainless steel adjustable legs for	24 x 21-3/4 x 12-7/8	*208/240V~ 50/60 Hz, 4200/5600W,	21.8 x 24.5 x 11.1 (554 x 621 x 281)
0	24" Griddle, 2 Heat Zones	stability • Compatible for 1-phase or 3-phase operation (field convertible EGD-24M & EGD-36M)	(610 x 551 x 327)	20.2/23.4A, 1-phase, NEMA L6-30P	116.84 lbs (53 kg)
EGD-24M	EGD-36M	• 3-1/4" full width grease trough	36 x 21-3/4 x 12-7/8	*208/240V~ 50/60	38.6 x 24 x 11.8 (980 x 610 x 300)
	36" Griddle, 3 Heat Zones	Intertek Intertek	(913 x 551 x 327)	Hz, 6300/8400W, 30.29/35A, 1-phase	159.61 lbs (72.4 kg)



GRILLS & GRIDDLES

Electric Countertop Sandwich Grills with Flat Plates

winco [°]	ITEM	DESCRIPTION	FEATURES	PRODUCT DIMS L" X D" X H" (mm)	POWER/PLUG	SHIPPING CARTON L" X D" X H" (mm) SHIPPING WEIGHT
	ESG-1	Single Grill	Stainless steel construction; flat cast iron grill surface Hinged balanced top plate adjusts to	17 x 12 x 8	120V~50/60Hz, 1750W, 15A,	22 x 18.4 x 12.8 (559 x 467 x 324)
	E3G-1 Single Grill	Siligle Grill	food thickness Removable crumb and grease tray Power and ready light(s)	(432 x 305 x203)	NEMA 5-15P	46.6 lbs (21.2 kgs)
ESG-1	FCC 2	D. H. C. III	Includes steel-bristle brush w/wooden handle for cleaning Adjustable thermostat up to 600°F (315°C)	22-1/2 x 12 x 8	120V~50/60Hz,	27.75 x 18.5 x 13 (705 x 470 x 330)
	ESG-2 Double Grill		Intertek Intertek	(572 x 305 x 203)	1750W, 15A (x2), NEMA 5-15P (x2)	57 lbs (25.9 kgs)

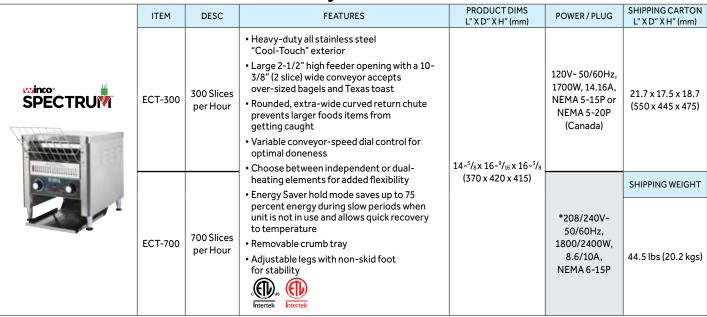
Electric Countertop Panini Grills with Ribbed Plates

	ITEM	DESCRIPTION	FEATURES	PRODUCT DIMS L" X D" X H" (mm)	POWER/PLUG	SHIPPING CARTON L" X D" X H" (mm) SHIPPING WEIGHT
EPG-1C	EPG-1C	Single Grill	Stainless steel construction; ribbed cast iron grill surface Hinged balanced top plate adjusts to food thickness	16- ¹ / ₈ x 14- ³ / ₄ x 9- ³ / ₄	120V~50/60Hz, 1750W, 14.6A,	14.75 x 16.1 x 9.75 (375 x 410 x 248)
	EPG-1C Single Grill	Removable crumb and grease tray Power and ready light(s) Intertek Intertek	(410 x 375 x 248)	NEMA 5-15P	63.3 lbs (28.7 kgs)	
	EPG-2 Double Grill	Double Grill	 EPG-1C: Includes steel-bristle brush w/plastic handle for cleaning Adjustable temperature up to 570°F (298°C) 	22-½ x 12 x 8	120V~50/60Hz,	27.75 x 18.5 x 13 (705 x 470 x 330)
		 EPG-2: Includes steel-bristle brush w/wooden handle for cleaning Adjustable thermostat up to 600°F (315°C) 	(572 x 305 x 203)	1750W, 15A (x2), NEMA 5-15P (x2)	64 lbs (29 kgs)	



TOASTERS

Conveyor Toasters



Easy-load rack with large & high feeder opening accepts over-sized bagels and Texas toast

Choose between independent or dualheating elements for added flexibility

Front return chute and removable crumb tray



Heavy-duty all stainless steel "Cool-Touch" exterior

Variable conveyorspeed dial control for optimal doneness

Adjustable legs with non-skid feet for stability





OVENS

Electric Countertop Pizza Oven

winco.	ITEM	FEATURES	PRODUCT DIMS L" X D" X H" (mm)	POWER/PLUG	SHIPPING CARTON L" X D" X H" (mm)
	EPO-1	Heats up to 600°F (315°C); dual independently controlled heating elements 60-minute timer with bell includes "Stay On" feature Pizza tray handle folds for storage Includes crumb tray	20 ⁻⁷ / ₈ x 14- ³ / ₄ x 9- ¹ / ₄	120V~50/60Hz, 1500W, 12.5A,	23.2 x 21.7 x 9.3 (590 x 550 x 235)
		• Fits up to 12" diameter pizza	(530 x 375 x 235)	NEMA 5-15P	SHIPPING WEIGHT
		Intertek Intertek			26.9 lbs (12.2 kgs)

Multi-Function Ovens (Salamander / Baker / Oven)

BENCH SATE AND SATE A	ITEM	DESCRIPTION	FEATURES	PRODUCT DIMS L" X D" X H" (mm)	POWER/PLUG	SHIPPING CARTON L" X D" X H" (mm) SHIPPING WEIGHT
	54012	12"x 3"	Adjustable thermostat with temperature range of 90°-550°F Tolk in the state of the state o	23 x 17 x 11-1⁄4	120V~60Hz, 1750W, 14.6A,	20 x 25 x 12 (508 x 635 x 305)
	34012	Opening	Fully insulated stainless steel construction Independent top & bottom heater switches 60 minute timer with "Stay On" feature	(584 x 432 x 254)	NEMA 5-15P	40 lbs (18.1 kgs)
	54016	16"x 3"	• Adjustable 3" legs • Fits 12" pizza (54012), or 16" pizza (54016)	27 x 17 x 11-1/4	120V~60Hz, 1750W, 14.6A,	24 x 29 x 12 (610 x 737 x 305)
	34016	Opening	Intertek Intertek	(686 x 432 x 254)	NEMA 5-15P	55 lbs (25 kgs)



Adjustable thermostat with temperature range of 90°-550°F (32°-288°C)

Independent top & bottom heater switches

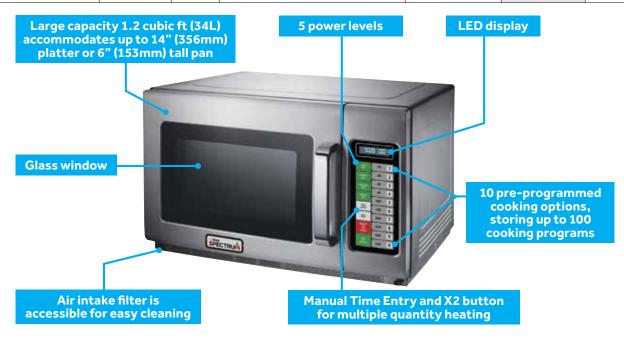
Electric Countertop Convection Ovens

	ITEM	DESCRIPTION	FEATURES	PRODUCT DIMS L" X D" X H" (mm)	POWER/PLUG	SHIPPING CARTON L" X D" X H" (mm) SHIPPING WEIGHT
winco*	ECO-250	Quarter-Size,	Stainless steel construction Heat settings range from 150°F to 500°F (65°C to 260°C)	18- ³ / ₄ x 19- ⁷ / ₈ x 15	120V~60Hz, 1440W, 12A,	18.7 x 21.3 x 14.6 (475 x 540 x 370)
ECO-500	200-230	0.8 Cubic Ft	Built-in 120 minute timer with "Stay On" feature Dual pane tempered glass door	(477 x 505 x 381)	NEMA 5-15P	34.83 lbs (15.8 kgs)
	ECO-500	Half-Size, 1.5	Spacious interior includes 3 chrome wire shelves Whisper quiet circulation for even heating	22-½ x 22-¾ x 17-¾	120V~60Hz,	22.8 x 22.6 x 15.9 (580 x 575 x 405)
	ECO-500	Cubic Ft	Intertek Intertek	(572 x 579 x 451)	1600W, 13.3A, NEMA 5-15P	39.68 lbs (18 kgs)

MICROWAVES

Heavy-Duty Touch Control Microwaves

	i .			Ĭ	ì	ì
	ITEM	DESC	FEATURES	PRODUCT DIMS L" X D" X H" (mm)	POWER/PLUG	SHIPPING CARTON L" X D" X H" (mm)
SPECTRUM	EMW-1800AT	1800 W	Stainless steel with glass door and lighted interior provides visibility during operation Large capacity 1.2 cubic feet (34L) accommodates a 14" (356mm) platter 5 power levels for consistent results Manual time and power option, plus 2X quantity button for multiple portions	22- ⁵ / ₈ x 20- ³ / ₄ x 14- ¹ / ₂	*208/230V~60Hz, 1800W, 8.6A, NEMA 6-20P	25.2 x 22 x 17.8 (641 x 559 x 451)
			10 pre-programmed cooking options, storing up to 100 cooking programs	(574 x 526 x 368)		SHIPPING WEIGHT
	EMW-2100BT	2100BT 2100W	• 3-stage cooking with one-touch programming cutus Intertek		*208/230V-60Hz, 2100W, 10A, NEMA 6-20P	75.6 lbs (34.3 kgs)

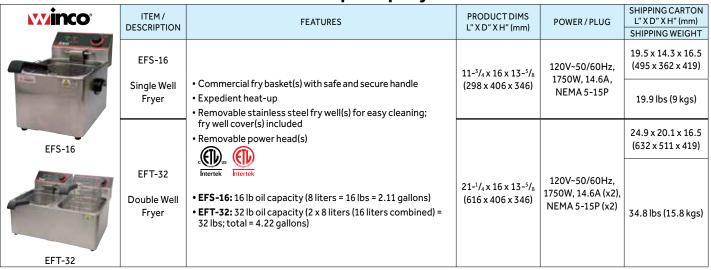


Microwaves - 1000 Watts

SPECTRUM SPECTRUM EMW-1000SD	ITEM	DESCRIPTION	FEATURES	PRODUCT DIMS L" X D" X H" (mm)	POWER / PLUG	SHIPPING CARTON L" X D" X H" (mm) SHIPPING WEIGHT
	EMW-1000ST	Touch Control	1,000 watts of cooking power for quick heating Motor driven bottom antenna for efficient energy distribution and consistent results	20 ¹ / ₈ x 17 x 12 ¹ / ₄	120V~60Hz, 1000W, 12A,	22.9 x 18.8 x 15 (581 x 478 x 380)
	EMW-100031	Microwave	Engineered for commercial kitchen use Stainless steel interior with bottom ceramic plate	(511 x 432 x 311)	NEMA 5-15P	35.7 lbs (16.2 kgs)
	EMW 10005D	Dial Control	 Ample 0.9 cubic feet (25 L) oven capacity Accommodates 12" (30.5 cm) diameter platter Backlit LED display 	20-1/2 x 18 x 12-5/ ₁₆	120V~60Hz,	20.5 x 17.9 x 12.3 (521 x 455 x 312)
	EMW-1000SD	Microwave	• Interior oven light c us listed lintertek	(521 x 457 x 313)	1000W, 12A, NEMA 5-15P	44.1 lbs (20 kgs)

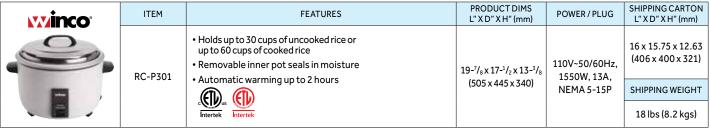
FRYERS

Countertop Deep Fryers



RICE COOKERS & WARMERS

Electric 30-Cup Rice Cooker



Electric 30-Cup Rice Cooker & Warmer with Hinged Lid

	ITEM	FEATURES	PRODUCT DIMS L" X D" X H" (mm)	POWER / PLUG	SHIPPING CARTON L" X D" X H" (mm)
winco'	RC-S301	Holds up to 30 cups of uncooked rice or up to 60 cups of cooked rice Fingerprint-proof satin finish; heavy-duty stainless steel body Removable non-stick inner pot seals in moisture	19 x 15- ⁵ / ₈ x 13- ³ / ₄	120V~60Hz, 1550W, 13A,	17.9 x 17.9 x 15 (455 x 455 x 380)
		Energy efficient heat absorption system Automatic warming up to 6 hours	(483 x 397 x 350)	NEMA 5-15P	SHIPPING WEIGHT
		Intertek Intertek			24 lbs (10.9 kgs)

Electric 100-Cup Rice Warmer with Hinged Lid

_	ITEM	FEATURES	PRODUCT DIMS L" X D" X H" (mm)	POWER/PLUG	SHIPPING CARTON L" X D" X H" (mm)
winco.	RW-S451	Holds up to 100 cups of cooked rice for warming Fingerprint-proof satin finish; heavy-duty stainless steel body Removable non-stick inner pot seals in moisture Energy efficient heat absorption system	19 x 14- ⁷ / ₈ x 17- ⁷ / ₈	120V~60Hz, 103W, 0.8A,	17.8 x 17.8 x 16.1 (451 x 451 x 410)
		• Warming up to 12 hours	(483 x 381 x 378)	NEMA 5-15P	SHIPPING WEIGHT
		Intertek Intertek			20.7 lbs (9.4 kgs)

CONCESSION EQUIPMENT

Street Vendor™ Popcorn Machines

BENCHUSA"	ITEM	DESCRIPTION	FEATURES	PRODUCT DIMS L" X D" X H" (mm)	POWER/PLUG	SHIPPING CARTON L" X D" X H" (mm) SHIPPING WEIGHT
	11040	11040 4 oz Kettle	Easy to use, simple two-switch operation Built-in heated warming deck and warmer light	21 x 17 ⁻¹ / ₄ x 33 ⁻⁵ / ₈ (534 x 438 x 853)	120V~60Hz, 1040W, 8.6A, NEMA 5-15P	24.2 x 20.3 x 32.9 (615 x 515 x 835)
POPCORN POPCORN	110-10		(bulb included) • Old maid drawer catches unpopped kernels			62 lbs (28.1 kgs)
40	11060 6 oz Kettle 11080 8 oz Kettle	6 oz Kettle	Stainless steel food-zone Thick 20 mil non-stick coated popping kettle		120V~60Hz, 1240W, 10.3A, NEMA 5-15P	24.2 x 20.3 x 32.9 (615 x 515 x 835)
		0 02 Nettie	Tempered glass panels on front and side Clear plexiglass doors at rear			64 lbs (29 kgs)
11060		8 oz Kettle	C E compos		120V~60Hz, 1490W, 12.4A,	24.2 x 20.3 x 32.9 (615 x 515 x 835)
		Intertek Intertek		NEMA 5-15P	66 lbs (30 kgs)	





Stainless steel food-zone and catch tray



Easy to use, simple two-switch operation



Old maid drawer catches unpopped kernels



Cart for mobility and storage Item 30010

CONCESSION EQUIPMENT

Metropolitan™ Popcorn Machines

BENCHUSA"	ITEM/ DESCRIPTION	FEATURES	PRODUCT DIMS L" X D" X H" (mm)	POWER/PLUG	SHIPPING CARTON L" X D" X H" (mm) SHIPPING WEIGHT
	11045	Easy to use, simple two-switch operation Built-in heated warming deck & warmer light (bulb included)		120V~60Hz,	21.7 x 17.3 x 29.5 (550 x 440 x 750)
	4 oz Kettle	Old maid drawer catches unpopped kernels Stainless steel food-zone Thick 20 mil non-stick coated popping kettle	18-½ x 14 x 30	1040W, 8.6A, NEMA 5-15P	51 lbs (23.1 kgs)
	11065	Tempered glass panels on front and side Clear plexiglass doors at rear	(470 x 356 x 762)	120V~60Hz,	21.7 x 17.3 x 29.5 (550 x 440 x 750)
11045	6 oz Kettle	C € compus Intertek		1240W, 10.3A, NEMA 5-15P	52 lbs (23.6 kgs)

Premiere[™] **Popcorn Machines**

		-			
BENCHUSA"	ITEM / DESCRIPTION	FEATURES	PRODUCT DIMS L" X D" X H" (mm)	POWER/PLUG	SHIPPING CARTON L" X D" X H" (mm) SHIPPING WEIGHT
11048 4 oz Kettle	11048	Easy to use, simple two-switch operation Warmer light (bulb included)		120V~60Hz, 940W, 7.8A,	21.7 x 17.3 x 29.5 (550 x 440 x 750)
	4 oz Kettle	Old-maid drawer catches unpopped kernels Stainless steel food-zone for easy cleaning Thick 20 mil non-stick coated popping kettle	18-½ x 14 x 26-½	NEMA 5-15P	49 lbs (22.3 kgs)
	11068	Tempered glass panels on front and side Clear plexiglass doors at rear	(470 x 356 x 673)	120V~60Hz, 1140W.9.5A.	21.7 x 17.3 x 29.5 (550 x 440 x 750)
6 oz Kettle	C E Intertek Intertek		NEMA 5-15P	50 lbs (22.7 kgs)	

Silver Screen[™] Popcorn Machines

BENCHUSA"	ITEM / DESCRIPTION	FEATURES	PRODUCT DIMS L" X D" X H" (mm)	POWER	SHIPPING CARTON L" X D" X H" (mm) SHIPPING WEIGHT
TIL	11087	Stainless steel cabinet and food-zone Thermostatically controlled serving temperature	19- ³ / ₄ x 15- ⁷ / ₈ x 29- ¹ / ₄	120V~60Hz, 1490W,12.4A,	23.2 x 19.3 x 32.7 (590 x 490 x 830)
	8 oz Kettle	Four-switch configuration allows for any operating situation Built-in warmer light (bulb included) Old maid drawer catches unpopped kernels	(501 x 401 x 753)	NEMA 5-15P	60 lb (27.2 kgs)
	11147	Superior performance hard-coat anodized, high thermal popping kettle	24 ⁻¹ / ₈ x 19 ⁻¹ / ₈ x 36 ⁻⁵ / ₈	120V~60Hz, 1740W, 14.5A, NEMA 5-15P or	27.6 x 22.6 x 39.4 (700 x 575 x 1000)
11147	14 oz Kettle	C E one of the control of the contro	(612 x 485 x 928)	NEMA 5-13F 01 NEMA 5-20P (Canada)	95 lb (43.1 kgs)

ShowTime!™ Popcorn Machines

Show of Times	ITEM/ DESCRIPTION	FEATURES	PRODUCT DIMS L" X D" X H" (mm)	POWER/PLUG	SHIPPING CARTON L" X D" X H" (mm) SHIPPING WEIGHT				
POP-8R	POP-8R	Removable stainless steel kettle with twist-lock disconnect Independent illuminated control switches for Light, Heat, & Motor Took Spids temporared place people.	22 x 16-½ x 30	110V~60Hz,	22.8 x 17.9 x 30.7 (580 x 456 x 780)				
	8 oz Non-stick Kettle, Red	Front & side tempered glass panels Rear clear plexiglass door(s) Mirror polished stainless steel fold-out tray for easy access	(559 x 420 x 762)	1320W, 12A, NEMA 5-15P	55.1 lbs (25 kgs)				
	POP-8B	Built in warmer light Under-deck warming element Removable unpopped kernel tray	17- ³ / ₄ x 14- ³ / ₄ x 23- ¹ / ₂	110V~60Hz, 1150W, 9.5A,	18.9 x 16.63 x 23.6 (480 x 422 x 600)				
	8 oz Kettle, Black	Intertek Intertek	(450 x 375 x 597)	NEMA 5-15P	40.8 lbs (18.5 kgs)				

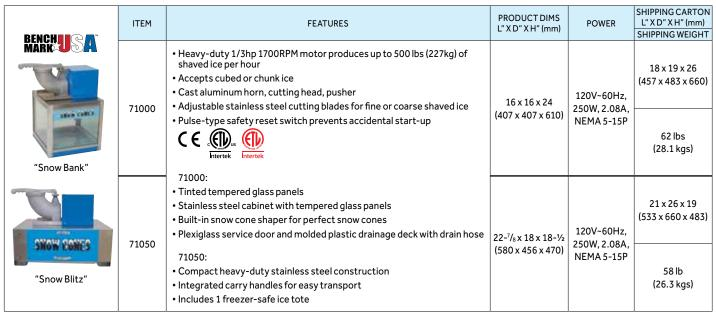
- Popcorn accessories and supplies also available -





CONCESSION EQUIPMENT

Snow Cone Machines



Heavy-duty 1/3hp 1700RPM motor produces up to 500 lbs (227kg) of shaved ice per hour





Molded plastic drainage deck with drain hose

Plexiglass service door



- Snow Cone accessories and supplies also available -

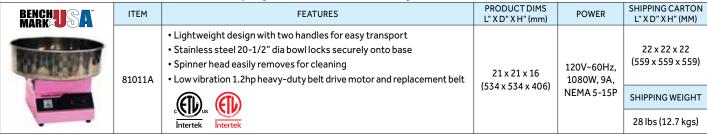






CONCESSION EQUIPMENT

Zephyr™ Cotton Candy Machine





ShowTime!™ Cotton Candy Machines

	ITEM	FEATURES	PRODUCT DIMS L" X D" X H" (mm)	POWER	SHIPPING CARTON L" X D" X H" (mm) SHIPPING WEIGHT
Showed CCM-28M	CCM-28	Simple, easy-to-use controls; makes 120 cones per hour Stainless steel 20-1/2" dia bowl locks securely onto base Large capacity built-in stainless steel supply drawer Spinner head holds 4oz of sugar and releases floss vertically, which prevents clogging	20½ X 20½ X 18 ¹⁵ / ₁₆ (520 x 520 x 480)	110V~60Hz, 1080W, 9A,	21.6 x 21.6 x 16.5 (550 x 550 x 420)
		Low vibration 1.5hp heavy-duty belt drive motor and two (2) replacement belts Easy access to voltage meter and fuse for use with generators and power supplies		NEMA 5-15P	(550 x 550 x 420) Z, A, 5P 33 lbs (15 kgs) 36.6 x 20.5 x 33.8 (930 x 520 x 860)
	CCM-28M	Intertek CCM-28M:	37¾ x 20½ x 34½ (959 x 520 x 876)	110V~60Hz,	
		 High polished push handle and spoked wheels 13" inflatable rubber tires for easy transport Two (2) side shelves for merchandising product (each shelf measures 11" x 12-5/8"); one side with handle and other with slots to hold cones 		1080W, 9A, NEMA 5-15P	49.6 lbs (22.5 kgs)





- Cotton candy accessories and supplies also available -







CONCESSION EQUIPMENT

"The Dog House" Hot Dog Cooker & Dispenser

BENCH SA*	ITEM	FEATURES	PRODUCT DIMS L" X D" X H" (mm)	POWER/PLUG	SHIPPING CARTON L" X D" X H" (mm)
MARKA Politicas Holodogs	60024	Easy to follow Point-of-Sale graphic allows for full service or self service operation Steam cooks up to 24 hot dogs in 20-30 minutes Holds up to 24 hot dogs and 44 buns Compact all stainless steel construction - requires only 15" of counter space No tools required for fast breakdown, easy to clean	15 x 23 x 26	120V~60Hz, 1000W,8.33A,	13 x 27 x 23 (330 x 686 x 584)
-	00024	Adjustable thermostat for precise cooking First-in first-out dispensing	(381 x 584 x 664)	NEMA 5-15P	SHIPPING WEIGHT
		Large 10Qt (9.5L) water reservoir, with low-water indicator light and safety shutoff Large 10Qt (9.5L) water reservoir, with low-water indicator light and safety shutoff Large 10Qt (9.5L) water reservoir, with low-water indicator light and safety shutoff Large 10Qt (9.5L) water reservoir, with low-water indicator light and safety shutoff Large 10Qt (9.5L) water reservoir, with low-water indicator light and safety shutoff			43 lbs (19.5 kgs)

"The Dog Pound" Hot Dog Steamer

	ITEM	FEATURES	PRODUCT DIMS L" X D" X H" (mm)	POWER/PLUG	SHIPPING CARTON L" X D" X H" (mm)
BENCHUS A	60048	Steams and holds 164 hot dogs and 36 buns Graphics on each side allow for front or rear counter merchandising Adjustable thermostat accommodates a variety of products and cooking conditions TQt (6.6L) water reservoir, with low-water indicator light and safety shutoff	15 x 16 x 19	120V-60hz, 1000W, 8.33A,	17 x 19 x 22 (432 x 483 x 559)
		Tempered glass doors and food trays are removable for easy cleaning	(381 x 407 x 483) N	NEMA 5-15P	SHIPPING WEIGHT
		C E o lintertek Intertek			31 lbs (14.1 kgs)

Mini Cart Hot Dog Steamer

BENCHUSA" MARK	ITEM	FEATURES	PRODUCT DIMS L" X D" X H" (mm)	POWER/PLUG	SHIPPING CARTON L" X D" X H" (mm)
		 Holds 60 hot dogs and 30 buns Mirror finish 18/8 stainless steel body Adjustable thermostat for cooking and holding Includes 1 solid half-size pan with domed lid for warming buns and 1 half-size perforated pan with flat lid for steaming hot dogs 	21-½ x 13-¼ x 16 (546 x 336 x 406)	120V~60Hz, 1200W, 10A,	16.25 x 25.5 x 13 (413 x 648 x 330)
G	60072	Outfitted with Point-of-Sale graphics, umbrella, wheels	Umbrella: 35-3/4"H (908mm)	NEMA 5-15P	SHIPPING WEIGHT
HOT BOES		C E o Intertek Intertek			33 lbs (15 kgs)

- Hot Dog accessories and supplies also available -



CONCESSION EQUIPMENT

Rollsright[™] Hot Dog Roller Grills


	ITEM / DESCRIPTION	FEATURES	PRODUCT DIMS L" X D" X H" (mm)	POWER/PLUG	SHIPPING CARTON L" X D" X H" (mm) SHIPPING WEIGHT
SPECTRUM	EHDG-5R	• Easy-to-clean non-stick rollers; sealed ends protect internal parts	23 x 10-½ x 7 (585 x 270 x 180) 700V NEM.	110V~60Hz,	23 x 10.6 x 15 (584 x 269 x 381)
	5 Rollers, holds up to 12 hot dogs	Bike chain and sprocket drive assembly		700W, 6.3A, NEMA 5-15P	17.2 lbs (7.8 kgs)
	EHDG-7R 7 Rollers, holds up to 18 hot dogs EHDG-11R 11 Rollers, holds up to 30 hot dogs	Two independent thermostatic heat controls (front & rear) Individual heating element in each roller for end to end		110V~60Hz, 900W, 8.1A, NEMA 5-15P	23 x 13.6 x 15 (584 x 345 x 381)
EHDG-11R		temperature consistency Heavy duty stainless steel body and drip pan Re-settable fuse for safety Non-skid rubber feet	(585 x 345 x 180)		20.9 lbs (9.5 kgs)
			23 x 19-¾ x 7	110V~60Hz, 1400W, 12.7A,	23 x 19.9 x 16.5 (584 x 505 x 419)
			(585 x 505 x 180)	NEMA 5-15P	29.7 lbs (13.5 kgs)



Sneeze Guards for EHDG-Series Available Separately

Benchmark USA™ Hot Dog Roller Grills

	ITEM / DESCRIPTION	FEATURES	PRODUCT DIMS L" X D" X H" (mm)	POWER/PLUG	SHIPPING CARTON L" X D" X H" (mm) SHIPPING WEIGHT
BENCH CAT	62010	Heavy-duty stainless steel body and removable drip tray for easy cleaning	16 x 13 x 8	120V~60Hz, 660W, 5.5A,	16 x 20 x 10 (406 x 508 x 254)
BENCH MARK	Holds 10 Dogs	Heavy-duty sealed high-torque motor with bicycle chain drive	(407 x 330 x 203)	NEMA 5-15P	22 lbs (10 kgs)
	62020	Stainless steel non-stick rollers with sealed ends and continuous 360 degree rotation for even cooking	22 x 16 x 8	120V~60Hz,	19 x 26 x 10 (483 x 660 x 254)
62020	Holds 20 Dogs	 Front and rear heat controllers (on 20 & 30 dog models) for cooking and holding options 	(559 x 406 x 203)	860W, 7.2A, NEMA 5-15P	29 lbs (13.2 kgs)
	62030	Accommodates any size hot dog, also sausage or breakfast links for expanded offerings	22 x 20 x 8	120V~60Hz, 1160W, 9.7A,	24 x 26 x 10 (610 x 660 x 254)
	Holds 30 Dogs	Intertek	(559 x 508 x 203)	NEMA 5-15P	35 lbs (15.9 kgs)



Sneeze Guards and Bun Drawers for 620XX-Series Available Separately

CONCESSION EQUIPMENT

100 Quart Food Warmer / Merchandiser

	ITEM	FEATURES	PRODUCT DIMS L" X D" X H" (mm)	POWER/PLUG	SHIPPING CARTON L" X D" X H" (mm)
BENCH SA	51000	100 quart capacity for large or small batch use Merchandising signs include: "Nacho Chips", "Peanuts", and "Popcorn"; signs mount to front or back of unit Top-load door with a deflection board that prevents product breakage when refilling Built-in heating element in the base keeps contents warm & fresh	15 x 15 x 30 ⁻¹ / ₂ (381 x 381 x 775)	120V~60Hz, 100W, 0.83A,	18 x 18 x 32 (457 x 457 x 813)
		Aluminum and tempered glass construction for durability & easy cleaning	(381×381×773)	NEMA 5-15P	SHIPPING WEIGHT
		Intertek Intertek			41 lbs (18.6 kgs)

26 Gallon Tortilla Chip Warmer

		•			
	ITEM	FEATURES	PRODUCT DIMS L" X D" X H" (mm)	POWER/PLUG	SHIPPING CARTON L" X D" X H" (mm)
BENCH SA	51026	Large 26 gallon (98L) capacity Insulated stainless steel construction Adjustable thermostat with 90°-180°F (32°-82°C) temperature range Digital temperature indicator Convection heating fan Removable front access service door	23 x 23 x 29	120V~60Hz, 755W, 6.3A,	25 x 25 x 28 (635 x 635 x 711)
		Top-load double hinged doors Adjustable 4" legs	(584 x 584 x 734)	NEMA 5-15P	SHIPPING WEIGHT
		Intertek Intertek			77 lbs (35 kgs)



BEVERAGE EQUIPMENT

Hot Beverage/Topping Dispenser

RENCH	ITEM	FEATURES	PRODUCT DIMS L" X D" X H" (mm)	POWER/PLUG	SHIPPING CARTON L" X D" X H" (mm)
MARK	ZIO11	1.3 gallon (5L) capacity Removable, clear polycarbonate bowl, safe for refrigerated storage of unused product Easy-to-disassemble tap Adjustable thermostat up to 194°F (90°C) Rotating mixing paddles to prevent product separation	10 x 13 x 20 (254 x 330 x 508)	120V~60Hz, 1100W, 9.2A,	13.3 x 10.3 x 20.3 (338 x 262 x 516)
7.0		Easy-to-clean removable drip tray Includes 2 replacement bowl sealing rings		NEMA 5-15P	SHIPPING WEIGHT
		o us			15 lbs (6.8 kgs)

1.3 gallon (5L) removable, clear polycarbonate bowl, safe for refrigerated storage of unused product

Easy-to-disassemble tap

Rotating mixing paddles to prevent product separation

Adjustable thermostat up to 194°F (90°C)

Easy-to-clean removable drip tray

Electric Stainless Steel Coffee Urns

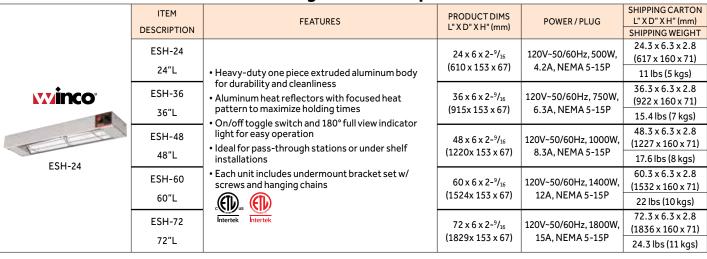
winco	ITEM / DESCRIPTION	FEATURES	PRODUCT DIMS L" X D" X H" (mm)	POWER / PLUG	SHIPPING CARTON L" X D" X H" (mm) SHIPPING WEIGHT
	ECU-50A	Polished #304 stainless steel construction Twist-locking lid design	12 x 8-11/16 x 16-3/8	110-120V~60Hz, 950W,8A,	11.8 x 11.8 x 17.5 (300 x 300 x 445)
	50-Cup (8L)	Cool touch handles Dripless faucet with protected level indicator	(304 x220 x 415)	NEMA 5-15P	7.1 lbs (3.2 kgs)
	ECU-100A	Waterproof ON/OFF switch with protective cover Stainless steel percolator pipe and	13-15/ ₁₆ x 10-5/ ₈ x 19-11/ ₁₆	110-120V~60Hz, 1500W, 12.5A,	13.4 x 13.4 x 21.3 (340 x 340 x 540)
ECU-50A	100-Cup (16L)	plastic filter basket • Heating and holding indicator lights	(353 x270 x 500)	NEMA 5-15P	9.7 lbs (4.4 kgs)
	ECU-100A-I 100-Cup (16L), International	• Automatic shut-off safety feature • ECU-50A	13-15/ ₁₆ x 10-5/ ₈ x 19-11/ ₁₆	*220-240V~50Hz, 1650W, 6.9-7.5A,	13.4 x 13.4 x 21.3 (340 x 340 x 540)
		FCII-100A	(353 x270 x 500)	VDE	9.7 lbs (4.4 kgs)

Electric Stainless Steel Water Boilers

winco [°]	ITEM / DESCRIPTION	FEATURES	PRODUCT DIMS L" X D" X H" (mm)	POWER / PLUG	SHIPPING CARTON L" X D" X H" (mm) SHIPPING WEIGHT
EWB-50A	EWB-50A 2.1 Gallon (8L)	Polished #304 stainless steel construction Twist-locking lid design Cool touch handles	12 x 8 ⁻¹¹ / ₁₆ x 16 ⁻³ / ₈ (304 x220 x 415)	110-120V~60Hz, 1300W, 10.8A, NEMA 5-15P	11.8 x 11.8 x 17.5 (300 x 300 x 445)
	EWB-100A 4.2 Gallon (16L)	Cool touch nandles Dripless faucet with protected level indicator Waterproof ON/OFF switch with protective cover Heating and holding indicator lights	13- ¹⁵ / ₁₆ x 10- ⁵ / ₈ x 19- ¹¹ / ₁₆ (353 x 270 x 500)	110-120V~60Hz, 1500W, 12.5A, NEMA 5-15P	6 lbs (2.7 kgs) 13.4 x 13.4 x 21.3 (340 x 340 x 540) 8.4 lbs (3.8 kqs)
	EWB-100A-I 4.2 Gallon (16L), International	• Automatic shut-off safety feature • EWB-50A Intertek EWB-100A	$13^{-15}/_{16} \times 10^{-5}/_{8} \times 19^{-11}/_{16}$ $(353 \times 270 \times 500)$	*220-240V-50Hz, 2250W, 9.4A, VDE	13.4 x 13.4 x 21.3 (340 x 340 x 540) 8.4 lbs (3.8 kgs)

HEATERS & HEATING LAMPS

Freestanding Electric Strip Heaters



Freestanding Electric Strip Heater

	ITEM / DESCRIPTION	FEATURES	PRODUCT DIMS L" X D" X H" (mm)	POWER / PLUG	SHIPPING CARTON L" X D" X H" (mm)
winco [*]	ESH-1 24"L	Heavy-duty one piece extruded aluminum body for durability and cleanliness Aluminum heat reflectors with focused heat pattern to maximize holding times On/off toggle switch and 180° full view indicator light for easy operation Heavy-duty steel stand with powder-coated painted exterior and rust resistant interior coating Stand adjusts to three heights above work surface to control heat intensity	26-1/ ₈ x 14-1/ ₄ (664 x 362) ADJUSTABLE HEIGHT" (mm) 18 (457mm) 20-5/ ₈ (524mm) 22-7/ ₈ (581mm)	120V-50/60Hz, 500W, 4.2A, NEMA 5-15P	27.8 x 19.3 x 9.8 (705 x 490 x 250) SHIPPING WEIGHT 6.61 lbs (3 kgs)

3-Position Electric Steel Tubing Heat Lamps

		-			
winco [°]	ITEM / DESCRIPTION	FEATURES	PRODUCT DIMS L" X D" X H" (mm)	POWER / PLUG	SHIPPING CARTON L" X D" X H" (mm)
	EHL-3C Black	Compatible with most standard-size food trays Heavy-duty frame with 13 gauge aluminum bulb hoods Two (2) clear, infrared shatter-resistant 250W/120V bulbs included	19-½ x 22-½ (495 x 571)	120V~50/60Hz,	24.4 x 21.3 x 10.2 (620 x 540 x 260)
	EHL-2C	Easy-clean, durable, scratch-resistant electrostatic powder-coated finished hoods and frame 3-position adjustable height to control heat intensity	ADJUSTABLE HEIGHT" (mm)	500W, 4.2A, NEMA 5-15P	SHIPPING WEIGHT
EHL-3C	Gray	Intertek Intertek	23-5/8 (600mm) 26-1/8 (664mm) 28-5/8 (727mm)		6.6 lbs (3 kgs)

4-Position Electric Aluminum Tubing Heat Lamp

winco [°]	ITEM / DESCRIPTION	FEATURES	PRODUCT DIMS L" X D" X H" (mm)	POWER / PLUG	SHIPPING CARTON L" X D" X H" (mm)
	EHL-2	Compatible with most standard-size food trays Heavy-duty frame with 13 gauge aluminum bulb hoods Two (2) clear, infrared shatter-resistant 250W/120V bulbs included 14 gauge heavy-duty aluminum tubing frame	19-½ x 22-½ (495 x 571) ADJUSTABLE HEIGHT" (mm)	120V~50/60Hz, 500W, 4.2A,	21.9 x 15.7 x 11 (556 x 400 x 279) SHIPPING WEIGHT
	Aluminum	Easy-clean brushed aluminum finish 4-position adjustable height to control heat intensity Intertek Intertek	29-3/8 (746mm) 27-1/2 (699mm) 25-1/2 (648mm) 23-3/4 (603mm)	NEMA 5-15P	7.5 lbs (3.45 kgs)

FOOD WARMING

Electric Kettle Soup Warmers

winco [°]	ITEM / DESCRIPTION	FEATURES	PRODUCT DIMS L" X D" X H" (mm)	POWER / PLUG	SHIPPING CARTON L" X D" X H" (mm) SHIPPING WEIGHT
	ESW-70	 Up to 10-quart capacity Adjustable heat control keeps contents at a safe serving temperature without overcooking Stainless steel hinged lid features extra-large ladle 	13- ³ / ₁₆ x 13- ³ / ₁₆ x 15	110V~50/60Hz, 400W,	14.2 x 14.2 x 15.3 (360 x 360 x 390)
	Stainless Steel	slot; hinges allow cover to remain attached while opened and closed when in service with no drips	(335 x335 x 381)	3.6A, NEMA 5-15P	13.14 lbs (5.9 kgs)
		Sets include a removable stainless steel bain marie inner pot			13.14 lb3 (3.3 kg3)
•	ESW-66 Black	Double-wall insulated construction allows outer surface to stay cool-to-touch	13-1/ ₄ x 14-1/ ₂ x 14-1/ ₂ (337 x 368 x 368)	110V~50/60Hz, 400W, 3.6A, NEMA 5-15P	13.4 x 13.4 x 15.5 (340 x 340 x 395)
		ESW-70: • Includes suction-grip label holder			12.4 lbs (5.6 kgs)
THE TOTAL		ESW-66 & ESW-66-I: • Includes customizable magnetic label holder, plus a			13.4 x 13.4 x 15.5 (340 x 340 x 395)
	ESW-66-I Black	variety of pre-printed soup name labels ESW-70 Intertek ESW-66 ESW-66-I		*220V-50/60Hz, 500W, 2.5A, CEE 7/7	12.4 lbs (5.6 kgs)

Benchmark USA™ Stainless Steel Food Warmers

	ITEM / DESCRIPTION	FEATURES	PRODUCT DIMS L" X D" X H" (mm)	POWER / PLUG	SHIPPING CARTON L" X D" X H" (mm) SHIPPING WEIGHT
	51096		13-1/4 x 21-1/2 x 12-1/2 (336 x 546 x 318)	120V~60Hz, 1200W,	16 x 26 x 12 (406 x 660 x 305)
BENCHUSA" MARK	Warmer	Mirror finish 18/8 stainless steel body	(330 X 340 X 310)	10A, NEMA 5-15P	22 lbs (10 kgs)
	51072P Warmer with 2	rmer with 2 adles/Lids - Accepts all standard pans, adaptors and lids 51073P - Water-resistant covered power switch - 3-1/2" adjustable legs	21-½ x 13-¼ x 17 (546 x 336 x 432) 120V~60Hz, 1200W, 10A, NEMA 5-15P 21-½ x 13-¼ x 20 (546 x 336 x 508) 120V~60Hz, 1200W, 10A, NEMA 5-15P	· · · · · ·	16.25 x 25.5 x 13 (413 x 648 x 330)
	Ladles/Lids				27 lbs (12.3 kgs)
1	51073P Warmer with 1			16.25 x 25.5 x 13 (413 x 648 x 330)	
•	Pump & 1 Ladle/Lid		(340 x 330 x 308)	10A, NEMA 3-13F	28 lbs (12.7 kgs)
	51074P Warmer with 2	Intertek Intertek	21-½ x 13-¼ x 20 120V~60Hz, 1200W,	16.25 x 25.5 x 13 (413 x 648 x 330)	
	Pumps		(546 x 336 x 508)	10A, NEMA 5-15P	30 lbs (13.6 kgs)

Themed Warmers also available









FOOD WARMING & COOKING

Food Warmers

winco.	ITEM / DESCRIPTION	FEATURES	PRODUCT DIMS L" X D" X H" (mm)	POWER/PLUG	SHIPPING CARTON L" X D" X H" (mm) SHIPPING WEIGHT	
	FW-11R250	Insulated heating compartment for maximum efficiency	12-½ x 12-½ x 9-5/ ₈	120V~50/60Hz, 750W, NEMA	14.6 x 14.6 x 12 (371 x 371 x 305)	
	11 Qt Warmer	No-drip rim keeps serving area clean	(518 x 318 x 245)	5-15P	13.5 lbs (6.1 kgs)	
	FW-7R250	• 3 settings: Low / Medium / High	11 x 11 x 9-½	120V~50/60Hz, 550W, NEMA 5-15P	14.6 x 14.6 x 12 (371 x 371 x 305)	
FW-7R250	7 Qt Warmer	Intertek Intertek	(280 x 280 x 241)		9.48 lbs (4.3 kgs)	
	FW-L600 4/3 Size • Energy-efficient design for fast heating • Heavy-duty stainless steel welded body • Reliable temperature control for graduated heat settings • Dedicated indicator light to easily monitor heating status		14-5/ ₈ x 29-3/ ₄ x 10-5/ ₈	$14^{-5}/_{8} \times 29^{-3}/_{4} \times 10^{-5}/_{8}$ 1500W 12.5	120V~50/60Hz, 1500W, 12.5A,	35 x 18 x 10.75 (889 x 457 x 273)
		Reliable temperature control for graduated	(370 x 755 x 270)	NEMA 5-15P	29.4 lbs (13.4 kgs)	
		Dedicated indicator light to easily monitor	14-5/ ₈ x 22-1/ ₂ x 9-3/ ₈	120V~50/60Hz,	23.2 x 14.6 x 10.4 (590 x 370 x 265)	
FW-S500	Full-Size Intertek Intertek		(370 x 572 x 238)	1200W, 10A, NEMA 5-15P	23.2 lbs (10.5 kgs)	

Food Cookers/Warmers

winco [°]	ITEM / DESCRIPTION	FEATURES	PRODUCT DIMS L" X D" X H" (mm)	POWER/PLUG	SHIPPING CARTON L" X D" X H" (mm) SHIPPING WEIGHT
FW-11R500	FW-11R500 11 Qt Warmer	Insulated heating compartment for maximum efficiency No-drip rim keeps serving area clean	12-½ x 12-½ x 9-5/ ₈ (518 x 318 x 245)	120V~50/60Hz, 1250W, NEMA 5-15P	14.6 x 14.6 x 12 (371 x 371 x 305) 12.6 lbs (5.7 kgs)
	FW-7R500 7 Qt Warmer	• Heats up to 212°F (100°C)	11 x 11x 9-½ (280 x 280 x 241)	120V~50/60Hz, 1050W, NEMA 5-15P	14.6 x 14.6 x 12 (371 x 371 x 305) 9.lbs (4.3 kgs)
1 1 1 1	FW-S600	Energy-efficient design for fast heating Heavy-duty stainless steel welded body Reliable temperature control for graduated heat settings	14-5/ ₈ x 22-½ x 10-5/ ₈	120V~50/60Hz, 1500W, 12.5A,	23.23 x 14.57 x 9.25 (590 x 370 x 235)
FW-S600	Full-Size	Dedicated indicator light to easily monitor heating status light to easily monitor heating status light to easily monitor heating status	(370 x 572 x 270)	NEMA 5-15P	25 lbs (11.4 kgs)

Electric Water Pan

•	ITEM	FEATURES	PRODUCT DIMS L" X D" X H" (mm)	POWER/PLUG	SHIPPING CARTON L" X D" X H" (mm)
winco.	EWP-2	Stands alone or fits standard full-size chafer frames for an electric alternative (food pan sold separately) Accommodates full-size steam table pans Adjustable controls keep contents at safe serving temp Powerful, efficient 900W heating element heats up fast	22- ⁵ / ₈ x 13- ⁵ / ₈ x 7 1(575 x 346 x 178)	120V~60Hz, 900W, 7.5A, NEMA 5-15P	23.13 x 14.63 x 8.5 (588 x 372 x 216) SHIPPING WEIGHT 6 lbs (2.72 kgs)

MERCHANDISERS

Pass-Through Rotating Display Warmers/Merchandisers

BENCHUSA"	ITEM / DESCRIPTION	FEATURES	PRODUCT DIMS L" X D" X H" (mm)	POWER/PLUG	SHIPPING CARTON L" X D" X H" (mm) SHIPPING WEIGHT
	51012	 Two doors for front or rear counter applications Attractive graphics for point-of-sale merchandising Heated cabinet with passive humidity control 	18-1/8×22×33	120V~60Hz,	18.5 x 22 x 32.9 (470 x 559 x 835)
	12" Rack	Stainless steel and tempered glass Adjustable thermostat with cabinet temperature readout Dual fixture interior illumination (bulbs not included)	(460 x 559 838)		86 lbs (39 kgs)
	51018	Includes chrome-plated 5-tier round pan rack (pizza) and hook rack (pretzels, churros) Continuous rotating rack stops when either door opens Adjustable 4" legs	24-1/2×27×33	1560W, 13A, NEMA 5-15P	28 x 29 x 32 (711 x 737 x 813)
51012	18" Rack	ntertek legs	(622 x 686 x 838)		117 lbs (53.1 kgs)

Pass-Through Warmers/Merchandisers

BENCHUSA"	ITEM / DESCRIPTION	FEATURES	PRODUCT DIMS L" X D" X H" (mm)	POWER/PLUG	SHIPPING CARTON L" X D" X H" (mm) SHIPPING WEIGHT
51040	51040	Two doors for front or rear counter applications Attractive graphics for point-of-sale merchandising	16 x 16 x 23		19 x 19 x 27 (483 x 483 x 686)
	Fits up to 12" diameter pizza	Adjustable thermostat Stainless steel and aluminum construction Tempered glass panels and doors		120V~60hz, 600W,5A,	40 lbs (18.2 kgs)
	51048	37,	NEMA 5-15P	26 x 26 x 27 (660 x 660 x 686)	
	Fits up to 18" diameter pizza	Intertek Intertek	(584 x 584 x 648)		62 lbs (28.1 kgs)

Electric Heated Pizza/Pretzel Merchandiser

	ITEM	FEATURES	PRODUCT DIMS L" X D" X H" (mm)	POWER / PLUG	SHIPPING CARTON L" X D" X H" (mm)
winco.	EDM-2	Interior wire shelves hold four (4) 14" pizzas Removable water pan to add and control humidity Optional pretzel rack insert, sold separately Display tray/rack insert rotates when door is closed Lighted display panel for branding visuals Adjustable thermostat from 85°F to 195°F (30°C to 90°C)	18- ³ / ₈ x 17- ⁵ / ₈ x 31 (466 x 447 x 785)	110-120V~ 60Hz, 786W, 7.2A, NEMA 5-15P	21.8 × 21.9 × 33.6 (554 × 557 × 853)
		Removable crumb tray			SHIPPING WEIGHT
		Intertek Intertek			55.2 lbs (25 kgs)

Countertop Heated Display Merchandisers

winco [°]	ITEM / DESCRIPTION	FEATURES	PRODUCT DIMS L" X D" X H" (mm)	POWER / PLUG	SHIPPING CARTON L" X D" X H" (mm) SHIPPING WEIGHT
	HDM-13	Three (3) adjustable shelves inside, top of unit also functional as a shelf Removable water pan to add and control humidity	13-11/ ₁₆ x 19-9/ ₁₆ x 26-1/ ₈	110-120V~60Hz, 800W, 7.6A,	17.2 x 22.9 x 28.7 (438 x 581 x 730)
	13-1/2"L	Lighted front display for branding visuals Visible thermometer gauge to ensure food keeps at proper temperatures	(347 x 495 x 663)	NEMA 5-15P	50.7 lbs (23 kgs)
	HDM-26	Adjustable thermostat from 85°F to 195°F (30°C to 90°C) Customer-facing front service and rear access doors	26-11/ ₁₆ x 19-9/ ₁₆ x 26-1/ ₈ (677 x 495 x 663)	110-120V~60Hz, 1000W, 9.5A,	30.1 x 22.9 x 28.7 (764 x 581 x 730)
HDM-13	26-1/2″L	Intertek Intertek	(077 X 495 X 005)	NEMA 5-15P	79.4 lbs (36 kgs)

MERCHANDISERS

Heated & Humidified Holding Display Merchandisers

	ITEM	DESC	FEATURES	PRODUCT DIMS L" X D" X H" (mm)	POWER/PLUG	SHIPPING CARTON L" X D" X H" (mm)
EDM-1PT	EDM-1K	1 Door, Black	Powder-coated exterior, stainless steel interior Clear-view tempered glass on all sides, with server-side easy access swing door LED interior illumination provides optimal visibility Digital adjustable thermostat and humidity control Temperature range: 89°F to 194°F (30°C to 90°C) Optional pretzel rack insert available, sold separately	23-5/8 x 25-3/8 x 27-9/16 (600 x 643 x 700)	120V-60Hz, - 1500W, 13.1A, NEMA 5-15P	EDM-1K 27.6 x 27.6 x 29.5 (700 x 700 x 750) EDM-1PT 18.5 x 23.6 x 27.6 (470 x 600 x 700)
	EDM-1PT	2 Doors, Red	EDM-1K: • Server-side easy access swing door • 4-tier round rack continuously rotates - rotation stops when door is opened • Each shelf fits up to 18" diameter pan EDM-1PT: • 2 pass-through swing doors • Rotating motor to accept optional round rack • 3 display shelves showcase food products	23-5/8 x 26 x 27-9/16 (600 x 660 x 700)		SHIPPING WEIGHT 85 lbs (38.6 kgs)

Powder-coated exterior, stainless steel interior

Clear-view tempered glass

3 display shelves showcase food products

LED interior illumination provides optimal visibility



Digital adjustable thermostat and humidity control

> Rotating motor to accept optional round rack



through doors

Countertop Refrigerated Beverage Displays

*	ITEM	DESC	FEATURES	PRODUCT DIMS L" X D" X H" (mm)	POWER/PLUG	SHIPPING CARTON L" X D" X H" (mm)
winco.	CRD-1	White	Digital temperature display from 32°F to 42°F (0°C - 6°C) R-290 environmentally safe refrigerant Goview of refrigerated product double, curved-glass doors for dual access and easy placement of inner contents LED strips for effective product lighting Comfortably fits up to 100 cans (standard 12 oz) with 25 cans per shelf	16¾ x 16 ¹⁵ / ₁₆ x 38½ (425 x 429 x 978)	110-120V~60Hz, 180W, 1.7A, NEMA 5-15P	18.9 x 18.9 x 40.35 (480 x 480 x 1025)
CRD-1K	CRD-1K	Black	4-level merchandising display; three (3) shelves are adjustable to fit multiple product heights Automatic defrost and ventilated cooling system			SHIPPING WEIGHT 85.89 lbs (39 kgs)

TRIED & TRUE

Cleaning, Prepping, Cooking, Holding & Merchandising EQUIPMENT SOLUTIONS



Foodservice Supplies

©Winco®, All Rights Reserved Phone: 1-888-946-2682 Fax: 1-973-916-9959 Email: cs@wincous.com Web: www.wincous.com

FLORIDA SHOWROOM & DISTRIBUTION CENTER

10800 NW 103rd Street, Bldg 22, Ste 11, Miami, FL 33178

NEW JERSEY HEADQUARTERS

65 Industrial Road, Lodi, NJ 07644

NEVADA DISTRIBUTION CENTER

3777 Marion Drive, Las Vegas, NV 89115

WIN-EQUIP
WINCO EQUIPMENT BROCHURE



11/2023