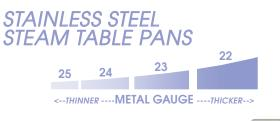
(NSF_®)



- Winco[®] offers the most complete collection of steam table pans in the industry
- Anti-jamming pans available in all gauges; straight sided pans available in standard weight
- Every gauge weight is made of 18/8 stainless steel

TRUE 23 GAUGE



HEAVYWEIGHT

HE	:AVYI	NEIG	HI	ANTI-JAMMING	ANTI-JAMMING	ANTI-JAMMING
SIZE	DEPTH	UOM	CASE	ITEM	ITEM	ITEM
Full-Size 20-3/4" x 12-3/4"	1-1/4" 2-1/2" 4" 6"	Each Each Each Each	6/12 6/12	SPJM-102 SPJM-104 SPJM-106	SPJP-102 SPJP-104 SPJP-106	SPJH-101 SPJH-102 SPJH-104 SPJH-106
Half-Size 10-3/8" x 12-3/4"	1-1/4" 2-1/2" 4" 6"			SPJM-202 SPJM-204 SPJM-206	SPJP-202 SPJP-204 SPJP-206	SPJH-201 SPJH-202 SPJH-204 SPJH-206
Third-Size 6-7/8" x 12-3/4"	2-1/2" 4" 6"	Each	12/48 12/24 12/24	SPJM-302 SPJM-304 SPJM-306	SPJP-302 SPJP-304 SPJP-306	SPJH-302 SPJH-304 SPJH-306
Quarter-Size 10-5/6" x 6-5/16"	2-1/2" 4" 6"	Each	12/72 12/48 12/24	SPJM-402 SPJM-404 SPJM-406	SPJP-402 SPJP-404 SPJP-406	SPJH-402 SPJH-404 SPJH-406
Sixth-Size 6-7/8" x 6-5/16"	2-1/2" 4" 6"	Each	12/72 12/48 12/48	SPJM-602 SPJM-604 SPJM-606	SPJP-602 SPJP-604 SPJP-606	SPJH-602 SPJH-604 SPJH-606
Ninth-Size 6-3/4" x 4-1/4"	2-1/2" 4" 6"	Each	12/72 12/72 12/24	SPJM-902 SPJM-904	SPJP-902 SPJP-904	SPJH-902 SPJH-904 SPJH-906GN
Eighteenth Size 4-1/4" x 3-1/2"	2"	Each	24/96			SPJH-1802

TRUE 24 GAUGE

A WINCO® EXCLUSIVE	0	STAN	IDARI	D WEI	GHT	25 GAUGE STRAIGHT-SIDED	25 GAUGE ANTI-JAMMING
CITE	00.00	SIZE	DEPTH	UOM	CASE	ITEM	ITEM
Eighteenth x	SPJH-1802 2″ deep	Full-Size 20-3/4" x 12-3/4"	1-1/4" 2-1/2" 4" 6"	Each Each Each Each	6/12 6/12 6/12 6/12	SPF1 SPF2 SPF4 SPF6	SPJL-102 SPJL-104 SPJL-106
		Two-Third Size 14" x 12-7/8"	2-1/2" 4" 6"	Each Each Each	6/24	SPTT2 SPTT4 SPTT6	
T		Half-Size 10-3/8" x 12-3/4"	1-1/4" 2-1/2" 4" 6"	Each Each Each Each	12/24	SPH1 SPH2 SPH4 SPH6	SPJL-202 SPJL-204 SPJL-206
		Third-Size 6-7/8" x 12-3/4"	2-1/2" 4" 6"		12/48 12/24 12/24	SPT2 SPT4 SPT6	SPJL-302 SPJL-304 SPJL-306
Anti-jamr	ming	Quarter-Size 10-5/6" x 6-5/16"	2-1/2" 4" 6"		12/72 12/48 12/24	SPQ2 SPQ4 SPQ6	SPJL-402 SPJL-404 SPJL-406
1		Sixth-Size 6-7/8" x 6-5/16"	2-1/2" 4" 6"	Each	12/72 12/48 12/48	SPS2 SPS4 SPS6	SPJL-602 SPJL-604 SPJL-606
		Ninth-Size 6-3/4" x 4-1/4"	2-1/2" 4"		12/72 12/72	SPN2 SPN4	SPJL-902 SPJL-904

Straight-sided



TRUE 22 GAUGE

New Item

STAINLESS STEEL SPECIALTY PANS

GET-A-GRIP[™] CHAFING DISH FOOD PAN

Patented pan and handle system prevents steam burns

ITEM	DESCRIPTION	UOM	CASE
SPF2-HD	Full-Size w/Handles	Each	6



22 GAUGE ANTI-JAMMING PERFORATED STEAM PANS

ITEM	DESCRIPTION	DEPTH	UOM	CASE
SPJH-102PF	Full-Size, Perf'd	2-1/2"	Each	6/12
SPJH-104PF	Full-Size, Perf'd	4"	Each	6/12
SPJH-106PF	Full-Size, Perf'd	6"	Each	6/12
SPJH-202PF	Half-Size, Perf'd	2-1/2"	Each	12/24
SPJH-204PF	Half-Size, Perf'd	4"	Each	6/24
SPJH-206PF	Half-Size, Perf'd	6"	Each	6/12

25 GAUGE PERFORATED STEAM PANS

ITEM	DESCRIPTION	DEPTH	UOM	CASE
SPFP2	Full-Size, Perf'd	2-1/2"	Each	6/12
SPFP4	Full-Size, Perf'd	4"	Each	6/12
SPFP6	Full-Size, Perf'd	6"	Each	6/12
SPHP2	Half-Size, Perf'd	2-1/2"	Each	6/24
SPHP4	Half-Size, Perf'd	4"	Each	6/24
SPHP6	Half-Size, Perf'd	6"	Each	6/12

22 GAUGE ANTI-JAMMING HALF LONG STEAM PANS

ITEM	DESCRIPTION	DEPTH	UOM	CASE
SPJH-2HL	Half Long Pan	2-1/2"	Each	6/24
SPJH-4HL	Half Long Pan	4"	Each	6/24
SPJH-6HL	Half Long Pan	6"	Each	6/12

25 GAUGE ANTI-JAMMING HALF LONG STEAM PANS

ITEM	DESCRIPTION	DEPTH	UOM	CASE
SPJL-2HL	Half Long Pan	2-1/2"	Each	6/24
SPJL-4HL	Half Long Pan	4"	Each	6/24
SPJL-6HL	Half Long Pan	6"	Each	6/12

STAINLESS STEEL DIVIDED FOOD PANS

ITEM	DESCRIPTION	DEPTH	UOM	CASE
SPFD2	Full-Size, Two Sections, NSF	2-1/2"	Each	6/12
SPFD-2R	15-1/4"Dia Round, Two Sections, Fits 103A, 103B, 602 and 308A Chafers	2-1/2"	Each	10

STAINLESS STEEL WATER PANS FOR CHAFERS

STAINLESS STEEL SPILLAGE PANS FOR STEAM PANS

DEPTH

6"

6"

UOM

Each

Each

CASE

5/10

6/12

ITEM	DESCRIPTION	DEPTH	UOM	CASE
C-WPF	Full-Size Water Pan, Dripless Edge	4"	Each	6







SPJH-104PF Anti-jamming



SPJH-2HL

25 gauge



C-WPF

SPFD2

SPFD-2R














Ample holes allow drainage, also great for

steaming

ITFM

C-WPF6

C-WPP

DESCRIPTION

Full-Size Spillage Pan, Upright Standing Edge, NSF

Full-Size Spillage Pan,

Flat Edge, NSF

BUTTER ROLLER



18/8 STAINLESS STEEL 1/6 SIZE BUTTER ROLLER

Fits into 7"L x 6-3/8"W size opening

Roller is removable for easy cleaning

ITEM	DESCRIPTION	UOM	CASE
SPBR-604	7"L x 6-3/8"W	Each	1/6

SPBR-604

ROLL-TOP COVER



C-RCF

STEAM PAN COVERS









18/8 SATIN-FINISH STAINLESS STEEL ROLL-TOP COVER

- Fits full-size 12" x 20" food well opening
- Plastic handle is heat resistant up to 220°F (105°C)



18/8 STAINLESS STEEL FLAT COVERS

Center handle for easy-lift open/close

		<i>,</i> ,	
ITEM	DESCRIPTION	UOM	CASE
SPSCF	1/1 Solid Cover	Each	12/24
SPSCH	1/2 Solid Cover	Each	12/48
SPSCT	1/3 Solid Cover	Each	12/72
SPSCQ	1/4 Solid Cover	Each	12/72
SPSCS	1/6 Solid Cover	Each	12/72
SPSCN	1/9 Solid Cover	Each	12/72
SPSCN-GN	1/9 Solid Cover for SPJH-906GN	Each	10/40
SPSCTT	2/3 Solid Cover	Each	12/24
SPCF	1/1 Slotted Cover	Each	12/24
SPCH	1/2 Slotted Cover	Each	12/48
SPCT	1/3 Slotted Cover	Each	12/72
SPCQ	1/4 Slotted Cover	Each	12/72
SPCS	1/6 Slotted Cover	Each	12/72
SPCN	1/9 Slotted Cover	Each	12/72
SPCN-GN	1/9 Slotted Cover for SPJH-906GN	Each	10/40
SPCTT	2/3 Slotted Cover	Each	12/24

STAINLESS STEEL HINGED COVERS WITH DUAL HANDLES

ITEM	DESCRIPTION	UOM	CASE
C-HFC1	Full-Size Hinged Flat Cover	Each	6/12
C-HDC	Full-Size Hinged Dome Cover	Each	12

STAINLESS STEEL DOME COVERS WITH CENTER HANDLE

ITEM	DESCRIPTION	UOM	CASE
C-DCF	Full-Size Dome Cover	Each	12
C-DCH	Half-Size Dome Cover	Each	24

STAINLESS STEEL HALF LONG COVERS

ITEM	DESCRIPTION	UOM	CASE
SPJL-HC	N Half Long Cover, Notched	Each	12/24
SPJL-HC	S Half Long Cover, Solid	Each	12/24



New Item



239



Step up to Winco[®] Prime – A Cut Above

Winco Prime products are made with industry approved materials that comply with or exceed accepted industry standards. All products in the Winco Prime family are NSF® listed to give a comfort level that every effort has been made to provide a safe and durable product at an affordable price. Winco Prime products are safe to be used and will hold up well in the most demanding food service environment!

INSETS

NSF®

NSE BAIN-MARIES



BAMN-6

BAMN-6C



INSN-7

INSC-7M

ITEM	DESCRIPTION	SIZE	UOM	CASE
BAMN-1.25	1.25 Qt	5" x 6"	Each	6/48
BAMN-1.5	1.5 Qt	5-1/2" x 5-1/4"	Each	6/48
BAMN-2	2 Qt	5-3/4" x 7"	Each	6/48
BAMN-3.5	3.5 Qt	7-1/4" x 7"	Each	6/36
BAMN-4.25	4.25 Q†	7-1/4" x 7-3/4"	Each	6/36
BAMN-6	6 Qt	8" x 8-3/4"	Each	6/24
BAMN-8.25	8.25 Q†	9" x 9-3/4"	Each	6/24
BAMN-12	12 Q†	10" x 10-1/2"	Each	6/12

ITEM	DESCRIPTION	UOM	CASE
BAMN-1.25C	Cover for BAMN-1.25	Each	12/144
BAMN-1.5C	Cover for BAMN-1.5	Each	12/144
BAMN-2C	Cover for BAMN-2	Each	12/144
BAMN-3.5C	Cover for BAMN-3.5	Each	12/144
BAMN-4.25C	Cover for BAMN-4.25	Each	12/72
BAMN-6C	Cover for BAMN-6	Each	12/72
BAMN-8.25C	Cover for BAMN-8.25	Each	12/48
BAMN-12C	Cover for BAMN-12	Each	12/24

₩INCO[®] PRIME STAINLESS STEEL INSET PANS
 ◆ Satin finish

ITEM	DESCRIPTION	SIZE	UOM	CASE
INSN-2.5	2.5 Qt	6" x 7-1/2"	Each	6/36
INSN-4	4 Qt	7-1/2" x 7-1/2"	Each	6/36
INSN-7	7 Qt	9-1/2" x 8"	Each	6/24
INSN-11	11 Qt	11-1/2" x 9"	Each	6/12

STAINLESS STEEL INSET COVERS (NON-NSF) Mirror finish

ITEM	DESCRIPTION	UOM	CASE
INSC-2.5	Cover for INSN-2.5	Each	6/72
INSC-4	Cover for INSN-4	Each	6/36
INSC-7M	Cover for INSN-7	Each	6/48
INSC-11M	Cover for INSN-11	Each	6/36





STAINLESS STEEL BAIN-MARIES

• Bent rim for ease of handling and lifting

ITEM	DESCRIPTION	SIZE	UOM	CASE
BAM-1.25	1.25 Qt	5" x 6"	Each	6/48
BAM-1.5	1.5 Qt	5-1/2" x 5-1/4"	Each	6/48
BAM-2	2 Qt	5-3/4" x 7"	Each	6/48
BAM-3.5	3.5 Qt	7-1/4" x 7"	Each	6/36
BAM-4.25	4.25 Qt	7-1/4" x 7-3/4"	Each	6/36
BAM-6	6 Qt	8" x 8-3/4"	Each	6/24
BAM-8.25	8.25 Qt	9" x 9-3/4"	Each	6/24
BAM-12	12 Qt	10" x 10-1/2"	Each	3/6

STAINLESS STEEL BAIN-MARIE COVERS Center handle for lifting cover off/on

ITEM	DESCRIPTION	UOM	CASE	
BAMC-1.25	For 1.25 Qt Bain Marie	Each	12/144	
BAMC-2	For 2 Qt Bain Marie	Each	12/144	
BAMC-3.5	For 3.5 Qt Bain Marie	Each	12/144	
BAMC-4.25	For 4.25 Qt Bain Marie	Each	12/72	
BAMC-6	For 6 Qt Bain Marie	Each	12/72	
BAMC-8.25	For 8.25 Qt Bain Marie	Each	12/48	
BAMC-12	For 12 Qt Bain Marie	Each	12/24	

STAINLESS STEEL INSET PANS

ITEM	DESCRIPTION	SIZE	UOM	CASE
INS-2.5	2.5 Qt	6" x 7-1/2"	Each	6/36
INS-4.0	4 Qt	7-1/2" x 7-1/2"	Each	6/36
INS-7.0M	7 Qt, 24 gauge	9-1/2" x 8"	Each	6/24
INS-11.0M	11 Qt, 24 gauge	11-1/2" x 9"	Each	6/12

STAINLESS STEEL INSET COVERS

ITEM	DESCRIPTION	UOM	CASE
INSC-2.5	For 2.5 Qt Inset	Each	6/72
INSC-4	For 4 Qt Inset	Each	6/36
INSC-7M	For 7 Qt Inset	Each	6/48
INSC-11M	For 11 Qt Inset	Each	6/36

STAINLESS STEEL HINGED COVERS

ITEM	DESCRIPTION	UOM	CASE
INSH-7	For 7 Qt Inset	Each	6/24
INSH-11	For 11 Qt Inset	Each	6/24

STAINLESS STEEL ADAPTOR PLATES

12" x 20" overall size

ITEM	DESCRIPTION	SIZE	UOM	CASE
ADP-608	6-3/8" and 8-3/8" Inset Holes	Fits 4 Qt and 7 Qt	Each	10
ADP-610	6-3/8" and 10-3/8" Inset Holes	Fits 4 Qt and 11 Qt	Each	10
ADP-666	Three 6-3/8" Inset Holes	Fits 4 Qt	Each	10
ADP-808	Two 8-3/8" Inset Holes	Fits 7 Qt	Each	10
ADP-810	8-3/8" and 10-3/8" Inset Holes	Fits 7 Qt and 11 Qt	Each	10
ADP-444	Adaptor Plate, Six 4-3/4" Inset Holes	Fits 2.5 Qt	Each	10

MIRROR FINISH BAIN-MARIES & INSETS







BAMC-SERIES








INSH-7

ADAPTOR PLATES



ADP-810



STAINLESS STEEL STEAM TABLE PAN/ FOOD PAN RACKS

STEAM TABLE PANS



SRK-36 Fits a combination of full, half or third-size pans



- Customize with a variety of steam table pans and food pans for the best configuration
- Dual-ended locking bars prevent pans from sliding out
- Caster bumpers protect walls, doors and rack during minor collisions
- Channel ledges are tightly welded to rails providing better support for pans
- 4" dia double-bearing, full-swivel casters help stabilize weight capacity
- Capacities: up to 1,000 Lbs (SRK-36) or up to 500 lbs (SRK-12, SRK-12D)
- Ships knocked down
- ◆ 1-1/2" and 1-3/4" spacing between each tier

36-TIER FULL HEIGHT RACKS





Caster bumpers protect walls, doors and rack against minor collisions

Customize with a variety of steam table pans and food pans for the best configuration

12-TIER UNDER-COUNTER RACKS

DESCRIPTION	SIZE	UOM	CASE
12-Tier END-LOAD Rack	15-1/8"L x 21-5/8"W x 31-1/2"H	Each	1
12-Tier SIDE-LOAD Rack	23-1/4"L x 26"W x 31-1/2"H	Each	1
	12-Tier END-LOAD Rack 12-Tier SIDE-LOAD	12-Tier 15-1/8"L x END-LOAD 21-5/8"W x Rack 31-1/2"H 12-Tier 23-1/4"L x SIDE-LOAD 26"W x	12-Tier 15-1/8"L x Each END-LOAD 21-5/8"W x Fach Rack 31-1/2"H Fach 12-Tier 23-1/4"L x Each SIDE-LOAD 26"W x Fach

REPLACEMENT CASTERS

ITEM	DESCRIPTION	SIZE	UOM	CASE
SRK-CT	Caster for SRK-Series		Each	4/16
SRK-CTB	Caster w/Brak	e for SRK-Series	Each	4/16





SRK-CT 4" caster



SRK-CTB 4" caster with brake



New Item