Specification sheet



Quiet Connect_™ Series RS40



Features and benefits

Robust product design and testing - The generator is designed to operate under extreme environmental conditions including cold weather starts at as low as -40°F. The generator is tested and certified per the latest EPA, UL and IBC Seismic standards and is capable of meeting NFPA110 requirements when equipped with the necessary accessories and properly installed.

Flexible Exercise mode - The innovative, flexible exercise mode enables the generator to exercise at a time, frequency and duration that suits the customer's preference - as little as 2 minutes every 6 months - reducing unnecessary fuel consumption, emissions and noise.

Advanced Enclosure Design - The aesthetically appealing enclosure incorporates special designs that deliver the quietest generator of its kind. Aluminum material plus durable powder coat paint provides the best anti- corrosion performance. The generator set enclosure has been evaluated to withstand 180 MPH wind loads in accordance with ASCE7-10. The intelligent design has removable panels and service doors to provide easy access for service and maintenance.

Self-diagnostics and easy service - The generator is equipped with Cummins PowerCommand electronic control to provide industry- leading selfdiagnostic capabilities. In addition, critical components of the generator are designed to ensure service and preventive maintenance can be completed in a short period of time.

Weight, size and sound level

Weight: 1356 lbs. (615 kg)

Size:	Length 94 in (2388 mm), width 34 in (864 mm), height 45.5 in (1156 mm)
Sound:	63 dB(A) at 23 ft. (7 m) with sound level 2 enclosure

Series	Model	Phase	Voltage (V)	Frequency (Hz)	Rated amps ¹ (NG/LPV fuel)	Circuit breaker (Amps)
		1	120/240	60	166.7/166.7	200
RS40	C40 N6	3	120/208	60	138.8/138.8	175
R340		3	120/240	60	120.4/120.4	150
		3	277/480	60	60.2/60.2	80

¹ Derating guidelines: Engine power available up to 114 m (375 ft.) at ambient temperatures up to 40°C (104°F). Above these elevations derate at 4% per 305 m (1000 ft.) and 2% per 10°C above 40°C (104°F).

Our energy working for you."

©2019 Cummins Inc. | NAS-5778-EN (6/19) A052G011

Product features

Engine

- Natural gas/propane 1800 rpm engine
- Engine air cleaner normal duty
- Electronic governor, isochronous
- Engine starter, 12 VDC motor
- Shutdown low oil pressure
- Extension oil drain
- Engine oil

Fuel System

 Single fuel – natural gas or propane vapor, field selectable

Alternator

- 60 Hz, 1 phase, 4 lead, or 3 phase, 12 lead, 120°C temperature rise at 40°C ambient
- Exciter/voltage regulator torque match

Control

- PowerCommand 1.1
- Display language English
- Control mounting, right facing

Electrical

- Single circuit breaker, UL certified, right-side mounted
- Battery charging alternator, normal duty
- Battery charger 6 Amp, regulated

Cooling

- Generator set cooling capability 50 ° C
- Shutdown low coolant level
- Engine coolant 50/50 mixture
- Extension coolant drain

Enclosure

- Aluminum enclosure Sound Level 1 with muffler installed, sandstone color
- Wind rating 180 MPH

Code compliance

- UL 2200
- EPA emissions, emergency, stationary, 40CFR60
- IBC Seismic
- NFPA110 capable

Generator set application

- Coolant heater
- Crank case vent heater
- Large battery rack
- Flexible fuel line
- Literature (English) operator's manual, installation quick guide and manual, service manual

Warranty

- Base warranty 2-year standby
- Extended warranties available

Packaging

Shipping pallet, poly bag

Generator set performance

Governor regulation class: ISO 8528 Part 1 Class G2 Voltage regulation, no load to full load: ±1.0% Random voltage variation: ±1.0% Frequency regulation: Isochronous Random frequency variation: ± 0.25% @ 60 Hz Radio frequency emissions compliance: FCC code Title 47 part 15 Class B

Engine

Design: Turbo with after cooler Bore: 86.5 mm (3.4 in) Stroke: 100.0 mm (3.94 in) Displacement: 2.4 liters (143.5 in3) Cylinder block: Cast iron, in-line 4 cylinder Battery capacity: 550 amps at ambient temperature of 0°F to 32°F (-18°C to 0°C) Battery charging alternator: 50 amps Starting voltage: 12-volt, negative ground Lube oil filter type(s): Spin -on with relief valve Standard cooling system: 50°C (122°F) ambient cooling system

Rated speed: 1800 rpm

Fuel supply pressure

Minimum fuel supply pressure, kPa (in H2O): 1.5 (6.0)

Maximum fuel supply pressure, kPa (in H2O): 3.5 (14.0)

Control system

The PowerCommand® electronic control is standard equipment and provides total generator set system integration including automatic remote starting/stopping, precise frequency and voltage regulation, alarm and status message display, output metering, auto-shutdown at fault detection and NFPA 110 Level 1 compliance.

Sound attenuated enclosure

The aesthetically appealing enclosure incorporates special designs that deliver the quietest generator of its kind. Aluminum material plus durable powder coat paint provides the best anti-corrosion performance. The generator set enclosure has been evaluated to withstand 180 MPH wind loads in accordance with ASCE7-10. The intelligent design has removable panels and service doors to provide easy access for service and maintenance.

Average fuel consumption

Fuel consumption – natural gas


Load:	1/4	1/2	3/4	Full
Ft ³ /hr:	209.5	304.7	409.5	519.0
M ³ /hr:	5.9	8.5	11.5	14.5

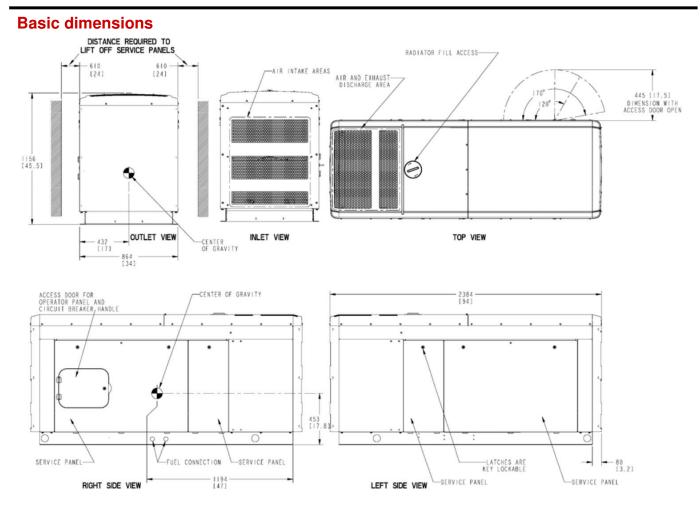
Fuel consumption – LP vapor

_	Load:	1/4	1/2	3/4	Full
	Ft ³ /hr:	83.0	121.7	166.0	193.6
	M³/hr:	2.3	3.4	4.6	5.4
_	Gal/hr	2.3	3.4	4.6	5.4

 $\frac{Conversion \ factor:}{8.58 \ ft^3 = 1 \ lb.} \\ 0.535m^3 = 1 \ kg \\ 36.39 \ ft^3 = 1 \ gal$

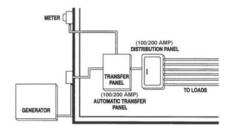
Easy service and installation



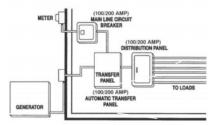


Note: This outline drawing is provided for general reference only and is not intended for use in design or installation. For more information, see Operators and Installation manuals or contact your distributor or dealer for assistance.

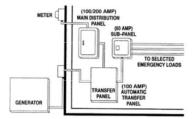
Automatic transfer panel configurations



Typical service entrance ATS model installation (100/200A)

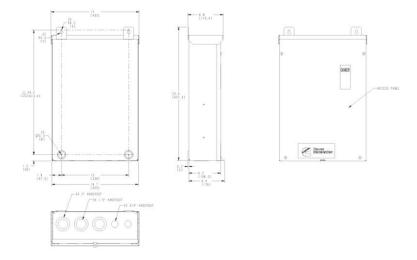


Typical non-service entrance ATS model installation (100/200A)

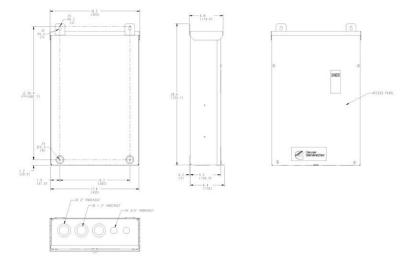


Dedicated emergency standby service system (100/200A)


100A RA Series Automatic Transfer Switch (ATS) Non-service entrance




200A RA Series Automatic Transfer Switch (ATS) Non-service entrance



100A and 200A RA Series Automatic Transfer Switch (ATS) Service entrance





Our energy working for you." ©2019 Cummins Inc. | NAS-5778-EN (6/19) A052G011

Accessories

- HMI211RS in-home display, including pre-configured 12-inch harness
- HMI211 remote display, including pre-configured 12-inch harness
- HMI220 remote display
- Auxiliary output relays (2)
- Auxiliary configurable signal inputs (8) and relay outputs (8)
- Annunciator RS485
- Internet monitoring device PowerCommand 500
- Battery chargers stand-alone, 12V
- Enclosure Sound Level 1 to Sound Level 2 upgrade kit
- Enclosure paint touch up kit
- Base barrier elevated generator set
- Alternator heater
- Maintenance and service kit
- Engine lift kit



Standby rating based on: Applicable for supplying emergency power for the duration of normal power interruption. No sustained overload capability is available for this rating. (Equivalent to fuel stop power in accordance with IS03046, AS2789, DIN6271

and BS5514) nominally rated. See T030.

WARNING:

WARNING:

Back feed to a utility system can cause electrocution and/or property damage. Do not connect to any building electrical except through an approved device or after building main breaker is open.

Transfer switch (sold separately)

- Automatic Transfer Switches available in various amperages.
- Service Entrance models are also available, which helps reduce the installation cost.
- All models UL listed to UL 1008 standard.
- Available for both Indoor and Outdoor applications.
- Compatibility with Cummins generator set helps reduce the installation time for the complete application.

Warranty policy

The Cummins RS and RX liquid cooled generator set models come with a 2-year base warranty when used in EPA-Stationary Emergency application. The RA series Automatic Transfer Switches come with a 2-year base warranty. Extended warranty options are available. Please contact Cummins dealers/distributors for details.

After sale support

Largest distributor/dealer support network

Cummins Power Generation generator sets are supported by the largest and best trained worldwide certified distributor/dealer network in the industry. The network of knowledgeable and highly trained dealers will help you select the right generator for your application and advise you on associated accessories for your generator. The dealer network can also help answer any questions you may have regarding operation and maintenances requirements of the generators. This same network offers a complete selection of commonly used generator set maintenance parts, manuals and specification sheets.

Manuals: Operation and installation manuals ship with the generator set. To obtain additional copies or other manuals for this model, see your distributor/dealer. To easily locate the nearest certified distributor/dealer for Cummins generators in your area, or for more information, contact us at 1-800-344-0039 or visit power.cummins.com.

Contact your distributor/dealer for more information.

North America 1400 73rd Avenue N.E. Minneapolis, MN 55432 USA

Phone 763 574 5000 Fax 763 574 5298

Our energy working for you."

©2019 Cummins Inc. All rights reserved. Cummins is a registered trademark of Cummins Inc. "Our energy working for you." is a trademark of Cummins Power Generation. Other company, product, or service names may be trademarks or service marks of others. Specifications are subject to change without notice.



NAS-5778-EN (6/19) A052G011