

OnLevel Test Report TL-6000 Balustrade Testing to BS 6180: 2011



DOCUMENT REFERENCE: DR-5220 PROJECT FILE REFERENCE: P10002

Prepared for: OnLevel

18 Church Street, Ashton under Lyne, Lancashire, OL6 6XE

Revision	Date	Reason for Issue:
Rev0	31/10/2019	Draft for External Review
Rev1	26/11/2019	Amended, Final Issue











CONTENTS

1.	INTRODUCTION	3
2.	TEST SAMPLES	3
3.	TEST PROGRAMME	4
4.	TEST METHOD	5
	RESULTS	

APPENDIX:

- A OnLevel Balustrade Drawings
- **B** Test Certificates

1. INTRODUCTION



STS-UK Group were commissioned by Onlevel to undertake a series of balustrade tests on their own products in accordance with BS 6180:2011. Static load testing was carried out as described in the aforementioned standard to determin the load characteristics of the products. All testing was carried out by STS-UK Group our their Ellesmere Port Testing facility. The purpose of the testing was to attain results and findings that could be analysed to see if the systems were capable of withstanding the imposed loadings described in BS 6180:2011.

Installation of the barriers were carried out by STS-UK Group with On Levels's own personel overseeoing the install.

The testing took place at the following address:

Site Address: STS-UK Group, Unit 4 Poole Hall Business Park, Poole Hall Road, Ellesmere Port, Cheshire, CH66 1UA

This report summarises the test results obtained during testing by STS-UK Group and does not provide any interpretation of those results.

2. TEST SAMPLES

The test samples were all provided by Onlevel and including all balustrade equipment and fixings. Each balustrade was fixed to a concrete section for testing. The concrete section was cast indoors and with a C60 grade concrete.

The samples provided were as follows:

• TL-6000 – various sizes

See Appendix A for Test Sample Drawings.



3. TEST PROGRAMME

The results tabulated below were found during testing between the 5th and 6th June 2019. For further analysis on the results found see section 4 of this report.

Test Item	System Size (mm)	Glass (mm)	Notes/Comments
TL-6000	1000 x 1200	10-1.52-10	
TL-6000	1000 x 1200	8-1.52-8	
TL-6000	1000 x 1200	6-1.5-6	

Table 1 – Test Programme



4. TEST METHOD

All balustrade testing was undertaken, as per BS 6180, by three separate methods. Firstly, a UDL (Uniformly Distributed Load) over the width of an individual panel, secondly an infill load over a m² section and finally a point load of 20mm² placed on the infill panel. The loads required for the standard varied from 0.36kN/m up to 3.0kN/m, depending on the client's request, the load is referenced in BS 6180:2011.

Following the installation of the balustrade by an OnLevel representative, the system was reviewed by and STS-UK technician. Following this a bespoke load frame was positioned in front of the balustrade and fixed down to the concrete floor.

The load frame held one hydraulic cylinder that was connected to a hand pump by way of hydraulic hoses and an in-line hydraulic pressure sensor. Once the frame and hydraulics were positioned, a draw wire displacement sensor was placed along the balustrade on a free-standing tripod as close to the hydraulic jack positions as possible and wired back to a logging system. The load was then applied in a steady manner, all displacement and forces were then dynamically recorded directly to a data logger. Once the test achieved its criteria, all imposed load was removed, and the permanent deflection noted down.

The tests were be deemed a success if the system's (1) demonstrated they did not suffer non-elastic displacements and (2) displacements did not exceed 25mm respectively to their individual criteria, in accordance with BS 6180. If non-elastic displacements do occur the test was aborted, and the system declared unfit for purpose.



5. RESULTS

All Testing found in this report was carried out in accordance with guidance found in BS 6180:2011. This standard states that the maximum allowable deflection at full load is 25mm.

Table 2 below shows the results found during the testing, for test certificates please see Appendix B.

Test Number	Product Type – Size - Glass	Date Tested	Test Type (UDL, Infill, Point load)	Load Applied	Result at Full Load (mm)	Pass/Fail
5	TL-6000 – 1200 x 1100 – 10-1.52-10	3 rd July 2019	UDL	0.74kN/m	20.35	Pass
6	TL-6000 – 1200 x 1100 – 10-1.52-10	3 rd July 2019	Point Load	0.5kN	5.73	Pass
7	TL-6000 – 1200 x 1100 - 10-1.52-10	3 rd July 2019	Infill	1.0kN/m ²	10.22	Pass
9	TL-6000 – 1200 x 1100 - 8-1.52-8	3 rd July 2019	UDL	0.74kN/m	24.78	Pass
10	TL-6000 – 1200 x 1100 - 8-1.52-8	3 rd July 2019	Point Load	0.5kN	21.11	Pass
11	TL-6000 – 1200 x 1100 - 8-1.52-8	3 rd July 2019	Infill	1.0kN/m²	14.33	Pass
12	TL-6000 – 1200 x 1100 – 6-1.5-6	3 rd July 2019	UDL	0.36kN/m	18.46	Pass
13	TL-6000 – 1200 x 1100 – 6-1.5-6	3 rd July 2019	Point Load	0.25kN	12.51	Pass
14	TL-6000 – 1200 x 1100 – 6-1.5-6	3 rd July 2019	Infill	0.5kN/m ²	10.06	Pass

Table 3 – Product Test Results

All Information found in this report is formed from factual results found during the testing of the products.

For photographic records of sample testing please see Appendix C.

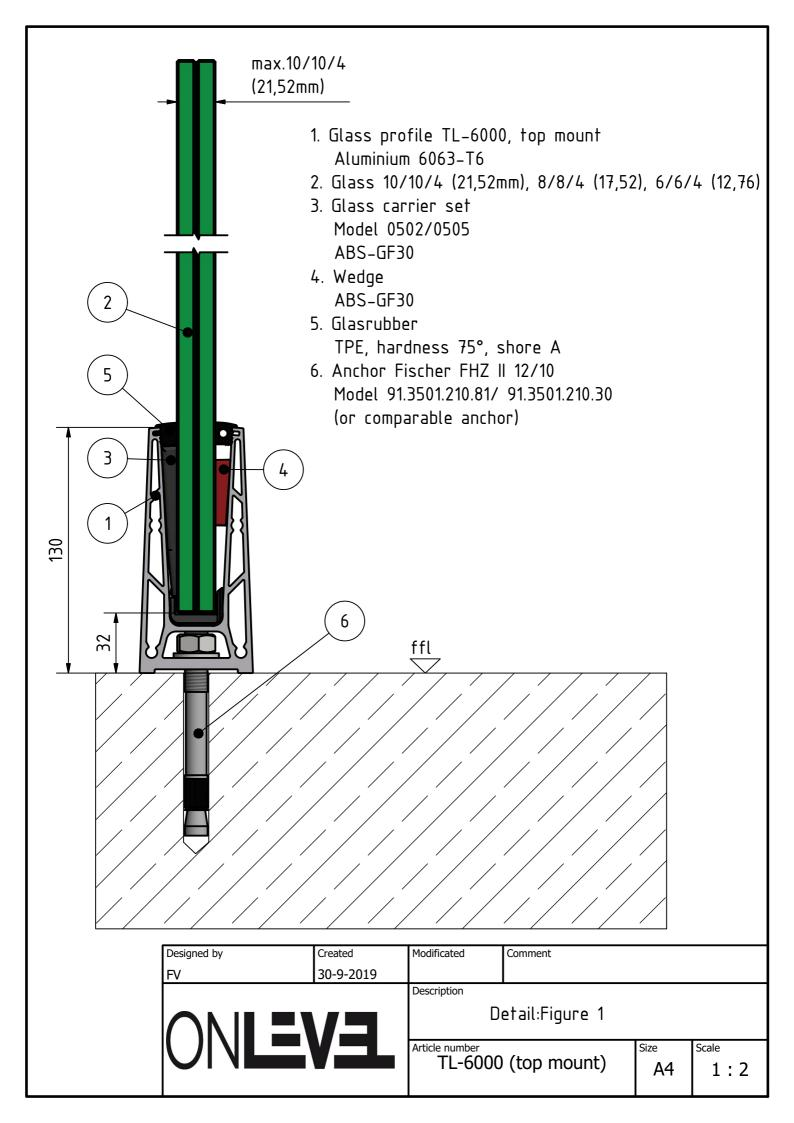
	Name	Signature	Date
Created By: Technical Director	Andrew Gore		26.11.2019
Checked By: Commercial Director	Ryan Kundi		26.11.2019

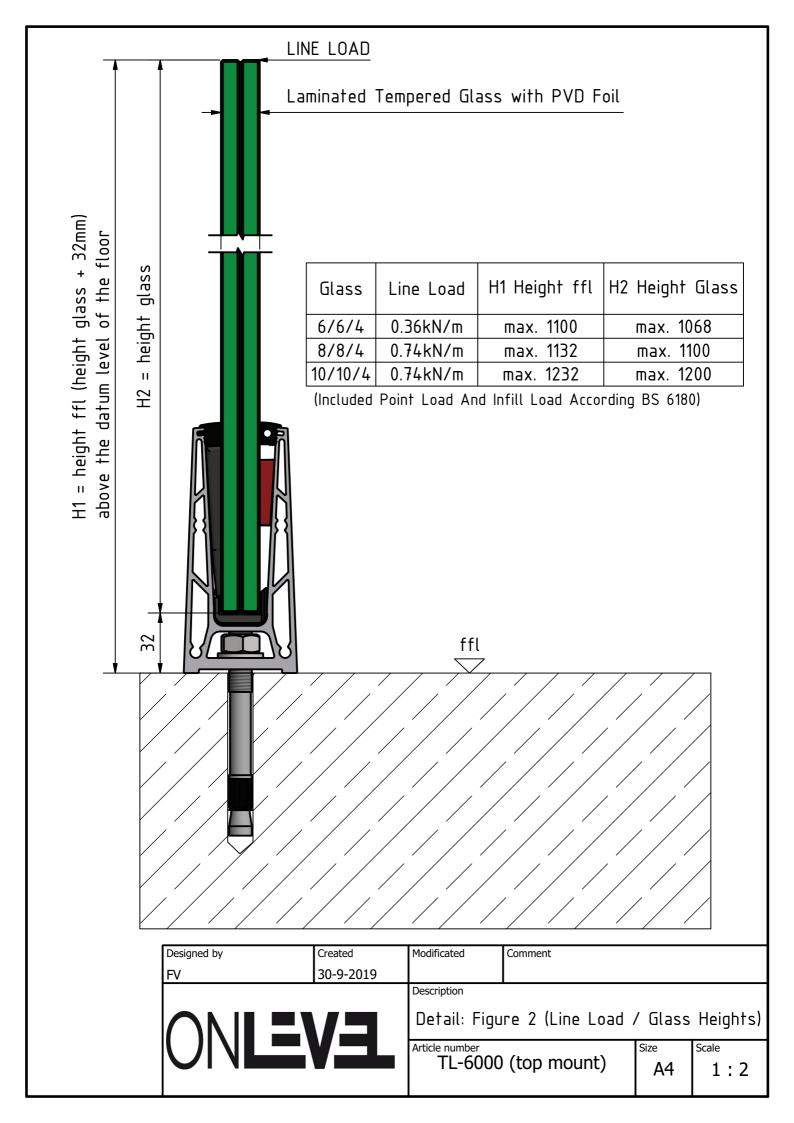
For and on behalf of Specialist Technical Services (U.K) Limited

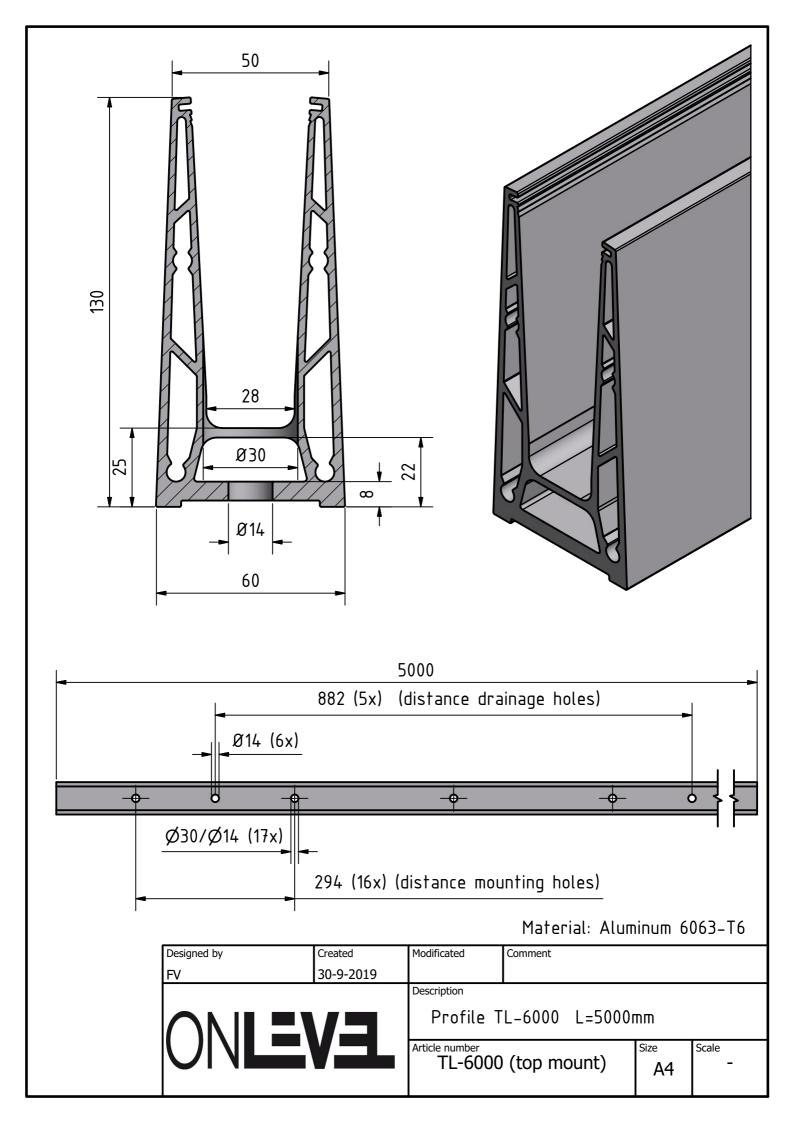


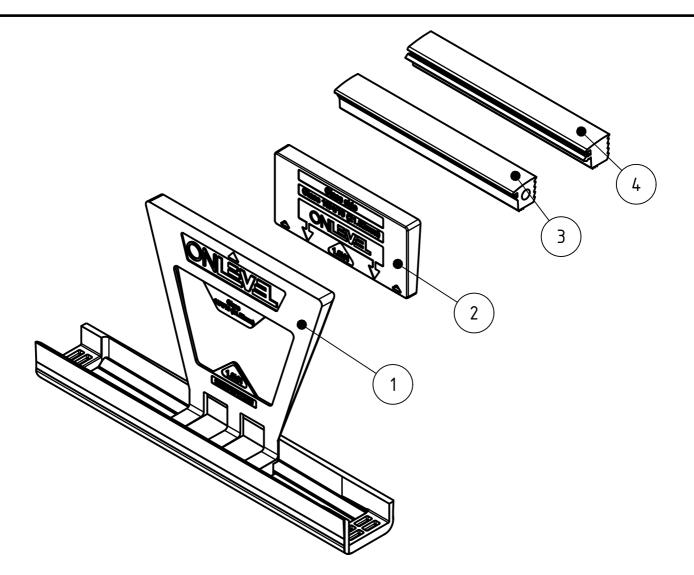
APPENDIX A

OnLevel Balustrade Drawings



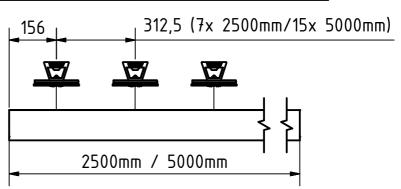






ITEM	PCS (L=2500mm)	PCS (L=5000mm)	Description
1	8	16	Flex-Fit 1.0KN
2	8	16	Glass Wedge 1.0KN
3	1 (L=2500mm)	1 (L=5000mm)	Rubber User Side
4	1 (L=2500mm)	1 (L=5000mm)	Rubber Falling Side

Distance Glass Carrier / Glass Wedges :



Designed by	Created	Modificated	Comment		
FV	30-9-2019				
		Description			
		Flex-F	its sets (quantit	ty and	distance)
	V	Article number		Size	Scale
		IL-6000	(top mount)	A4	-



APPENDIX B

Test Certificates



On behalf of OnLevel Ltd 8 Alexandria Court, Ashton Commerce Park, Ashton Commerce Park, Ashton-under-Lyne, Lancashire, OL7 0QN, United Kingdom

HORIZONTAL UDL 0.74kN, TL-6000 BARRIER

TEST DESCRIPTION: A uniformly distributed load was applied to the balustrade system at a height of 1100mm to

determine the deflection of the balustrade system when assembled. Independent drawstring potentiometers where positioned accordingly to measure the deflection of the installed system throughout the testing procedure. The balustrade system was installed by the client to their

own specification.

REF NO.: DR-5204 **DATE TESTED:** 03rd July 2019

JOB NO.: P10002 DATE REPORTED: N / A

CERTIFICATE NO.: IC8591 CERTIFICATE DATE: 17th July 2019

TEST DETAILS:

Barrier Test Height: 1200mm Barrier Test Length: 1000mm

Test Description: Test 5 – 0.74kN UDL – TL-6000

TEST RESULTS:

Load (kN/m)	Displacement (mm)	Permanent Displacement (mm)
0.74kN	20.35	2.38



ANALYSIS:

The balustrade system when assembled and tested in the manor indicated within this certificate conforms to BS6180:2011. The balustrade barrier achieved a loading of 0.74kN/m with a maximum recorded displacement of 20.35mm.



On behalf of OnLevel Ltd 8 Alexandria Court, Ashton Commerce Park, Ashton Commerce Park, Ashton-under-Lyne, Lancashire, OL7 0QN, United Kingdom

Point Load 0.5kN, TL-6000 BARRIER

TEST DESCRIPTION: A point load was applied to the balustrade system central of the glass pane to determine the

deflection of the balustrade system when assembled. Independent drawstring potentiometers where positioned accordingly to measure the deflection of the installed system throughout the testing procedure. The balustrade system was installed by the client to their own specification.

REF NO.: DR-5204 DATE TESTED: 03rd July 2019

JOB NO.: P10002 DATE REPORTED: N / A

CERTIFICATE NO.: IC8592 CERTIFICATE DATE: 17th July 2019

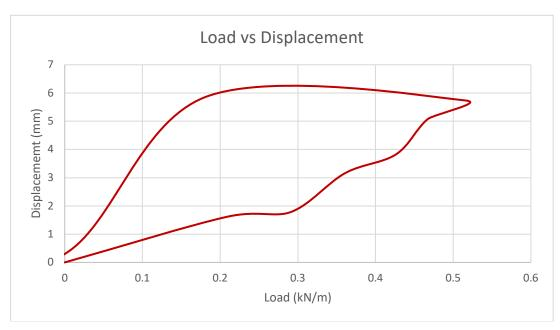
TEST DETAILS:

Barrier Test Height: 1200mm Barrier Test Length: 1000mm

Test Description: Test 6 – 0.5kN Point Load – TL-6000

TEST RESULTS:

Load (kN/m)	Displacement (mm)	Permanent Displacement (mm)
0.5kN	5.73	0.30



ANALYSIS:

The balustrade system when assembled and tested in the manor indicated within this certificate conforms to BS6180:2011. The balustrade barrier achieved a loading of 0.5kN/m with a maximum recorded displacement of 5.73mm.



On behalf of OnLevel Ltd 8 Alexandria Court, Ashton Commerce Park, Ashton Commerce Park, Ashton-under-Lyne, Lancashire, OL7 0QN, United Kingdom

Infill UDL 1kN, TL-6000 BARRIER

TEST DESCRIPTION: An Infill UDL was applied to the balustrade system using a large, square spreader reacting on

the glass pane to determine the deflection of the balustrade system when assembled. Independent drawstring potentiometers where positioned accordingly to measure the deflection of the installed system throughout the testing procedure. The balustrade system was installed by the client to their own specification.

REF NO.: DR-5204 **DATE TESTED:** 03rd July 2019

JOB NO.: P10002 DATE REPORTED: N / A

CERTIFICATE NO.: IC8593 CERTIFICATE DATE: 17th July 2019

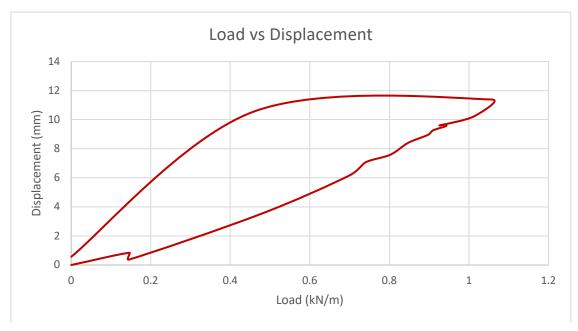
TEST DETAILS:

Barrier Test Height: 1200mm Barrier Test Length: 1000mm

Test Description: Test 7 – 1kN Infill UDL – TL-6000

TEST RESULTS:

Load (kN/m)	Displacement (mm)	Permanent Displacement (mm)
1kN	10.22	0.56



ANALYSIS:

The balustrade system when assembled and tested in the manor indicated within this certificate conforms to BS6180:2011. The balustrade barrier achieved a loading of 1kN/m with a maximum recorded displacement of 10.22mm.



On behalf of OnLevel Ltd 8 Alexandria Court, Ashton Commerce Park, Ashton Commerce Park, Ashton-under-Lyne, Lancashire, OL7 0QN, United Kingdom

HORIZONTAL UDL 0.74kN, TL-6000 BARRIER

TEST DESCRIPTION: A uniformly distributed load was applied to the balustrade system at a height of 1100mm to

determine the deflection of the balustrade system when assembled. Independent drawstring potentiometers where positioned accordingly to measure the deflection of the installed system throughout the testing procedure. The balustrade system was installed by the client to their

own specification.

03rd July 2019 REF NO.: DR-5204 **DATE TESTED:**

JOB NO.: P10002 **DATE REPORTED:**

N / A 22nd July 2019 **CERTIFICATE NO.:** IC8595 **CERTIFICATE DATE:**

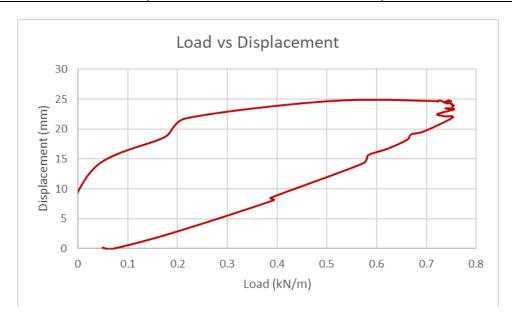
TEST DETAILS:

Barrier Test Height: 1200mm Barrier Test Length: 1000mm

Test Description: Test 9 - 0.74kN UDL - TL-6000 - 8mm Glass - 4 glass packers

TEST RESULTS:

Load (kN/m)	Displacement (mm)	Permanent Displacement (mm)
0.74kN	24.78	0.97



ANALYSIS:

The balustrade system when assembled and tested in the manor indicated within this certificate conforms to BS6180:2011. The balustrade barrier achieved a loading of 0.74kN/m with a maximum recorded displacement of 24.78mm.



On behalf of OnLevel Ltd 8 Alexandria Court, Ashton Commerce Park, Ashton Commerce Park, Ashton-under-Lyne, Lancashire, OL7 0QN, United Kingdom

Point Load 0.5kN, TL-6000 BARRIER

TEST DESCRIPTION: A point load was applied to the balustrade system central of the glass pane to determine the

deflection of the balustrade system when assembled. Independent drawstring potentiometers where positioned accordingly to measure the deflection of the installed system throughout the testing procedure. The balustrade system was installed by the client to their own specification.

REF NO.: DR-5204 **DATE TESTED:** 03rd July 2019

JOB NO.: P10002 DATE REPORTED: N / A

CERTIFICATE NO.: IC8596 CERTIFICATE DATE: 22nd July 2019

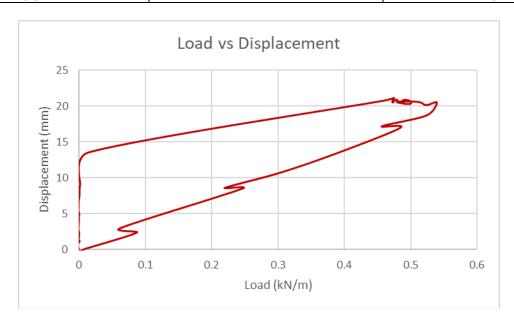
TEST DETAILS:

Barrier Test Height: 1200mm Barrier Test Length: 1000mm

Test Description: Test 10 – 0.5kN Point Load – TL-6000 – 8mm Glass – 4 glass packers

TEST RESULTS:

Load (kN/m)	Displacement (mm)	Permanent Displacement (mm)
0.5kN	21.11	1.10



ANALYSIS:

The balustrade system when assembled and tested in the manor indicated within this certificate conforms to BS6180:2011. The balustrade barrier achieved a loading of 0.5kN/m with a maximum recorded displacement of 21.11mm.



On behalf of OnLevel Ltd 8 Alexandria Court, Ashton Commerce Park, Ashton Commerce Park, Ashton-under-Lyne, Lancashire, OL7 0QN, United Kingdom

Infill UDL 1kN, **TL-6000 BARRIER**

TEST DESCRIPTION: An Infill UDL was applied to the balustrade system using a large, square spreader reacting on

the glass pane to determine the deflection of the balustrade system when assembled. Independent drawstring potentiometers where positioned accordingly to measure the deflection of the installed system throughout the testing procedure. The balustrade system was installed by the client to their own specification.

03rd July 2019 REF NO.: DR-5204 **DATE TESTED:**

JOB NO.: P10002 **DATE REPORTED:**

N / A 22nd July 2019 **CERTIFICATE NO.:** IC8597 **CERTIFICATE DATE:**

TEST DETAILS:

Barrier Test Height: 1200mm 1000mm Barrier Test Length:

Test Description: Test 11 - 8mm Glass - TL-6000 - 1kN - 4 packers

TEST RESULTS:

Load (kN/m)	Displacement (mm)	Permanent Displacement (mm)
1kN	14.33	0.26



ANALYSIS:

The balustrade system when assembled and tested in the manor indicated within this certificate conforms to BS6180:2011. The balustrade barrier achieved a loading of 1kN/m with a maximum recorded displacement of 14.33mm.



On behalf of OnLevel Ltd 8 Alexandria Court, Ashton Commerce Park, Ashton Commerce Park, Ashton-under-Lyne, Lancashire, OL7 0QN, United Kingdom

HORIZONTAL UDL 0.36kN, TL-6000 BARRIER

TEST DESCRIPTION: A uniformly distributed load was applied to the balustrade system at a height of 1100mm to

determine the deflection of the balustrade system when assembled. Independent drawstring potentiometers where positioned accordingly to measure the deflection of the installed system throughout the testing procedure. The balustrade system was installed by the client to their

own specification.

03rd July 2019 REF NO.: DR-5204 **DATE TESTED:**

JOB NO.: P10002 **DATE REPORTED:**

N / A 22nd July 2019 **CERTIFICATE NO.:** IC8598 **CERTIFICATE DATE:**

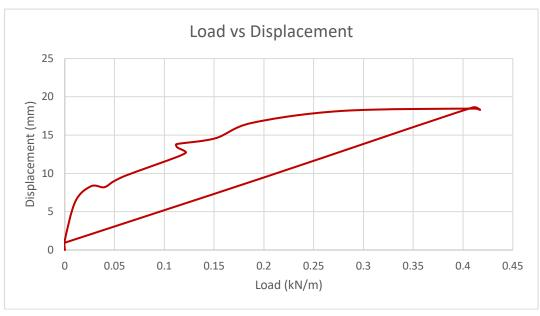
TEST DETAILS:

Barrier Test Height: 1200mm Barrier Test Length: 1000mm

Test Description: Test 12 - TL-6000 - 6mm x 1.5mm x 6mm GLASS - 0.36kN

TEST RESULTS:

Load (kN/m)	Displacement (mm)	Permanent Displacement (mm)
0.36kN	18.46	0.95



ANALYSIS:

The balustrade system when assembled and tested in the manor indicated within this certificate conforms to BS6180:2011. The balustrade barrier achieved a loading of 0.36kN/m with a maximum recorded displacement of 18.46mm.



On behalf of OnLevel Ltd 8 Alexandria Court, Ashton Commerce Park, Ashton Commerce Park, Ashton-under-Lyne, Lancashire, OL7 0QN, United Kingdom

Point Load 0.25kN, TL-6000 BARRIER

TEST DESCRIPTION: A point load was applied to the balustrade system central of the glass pane to determine the

deflection of the balustrade system when assembled. Independent drawstring potentiometers where positioned accordingly to measure the deflection of the installed system throughout the testing procedure. The balustrade system was installed by the client to their own specification.

REF NO.: DR-5204 **DATE TESTED:** 03rd July 2019

JOB NO.: P10002 DATE REPORTED: N / A

CERTIFICATE NO.: IC8599 CERTIFICATE DATE: 22nd July 2019

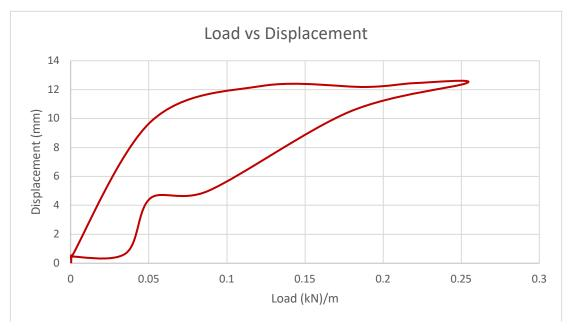
TEST DETAILS:

Barrier Test Height: 1200mm Barrier Test Length: 1000mm

Test Description: Test 13 - TL-6000 – 6mm x 1.5mm x 6mm GLASS - 0.25kN

TEST RESULTS:

Load (kN/m)	Displacement (mm)	Permanent Displacement (mm)
0,25kN	12.51	0.32



ANALYSIS:

The balustrade system when assembled and tested in the manor indicated within this certificate conforms to BS6180:2011. The balustrade barrier achieved a loading of 0.25kN/m with a maximum recorded displacement of 12.51mm.



On behalf of OnLevel Ltd 8 Alexandria Court, Ashton Commerce Park, Ashton Commerce Park, Ashton-under-Lyne, Lancashire, OL7 0QN, United Kingdom

Infill UDL 0.5kN, TL-6000 BARRIER

TEST DESCRIPTION: An Infill UDL was applied to the balustrade system using a large, square spreader reacting on

the glass pane to determine the deflection of the balustrade system when assembled. Independent drawstring potentiometers where positioned accordingly to measure the deflection of the installed system throughout the testing procedure. The balustrade system

was installed by the client to their own specification.

03rd July 2019 REF NO.: DR-5204 **DATE TESTED:**

JOB NO.: P10002 **DATE REPORTED:**

N / A 22nd July 2019 **CERTIFICATE NO.:** IC8600 **CERTIFICATE DATE:**

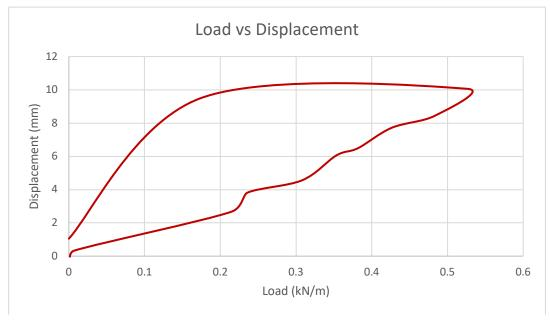
TEST DETAILS:

Barrier Test Height: 1200mm 1000mm Barrier Test Length:

Test Description: Test 14 - TL-6000 - 6mm x 1.5mm x 6mm GLASS - 0.5kN

TEST RESULTS:

Load (kN/m)	Displacement (mm)	Permanent Displacement (mm)
0.5kN	10.06	1.05



ANALYSIS:

The balustrade system when assembled and tested in the manor indicated within this certificate conforms to BS6180:2011. The balustrade barrier achieved a loading of 0.5kN/m with a maximum recorded displacement of 10.06mm.