Assessment, Analysis and Intervention using The Hope for Children and Families Approaches

ISPCAN Conference Prague September 2018

Stephen Pizzey

child family training

Child and Family Training 2018

The Process

(Pizzey, Bentovim, Cox, Bingley Miller & Tapp, 2016)

- Stage 1: Consider the referral and aims of the assessment
- Stage 2: Gather information on the child's developmental needs, parenting capacity and family and environmental factors
- **Stage 3:** Organise information and organise it using the Assessment Framework and a chronology
- Stage 4: Analyse the patterns of strengths and difficulties
- Stage 5: Make judgements based on a systemic analysis
- Stage 6: Make decisions and develop a plan of intervention
- **Stage 7:** Implement the plan of intervention, monitor and review progress

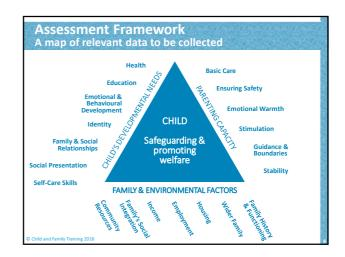
Child and Family Training 2018

Principles Underpinning The Assessment Framework

Assessments:

- are child centred;
- are rooted in child development;
- are ecological in their approach which means the child must be understood within the context of their family and this includes the:
- role of economic disadvantage
- role of friendship groups
- $\, \blacksquare \,$ impact of supportive families on parenting capacity; and
- the main areas which need to be taken account of include:
- child's developmental needs.
- parents or care giver's capacity to respond appropriately.
- wider family and environmental factors;

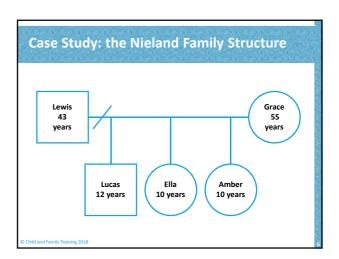
hild and Family Training 2018



Working with the Assessment Framework

- The Assessment Framework provides a map for assessing the needs of children
- The Child's Developmental Needs Domain of the Assessment triangle maps Strengths and Impairment in Development
- The Parenting Capacity Domain is concerned with Attributability.
- Where there is no observable or measurable impairment, the Parenting Capacity and Family and Environmental Factors Domains are relevant to the Likelihood of Impairment.

Note that the nature of any impairments is also relevant to attributability e.g. Autism is genetic, Cerebral Palsy is congenital in most instances.



Stage 1: Consider the referral and the aims of the assessment

Referrals from Ella and Amber's School and GP:

- Ella who has Down's Syndrome is becoming distressed, aggressive and oppositional in lessons
- Grace has to be called into school more often to help calm Ella down
- Grace showing signs of depression and complaining of having no help

Child and Family Training 201

Stage 2: Gather assessment information

The goals are to:

- Develop an understanding of the nature and level of a Ella's functioning
- Gain an understanding of factors affecting the Ella and her needs
- Develop partnerships
- Prepare for intervention if necessary

Good assessments use multiple sources of information. An assessment should not rely on one source of information.

Child and Family Training 201

Stage 2: Gather assessment information - Introduction to the HOME Inventory (Caldwell & Bradley, 2003; Cox et al, 2008)

The HOME Inventory is a standardised assessment of parenting and the quality of a child's home environment.

- The HOME uses a combination of direct observation along with an hour-long semi-structured interview with the main carer and the child
- ■Each inventory assesses key areas of the child's environment and parenting.
- ■There are a set of scales with clear definitions providing measures

Child and Family Training 2018

Stage 2: Gather assessment information - The HOME Inventories

There are four HOME inventories for children:

- 0 3 years
- 3 6 years
- 6 10 years
- 10 14 years

There are two Child Care HOME inventories for children:

- 0 3 years
- 3 6 years

There are twelve Disability Adapted HOME inventories for children:

- 0 3 years
- 3 6 years
- 6 10 years

Child and Family Training 2018



Stage 2: Gather assessment information - the UK Interview Approach (Cox et al 2009)

Aim to obtain Child's experiences, actions and responses of others by:

- getting detailed descriptions of events and behaviours "yesterday" not a "typical" day
- using requests for detailed descriptions
- focusing on what actually happened not what usually happens e.g. "what did he do?" not "what does he do?"

D Child and Family Training 201

Stage 2: Gather assessment information

- Watch 10 minute video of a Middle Childhood (6-10) HOME Assessment of Ella Nieland years 10 months with all the family present
- Take full notes of what you observe and what is reported

Stage 2: Gather assessment information - the Family Pack of Questionnaires and Scales

- Strengths and Difficulties Questionnaires
- Parenting Daily Hassles Scale
- Home Conditions Scale
- Adult Wellbeing Scale
- Adolescent Wellbeing Scale
- Recent Life Events Questionnaires
- Family Activity Scale
- Alcohol Scale

Child and Family Training 201

Stage 2: Gather assessment information – Questionnaires and Scales

Questionnaires and Scales have fixed wording and scoring thus:

- Scores provide guidance
- Can only be relied on if the interviewer finds out the meaning of the responses

Child and Family Training 201

Stage 2: Gather assessment information – Recent Life Events Questionnaire (Brugha et al, 1985)

- It focuses on recent life events (i.e. those occurring the last 12 months) but could be used over a longer time-scale
- Respondents are asked to identify which of the events still affects them
- It is intended to assist in the compilation of a social history
- Shown to reveal new information in known cases

Child and Family Training 2018

Stage 2: Gather assessment information – Recent Life Events Questionnaire (Brugha et al, 1985)

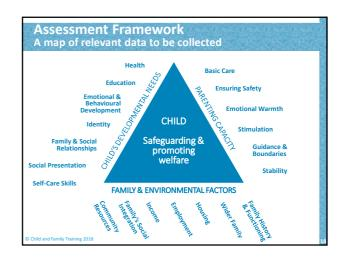
- Watch a video of the Recent Life Events Questionnaire being used with Grace Nieland
- Take full notes of what you observe and what is reported

Child and Family Training 201

Stage 3: Organise the information

Ensure that data (information) is placed in the appropriate dimension and domain by recording:

- Into the Child's Developmental Needs domain enter things that Ella says, does, and is reported and observed to do
- Into the Parenting Capacity domain enter things that Grace says, does, and is reported and observed to do
- Information about family history, parental mental health, relationships (including Amber and Lucas) and physical and social context in the Family and Environmental Factors domain



Stage 3: Organise the information

In pairs please review the pre-completed Assessment Framework regarding Ella

Check:

- Is there anything you want to add?
- What is not yet known which it is important to know?

Child and Family Training 201

Stage 4: Analyse the patterns of strengths and difficulties

- What is central is whether there is impairment or likelihood of impairment of the child's development.
- Difficulties/impairments in Parenting or broader
 Family and Environment may or may not be producing impairments in the child's development.

Child and Family Training 2018

Stage 4: Analyse the patterns of strengths and difficulties – principles underlying analysis

In analysing the organised information consideration should be given to:

- Processes the pattern of influences and
- Impact the weight/effect of factors/processes

© Child and Family Training 2018

Stage 4: Analyse the patterns of strengths and difficulties processes affecting child's development

Child's strengths in health and development

What are child's strengths in health and development - and how have they been brought about?

Child's impairments in health and development

What are child's impairments in health and development - and why have they occurred?

Child and Family Training 201

Stage 4: Analyse the patterns of strengths and difficulties - processes

Distinguish:

- What has brought things about from the past
- What keeps things going in the present

both of which

 Can help to predict what's likely to happen in the future if things carry on as they are

D Child and Family Training 201

Stage 4: Analyse the patterns of strengths and difficulties - impact

The two key elements of Impact are:

- Severity of difficulty: the weight of a negative factor or process
- Magnitude of strength: the weight of a positive factor or process

Thus once the processes have been analysed consider:

- What processes are having the biggest negative effect on the child's health and development
- Which are the greatest protective processes?

Stage 4: Analyse the patterns of strengths and difficulties - summary

In general:

- the more dimensions of domains that show difficulty;
- the more frequently those difficulties are manifest:
- the longer the difficulties have existed;
- the less the difficulties are modifiable;

then the greater the severity of the problem

Child and Family Training 201

Stage 4: Analyse the patterns of strengths and difficulties

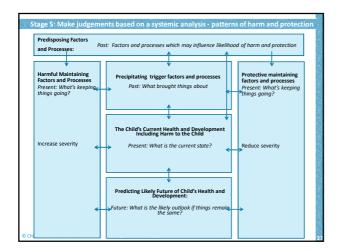
Child's strengths in health and development

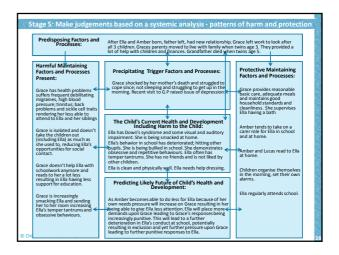
What are Ella's strengths in health and development?

Child's impairments in health and development

What are Ella's impairments in health and development?

ild and Family Training 201





Stage 6: Make decisions and develop a plan of intervention

- Develop a plan of intervention likely to achieve sufficient change within the child's developmental timeframe
- Decide on sequence of interventions in order to best meet the child and family's needs
- Identify outcomes related to hypotheses
- Identify measures for assessing whether change has been achieved for each planned outcome

D Child and Family Training 201

Stage 6: Make decisions and develop a plan of intervention -hypotheses and intervention

- Analysis of Pattern and Impact of Processes undertaken in stages 4 and 5 leads to hypotheses about Interventions to promote the child's development
- Interventions may be directed to any dimension in any domain



Research background to the Intervention Resources

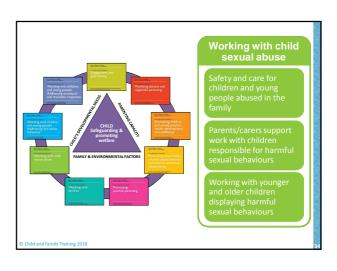
- Common practice elements are distilled which cut across many distinct specialist treatment protocols, procedures and processes – systemic, dynamic, CBT.
- Common factors such as the personal and interpersonal components of all interventions which engender hopefulness independent of approach – systemic, CBT, or dynamic.

hild and Family Training 201

Structure of the modules and practitioner guides

- Intervention guides for practitioners: summarises, theory, research and the approach being followed
- Content and materials by type for parents, children, and practitioners – relevant steps
- Suggested scripts
- Guidance notes for practitioners to support direct work
- Activities
- Practice/role plays and coaching
- Handouts for parents
- Worksheets

Child and Family Training 2018



Supporting children, young people and their carers (Two Guides) Developing a child-centred approach Psycho-deuctation about the effects of maltreatment Safety Planning Coping Skills Relating and calming Describing and monitoring feelings Activity selection Problem solving Problem solving Problem solving Working with mood problems Unviring with mood problems Developing positive relationships with Safety and solving relationships (One Guide) Supporting children's competence: The Good Uffer Coping with disruptive behaviour Leichanding Children's competence: The Good Uffer Coping with disruptive behaviour Assertiveness training Developing positive relationships with family and friends Support in every family Training 2018 Powering with parents (Four Guides) Leichids and their care and veliding relationship with a support in the suppor

Library of Modules

Which modules would you choose?

- Which modules would be most relevant to Ella and the Nieland family
- What are the priorities for work with the parents, child and family
- What are the goals which would indicate a good outcome
- What measures would you use to assess change

Children with disabilities

- What are the problems associated with having a disabled child, inherent developmental delays or disabilities, or delays and neglectful parenting?.
- Such children are likely to score far lower on developmental charts and achievements than a sibling, or children of a similar age in educational or play groups.
- This in turn has its own impact on the parent, whether the parent was responsible for the delay or disability or not.
- Discuss in pairs what responses parents might have

Child and Family Training 201

Responses to a child with disability

- Some parents find it impossible to accept the presence of a delay, blaming the professional's judgement.
- Some parents find it impossible to accept that specialist help may be necessary
- Alternatively, some develop a critical attitude towards the child, and perceive the child as lazy or stubborn, which in turn can lead to an abusive, negative cycle.
- Triggering of 'mourning' loss of the expected 'perfect' child – process of finding the lost child

Child and Family Training 2018

Summary of research on intervention – Fonagy et al 2016 – What works

- There is strong evidence with a high degree of consistency
 - across multiple mediator analyses that improvement in
 positive parenting, rather than reductions in harsh or
 negative parenting, is the key factor mediating change in
 child behaviour problem behaviour, even in the context of
 multiple, multiagency trials.
- This does not mean that harsh parenting does not have negative consequences; rather, an increase in positive parenting is (at least in these families) a "rate limiting factor" It is likely that reduction in coercive interactions is a necessary but not sufficient condition for improvement, whereas positive parenting is a necessary change

Child and Family Training 2018

Parenting Daily Hassles Scale (Crnic & Greenberg, 1990; Crnic & Booth 1991)

- The scale aims to assess 20 potential parenting 'daily' hassles experienced by adults caring for children in terms of their:
- Frequency and intensity
- Impact (challenging behaviour and parenting tasks)
- Used in a wide variety of research studies concerned with children and families – particularly families with young children
- Parents or care givers generally like filling it out because it touches on many aspects of being a
 parent that are important to them

Procedure for Administering Questionnaires

- Introduce the Questionnaire/Scale.
- Explain procedure for completing the Questionnaire/Scale
- Leave respondent to complete without interruption.
- If a respondent asks for clarification about a word or question ask them what they think it means. If they have misunderstood it provide guidance.
- Discuss response to individual items to find the meaning

Child and Family Training 201

Interview using Questionnaires

Ensure you:

- Get detailed descriptions of "actual" and not "typical" events and behaviours i.e. "could you tell me the last time this happened?"
- Use requests for detailed descriptions i.e. "what did that involve?" or "could you tell me a bit more about that please"
- Focus on what actually happened not what usually happened e.g. "what did he do?" not "what does he do?"
- The follow up with questions about how the respondent thinks and feels about such incidents

Practice interviewing using Questionnaires

In groups of three select who will be the two workers and Grace

- a worker introduces the Parenting Daily Hassles scale to Grace
- Grace and the workers read Grace's completed scale
- the social workers take it in turns to ask Grace for more information about her answers to some of the items


Child and Family Training 20:

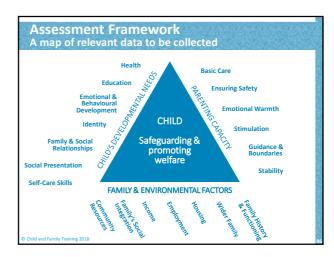
Parenting Daily Hassles Scale (Crnic & Greenberg, 1990; Crnic & Booth 1991)

Grace's scores regarding caring for Ella:

- Frequency and intensity
- Frequency 59 out of a maximum of 80
- Intensity/hassle score (caregivers subjective appraisal of how much these events hassle them – 76 out of a maximum of 100
- Impact (challenging behaviour and parenting tasks)
- Challenging behaviour as seen by parent in child 25 out of a maximum of 35
- Parenting tasks seen as difficult 31 out of a maximum of 40

Child and Family Training 2018





Stage 7: Implement the plan of intervention, monitor and review progress

- Undertake baseline assessments using identified measures for assessing change
- Undertake planned interventions
- Monitor child's safety, health and development and progress
- Repeat identified measures for assessing change
- Review whether there is evidence of the goals of intervention being achieved and child's developmental needs being met

Child and Family Training 20

Review of Learning

Surprises

Learnings

Satisfactions

Dissatisfactions

Discoveries

http://www.childandfamilytraining.org.uk

- Bentovim A., Cox A., Bingley Miller L. and Pizzey S. (2009) Safeguarding Children Living with Trauma and Family Violence: A Guide to Evidence-Based Assessment, Analysis and Planning Interventions. London: Jessica Kingsley.
- Bentovim, A., & Gray, J. (Eds.). (2016). Hope for Children and Families Intervention Resources. York: Child and Family Training.
- Caldwell, B.M. and Bradley, R.H. (2003) HOME Inventory: Administration Manual Comprehensive Edition. Little Rock, AR: University of Arkansas for Medical Sciences.
- Cox, A. and Bentovim, A. (2000) *The Family Pack of Questionnaires and Scales*. London: The Stationery Office.
- Cox, A., Pizzey, S. and Walker, S. (2009) *The HOME Inventory: A Guide for Practitioners The UK Approach*. York: Child and Family Training.
- Pizzey S., Bentovim A., Cox A., Bingley Miller L. and Tapp S. (2016) The Safeguarding Children Assessment and Analysis Framework. York: Child and Family Training.