WIDE OPEN AGRICULTURE QUARTERLY RESULTS REPORT Q3 FY23

April 2023







AREAS COVERED IN THIS REPORT







SIGNIFICANT PROGRESS ON NEW FOOD APPLICATIONS FOR BUNTINE PROTEIN® WELL RECEIVED IN MARKET

15 QUARTERS OF REVENUE GROWTH

(1) Q3 FY23 REVENUE \$2.9M

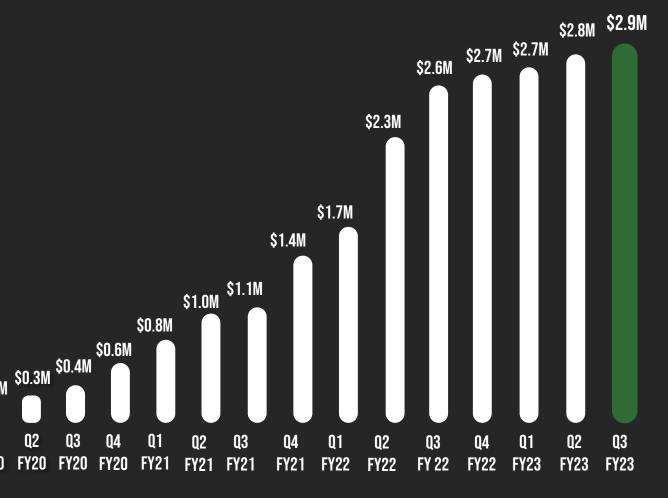




\$0.2M

Q1

FY20



QUARTERLY REVENUE AUD\$



\$12M DEBT FACILITY IN PLACE

- 1. \$12M in total debt facilities from National Australia Bank (NAB)
- 2. \$8M project-based debt for oat milk production;\$4M working capital facility
- **3. Overlap in equipment** required to produce Oat Milk & Buntine Protein[®] (e.g. decanting)
- **4. WOA has begun discussions** for financing remaining equipment for Buntine Protein[®] commercial production



GRANT INCOME TO RISE

- **1. WOA expecting grant funding of over \$1M** for 4 Returns, Export, and R&D activities in FY23
- 2. R&D Tax Incentive rebates expected this year, with first receipt by June 30, 2023
- **3. Awarded \$350K** by Commonland Foundation over three years; plus \$125K in government grants for Energy Efficiency and Export Development
- 4. Additional grant funding expected this fiscal year





2 BUNTINE PROTEIN® HIGHLIGHTS

BUNTINE PROTEIN[®] R&D UPDATE

- 1. Successful food application development in noodles, cheeses, flavoured milks, powders, dips, and baked goods
- 2. Samples well received by prospects and ingredient distributors
- 3. Refining recipe for Ready to Drink (RTD) Oat Milk featuring Buntine Protein® ahead of launch
- 4. Undertaking research on "meat mimics", solubility and gelation with other feedstocks



BUNTINE PROTEIN[®] BUSINESS UPDATE

- 1. Highest quality product ever produced coming out of Kewdale pilot plant
- 2. Successful road show featuring new applications of Buntine Protein[®]
- 3. Focused on converting indications of interest into sales orders and reservations in Australia, Europe, and North America
- 4. Working aggressively to build sales pipeline to support commercial scale manufacturing



COMMERCIAL PRODUCTION UPDATE

1Q FY23: WOA announced a partnership-based approach to large scale production versus its prior 'greenfield' facility strategy

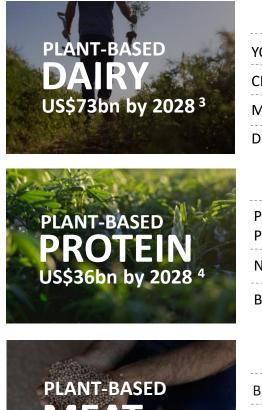
2Q FY23: Production at WOA's Pilot Plant reaches regular, consistent, high-quality output

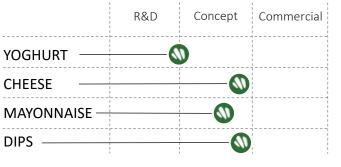
3Q FY23: Preliminary conversations with engineering consultants and potential production partners show potential for (versus 'greenfield' strategy): 1) faster time to market; 2) lower capital requirements; 3) stepped profile for capital investment in line with volume

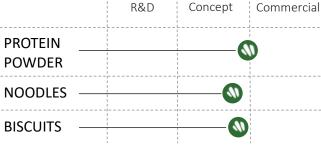
4Q FY23E: WOA expects that ongoing confidential negotiations with a potential strategic partner to produce Buntine Protein[®] will be complete by fiscal year end

BUNTINE PROTEIN® PRODUCT PIPELINE

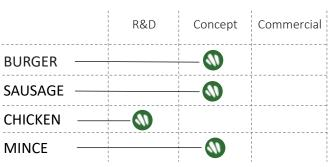
Potential future product & partner opportunities











Integrate into Oat Milk product line



BUNTINE PROTEIN® ENRICHED OAT MILK



	R&D	Concept	Commercial
3.4GR PROTEIN_ PER 100ML			









COMMITMENT TO VALUE CREATION AT DIRTY CLEAN FOOD

Leading regenerative food brand in Australia

TTM Sales: \$11.0M (38% growth vs prior year period)

15 quarters of sequential and year-on-year growth

3Q FY23 Sales: \$2.9M (11% YoY growth; 5% QoQ growth)

Focused on margin improvement and cost efficiencies

Exploring strategic options to enhance stakeholder value



DIRTY CLEAN FOOD DISTRIBUTION NETWORK

3Q FY23 marked a new record in direct retail sales

Product sold in 2,000+ locations in five countries

Ranged in leading retailers in every market

Ranged for second Coles Local in WA

Increasing uptake of plant-based products

Sales in over 1/3 of WA Good Food Guide Top 100







OUTLOOK

OUTLOOK FOR 4Q FY23

Multiple new offtakes signed for Buntine Protein®

Agreement for commercial production of Buntine Protein®

Positive growth at Dirty Clean Food vs 1H FY23

Multiple Buntine Protein® products at Dirty Clean Food

Improving margins and operating efficiency with reduced cash outflow

Update on domestic Oat Milk with Buntine Protein®



APPENDIX 4C - QUARTERLY Cash flow report



Wide Open Agriculture Ltd's cash position at 31 March 2023 was approximately AUD\$8.0m. The Company is adequately funded to continue its current activities and will continue to demonstrate appropriate fiscal restraint. During the quarter, payments for Research and Development of AUD\$562,282 represented costs involved with the development of the Company's novel plant-based protein (Buntine Protein®).

Payments for Product Manufacturing and Operating Costs represent costs associated with manufacturing Dirty Clean Food beef, lamb and other products including Oat milk. Payments for Advertising and Marketing represent costs associated with marketing the Company's Dirty Clean Food brand. Payments for Staff Costs represent salaries for administration, sales, distribution and general management activities.

Payments for Administration and Corporate Costs represent general costs associated with running the Company, including ASX fees, legal fees, rent, etc. Proceeds from issues of equity securities relates to options exercised. The aggregate amount of payments to related parties and their associates included in the current quarter Cash flows from operating activities were AUD\$45,000 comprising Directors fees, salaries and superannuation.

Cash outflows for the quarter were in line with management expectations. The cash balance at 31 March 2023 amounted to AUD\$8,012,830. Please refer to the Appendix 4C for further details on cash flows for the quarter and subsequent events.

DISCLAIMER

This presentation has been prepared by Wide Open Agriculture Limited (ASX: WOA) (the "Company"). It does not purport to contain all the information that a prospective investor may require in connection with any potential investment in the Company. You should not treat the contents of this presentation, or any information provided in connection with it, as financial advice, financial product advice or advice relating to legal, taxation or investment matters.

No representation or warranty (whether express or implied) is made by the Company or any of its officers, advisers, agents or employees as to the accuracy, completeness or reasonableness of the information, statements, opinions or matters (express or implied) arising out of, contained in or derived from this presentation or provided in connection with it, or any omission from this presentation, nor as to the attainability of any estimates, forecasts or projections set out in this presentation.

This presentation is provided expressly on the basis that you will carry out your own independent inquiries into the matters contained in the presentation and make your own independent decisions about the affairs, financial position or prospects of the Company. The Company reserves the right to update, amend or supplement the information at any time in its absolute discretion (without incurring any obligation to do so).

Neither the Company, nor its related bodies corporate, officers, their advisers, agents and employees accept any responsibility or liability to you or to any other person or entity arising out of this presentation including pursuant to the general law (whether for negligence, under statute or otherwise), or under the Australian Securities and Investments Commission Act 2001, Corporations Act 2001, Competition and Consumer Act 2010 or any corresponding provision of any Australian state or territory legislation (or the law of any similar legislation in any other jurisdiction), or similar provision under any applicable law. Any such responsibility or liability is, to the maximum extent permitted by law, expressly disclaimed and excluded.

Nothing in this material should be construed as either an offer to sell or a solicitation of an offer to buy or sell securities. It does not include all available information and should not be used in isolation as a basis to invest in the Company.

FUTURE MATTERS

This presentation contains reference to certain intentions, expectations, future plans, strategy and prospects of the Company. Those intentions, expectations, future plans, strategy and prospects may or may not be achieved. They are based on certain assumptions, which may not be met or on which views may differ and may be affected by known and unknown risks. The performance and operations of the Company may be influenced by a number of factors, many of which are outside the control of the Company. No representation or warranty, express or implied, is made by the Company, or any of its directors, officers, employees, advisers or agents that any intentions, expectations or plans will be achieved either totally or partially or that any particular rate of return will be achieved.

Given the risks and uncertainties that may cause the Company's actual future results, performance or achievements to be materially different from those expected, planned or intended, recipients should not place undue reliance on these intentions, expectations, future plans, strategy and prospects. The Company does not warrant or represent that the actual results, performance or achievements will be as expected, planned or intended.

US DISCLOSURE

This document does not constitute any part of any offer to sell, or the solicitation of an offer to buy, any securities in the United States or to, or for the account or benefit of any "US person" as defined in Regulation S under the US Securities Act of 1993 ("Securities Act"). The Company's shares have not been, and will not be, registered under the Securities Act or the securities laws of any state or other jurisdiction of the United States, and may not be offered or sold in the United States or to any US person without being so registered or pursuant to an exemption from registration including an exemption for qualified institutional buyers.



This presentation has been authorised and approved in accordance with the Company's published continuous disclosure policy and has been approved by the Board.

MATTHEW SKINNER

Chief Financial Officer M: (+61) 0468 303 620 E: matthew.s@wideopenagriculture.com.au

JAY ALBANY

Chief Executive Officer M: (+61) 0434 473 047 E: jay@wideopenagriculture.com.au

Appendix 4C

Quarterly cash flow report for entities subject to Listing Rule 4.7B

Name of entity		
Wide Open Agriculture Ltd		
ABN	Quarter ended ("current quarter")	
86 604 913 822	31 March 2023	

Con	solidated statement of cash flows	Current quarter \$A'000	Year to date (9 months) \$A'000
1.	Cash flows from operating activities		
1.1	Receipts from customers	2,754	8,098
1.2	Payments for		
	(a) research and development	(562)	(2,293)
	 (b) product manufacturing and operating costs 	(3,010)	(8,978)
	(c) advertising and marketing	(110)	(949)
	(d) staff costs	(1,597)	(4,543)
	(e) administration and corporate costs	(709)	(1,875)
1.4	Interest received	110	153
1.7	Government grants and tax incentives	0	0
1.8	Other – Commonland Grant	77	175
1.9	Net cash from / (used in) operating activities	(3,047)	(10,212)

2.	Cash flows from investing activities		
2.1	Payments to acquire or for:		
	(a) property, plant and equipment	(255)	(1,399)
	(d) intellectual property		
2.3	Cash flows from loans to other entities	9	1
2.6	Net cash from / (used in) investing	(246)	(1,398)
	activities		
3.	activities Cash flows from financing activities		

3.3 Proceeds from exercise of options

124

36

(3,047)

(246)

36

7

8,013

8,013

8,013

Current quarter

\$A'000

(10, 212)

(1,398)

124

24

8,013

11,263

11,263

45

Previous quarter

\$A'000

Current quarter

\$A'000

Cons	solidated statement of cash flows	Current quarter \$A'000	Year to date (9 months) \$A'000
3.4	Transaction costs related to issues of equity securities or convertible debt securities	0	0
3.10	Net cash from / (used in) financing activities	36	124
4.	Net increase / (decrease) in cash and cash equivalents for the period		
4.1	Cash and cash equivalents at beginning of period	11,263	19,475

ASX Listing Rules Appendix 4C (17/07/20)
+ See chapter 19 of the ASX Listing Rules for defined terms.

4.2

4.3

4.4

4.5

4.6

5.

5.1

5.4

5.5

6.

6.1

6.2

Net cash from / (used in) operating

Net cash from / (used in) investing activities

Net cash from / (used in) financing activities

Effect of movement in exchange rates on

Cash and cash equivalents at end of

Reconciliation of cash and cash

related items in the accounts

associates included in item 1

associates included in item 2

at the end of the quarter (as shown in the consolidated statement of cash flows) to the

Cash and cash equivalents at end of

quarter (should equal item 4.6 above)

Payments to related parties of the entity and their

Aggregate amount of payments to related parties and their

Aggregate amount of payments to related parties and their

Note: if any amounts are shown in items 6.1 or 6.2, your quarterly activity report must include a description of, and an

activities (item 1.9 above)

(item 2.6 above)

(item 3.10 above)

cash held

equivalents

Bank balances

associates

explanation for, such payments.

Other (provide details)

period

7.	Financing facilities Note: the term "facility" includes all forms of financing arrangements available to the entity. Add notes as necessary for an understanding of the sources of finance available to the entity.	Total facility amount at quarter end \$A'000	Amount drawn at quarter end \$A'000
7.1	Loan facilities	12,000	0
7.2	Credit standby arrangements	-	-
7.3	Other (please specify)	y) -	
7.4	Total financing facilities	-	-
7.5	Unused financing facilities available at quarter end		12,000
7.6	Include in the box below a description of each facility above, including the lender, interest rate, maturity date and whether it is secured or unsecured. If any additional financing facilities have been entered into or are proposed to be entered into after quarter end, include a note providing details of those facilities as well.		
	 \$8m Corporate Markets Loan – Floating Rate +3.25%, 3 years, secured \$1.5m Overseas Bills Purchased Facility – Floating Rate +2.7%, secured \$1.0m Trade Refinance Facility – Floating Rate +2.7%, secured \$1.5m Invoice Finance Facility – Floating Rate +2.7%, secured See ASX announcement dated 2 March for the full announcement regarding the financing facilities. 		

8.	Estimated cash available for future operating activitie	es \$A'000	
8.1	Net cash from / (used in) operating activities (item 1.9)	(3,047)	
8.2	Cash and cash equivalents at quarter end (item 4.6)	8,013	
8.3	Unused finance facilities available at quarter end (item 7.5)	12,000	
8.4	Total available funding (item 8.2 + item 8.3)	20,013	
8.5	Estimated quarters of funding available (item 8.4 divided b item 8.1)	y 6.6	
	Note: if the entity has reported positive net operating cash flows in item 1.9, answer item 8.5 as "N/A". Otherwise, a figure for the estimated quarters of funding available must be included in item 8.5.		
8.6	If item 8.5 is less than 2 quarters, please provide answers to the following questions:		
	8.6.1 Does the entity expect that it will continue to have the current level of net operating cash flows for the time being and, if not, why not?		
	Answer: n/a		
	8.6.2 Has the entity taken any steps, or does it propose to ta cash to fund its operations and, if so, what are those st believe that they will be successful?		

Answer: n/a

8.6.3 Does the entity expect to be able to continue its operations and to meet its business objectives and, if so, on what basis?

Answer: n/a

Note: where item 8.5 is less than 2 quarters, all of questions 8.6.1, 8.6.2 and 8.6.3 above must be answered.

Compliance statement

- 1 This statement has been prepared in accordance with accounting standards and policies which comply with Listing Rule 19.11A.
- 2 This statement gives a true and fair view of the matters disclosed.

Date: 28 April 2023

Authorised by: By the Board (Name of body or officer authorising release – see note 4)

Notes

- This quarterly cash flow report and the accompanying activity report provide a basis for informing the market about the entity's activities for the past quarter, how they have been financed and the effect this has had on its cash position. An entity that wishes to disclose additional information over and above the minimum required under the Listing Rules is encouraged to do so.
- 2. If this quarterly cash flow report has been prepared in accordance with Australian Accounting Standards, the definitions in, and provisions of, AASB 107: Statement of Cash Flows apply to this report. If this quarterly cash flow report has been prepared in accordance with other accounting standards agreed by ASX pursuant to Listing Rule 19.11A, the corresponding equivalent standard applies to this report.
- 3. Dividends received may be classified either as cash flows from operating activities or cash flows from investing activities, depending on the accounting policy of the entity.
- 4. If this report has been authorised for release to the market by your board of directors, you can insert here: "By the board". If it has been authorised for release to the market by a committee of your board of directors, you can insert here: "By the [name of board committee – eg Audit and Risk Committee]". If it has been authorised for release to the market by a disclosure committee, you can insert here: "By the Disclosure Committee".
- 5. If this report has been authorised for release to the market by your board of directors and you wish to hold yourself out as complying with recommendation 4.2 of the ASX Corporate Governance Council's Corporate Governance Principles and Recommendations, the board should have received a declaration from its CEO and CFO that, in their opinion, the financial records of the entity have been properly maintained, that this report complies with the appropriate accounting standards and gives a true and fair view of the cash flows of the entity, and that their opinion has been formed on the basis of a sound system of risk management and internal control which is operating effectively.