

RECIPE - 9CL **EFFETE IN RCX**

CANDLE

DESCRIPTION

EFFETE

TOP NOTES - LAVENDER, CINNAMON

HEART NOTES - CYPRIOL, MYRRH,
HELIOTROPE, GUAIACWOOD

BASE NOTES - MOSS, AMBER, XANILLA, TONKA, BENZOIN, SUEDE

INGREDIENTS FOR EACH CANDLE

1x 9cl glass jar

7.5g of Effete Fragrance Oil

<u>67.5g of Candle Shack Ecosystem RCX</u>

1x Stabilo4 Wick

1x 15mm Adhesive Wick Pad

1x WickClaw Tool for 9cl Glass

WAX

Candle Shack's EcoSystem Rapeseed & Coconut (RCX) is a natural wax blend. It was developed in Europe exclusively for Candle Shack and is made from rapeseed and coconut oil... and nothing else! It is free from paraffin, soy, palm, beeswax and synthetic additives.

VESSEL

Our Lauren 9cl Votive glass is manufactured in Italy and meets the highest standards of clarity and tolerance.

Height: 67mm
Diameter: 56mm
Internal height: 57mm

WICK

Stabilo candle wicks are one of the best and brightest wicks for home and professional scented candles alike. They are coreless, non-directional flat-braided wicks with a special paper filament woven around them. With their unique configuration, they enable consistent capillary action while ensuring a wick trimming flame posture. All wicks are 110mm long with a thin paraffin coating for stability.

USAGE RECOMMENDATIONS

- We recommend heating RCX to 60°C to melt.
- Add the fragrance at 60°C and stir for 60 seconds.
- The mixture is ready to pour at 38°C into glasses at room-temperature.
- If the top is uneven once set, you can flash the surface with a heat gun or do a top-up pour to get a clean finish.
- Leave the candle to cure for at least 2 days for the best results.

DISCLAIMER

Each report shows test results for a set of candles made by Candle Shack's R&D team for that particular recipe. The test reports are not a guarantee that all candles made to the recipe will burn in exactly the same way. Variables such as ambient temperature, air flow, or the manufacturing process can affect the burning profile of a candle, so it is recommended that candle makers conduct their own testing to ensure that they are satisfied with the performance of their product.



Candle Shack Ltd Unit A, West Carron Works Stenhouse Rd Carron Stirlingshire FK2 8DR

Technical report on a test set of candles made in Candle Shack R&D department for sooting behaviour testing and fire safety testing

Date of Report: 02/11/21 Testing Period: 21/10/2021 to 29/10/2021

| Sample Ref | CS0336T-1 | No. of Samples | 3 | | |
|------------------|--|--------------------|-------------------|-------|--|
| Candle Name | 9cl Effete Candle, 10% in RCX | | | | |
| Description | 75g Rapeseed & Coconut Wax Fragranced Candle | | | | |
| Fragrance | Effete | Weight per candle | 7.5g | | |
| Wax | Candle Shack Ecosystem RCX | | Weight per candle | 67.5g | |
| Colour | White | Height | 67mm | | |
| Wick Type | Stabilo4 | Top Diameter (ext) | 56mm | | |
| Wick Positioning | Centred | Top Diameter (int) | 51mm | | |
| Surface Defects | None | Base Diameter | 50mm | | |

TECHNICAL REPORT

Part 1: SPECIFICATION FOR SOOTING BEHAVIOUR

To evaluate the performance of a test set of candles in a controlled environment against the requirements of **BS EN 15426:2018** (Candles. Specification for sooting behaviour)

Part 2: SPECIFICATION FOR FIRE SAFETY

To evaluate the performance of a test set of candles in a controlled environment against the requirements of **BS EN 15493:2019** (Candles. Specification for fire safety)

Page 1 of 5



Candle Shack Ltd Unit A, West Carron Works Stenhouse Rd Carron Stirlingshire FK2 8DR

Part 1: SPECIFICATION FOR SOOTING BEHAVIOUR

Requirement

When tested in accordance with clause 9 of EN 15426:2018, the average soot index per hour from three tests (samples) shall be less than 1.0/h

The room temperature during testing was 20±5°C

Wicks were trimmed to 5mm before lighting.

Cycles: 2 x 240 ± 5 min cycles with >60min pause between cycles)

Soot testing was performed in wire mesh cylinder Type 1 (Diameter: 230 ± 10 mm)

| | Sample Ref. | Total burn time $t_{\rm m}$ (h) | Hourly soot index Si _h | Average soot index per hour Si _h | Result |
|-----|-------------|---------------------------------|--------------------------------------|--|--------|
| | CS0336T-1.1 | 8.00 | 0.03 | | |
| | CS0336T-1.2 | 8.00 | 0.12 | 0.05 | PASS |
| - 1 | CS0336T-1.3 | 8.00 | 0.00 | | |

Page 2 of 5



Candle Shack Ltd Unit A, West Carron Works Stenhouse Rd Carron Stirlingshire FK2 8DR

Part 2: SPECIFICATION FOR FIRE SAFETY

| Test Property | Test Method | Requirements | Result |
|-------------------------------|--|--|---------------------|
| Stability | Stability EN 15493:2019 4.1 (Visual Check) Candle should not tip over when placed on a 10° incline plane | | PASS |
| Secondary Ignition | EN 15493:2019 4.2 (Visual Check) | No secondary ignition shall occur for more than 10 s | PASS |
| Flame Height | EN 15493:2019 4.3 (Measurement) | The flame height for all candle types, except for tea lights, shall not exceed 75mm. The flame height for tea lights shall not exceed 30mm | PASS |
| Behaviour after extinguishing | EN 15493:2019 4.5.1 (Visual Check) | After extinguishing the candle shall not spontaneously re-light | Maximum: 20 mm PASS |
| | EN 15493:2019 4.5.2 (Measurement) | The wick shall not continue to glow or smoke for an average time of more than 30 s after extinguishing | PASS |
| | | | Average: 8 s |
| C4-: C EN 13493.2019 4.0 | | The container shall not crack or break at any time throughout the burning test | PASS |

The room temperature during testing was 20±5°C Wicks were trimmed to 5mm before lighting.

Candle Performance (240 ± 5 min cycles with >60min pause between cycles)

| Candie Performance (240 ± 5 min cycles with >60min pause between cycles) | | | | |
|--|------------------|---------------------------|----------------------------|-------------------------------|
| Sample Ref. | Gross Weight (g) | Total Wax Consumed (g) | *Total Burning Time (h) | Wax Consumption Rate (g/h) |
| CS0336T-1.1 | 199.0 | 64.0 | 28.2 | 2.27 |
| CS0336T-1.2 | 199.9 | 64.5 | 28.2 | 2.29 |
| CS0336T-1.3 | 201.2 | 66.3 | 28.2 | 2.35 |

^{*}If a candle self-extinguishes during the final burn cycle, the time of self-extinguishing is estimated

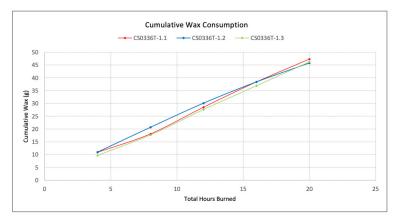
| Notes and Discussion. | | | | |
|-----------------------|--|--|--|--|
| | | | | |
| | | | | |
| | | | | |
| | | | | |
| | | | | |
| | | | | |
| | | | | |
| | | | | |
| | | | | |
| | | | | |
| | | | | |
| | | | | |
| | | | | |
| | | | | |
| | | | | |
| | | | | |
| | | | | |

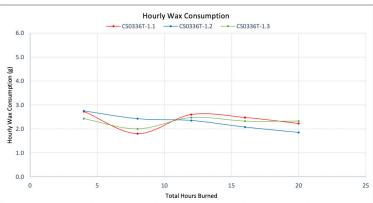
Page 3 of 5



Candle Shack Ltd Unit A, West Carron Works Stenhouse Rd Carron Stirlingshire FK2 8DR

CHARTS





Page 4 of 5

CANDLE SHACK

Candle Shack Ltd Unit A, West Carron Works Stenhouse Rd Carron Stirlingshire FK2 8DR

IMAGE GALLERY









End of Burn Front- Sample 1

End of Burn Front- Sample 2







END OF REPORT

David Barn Head of R&D

Page 5 of 5