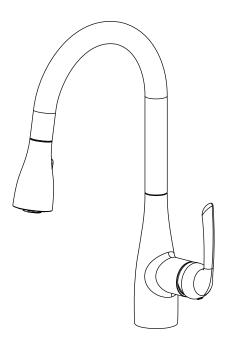




INSTALLATION GUIDE




Single Handle Pull-Down Kitchen Faucet A-810



INSTALLATION TIPS

- Allora USA suggests using a locally licensed plumber for installation.
- Check if all the parts are present before beginning the installation.
- Cover your drain during the installation to avoid losing parts.



TROUBLESHOOTING

If you've followed the instructions carefully and your faucet still does not work properly, take these corrective steps.

PROBLEM	CAUSE	ACTION
Leaks underneath handle.	Retainer nut has come loose. O-ring is dirty or damaged.	Tighten the retainer nut. Clean or replace O-ring. If necessary, replace cartridge.
Aerator leaks or has an inconsistent water flow pattern.	Aerator is dirty or misfitted.	Unscrew aerator, remove any debris, check seating of rubber seal then re-assemble aerator. If necessary, replace aerator.

Need help? For technical assistance or replacement parts, please contact Allora USA Customer Service and one of our representatives will be happy to assist you:

Call 571-291-3484 or email Customerservice@allorausa.com

CARE & MAINTENANCE

To keep the product clean & shining, follow the steps below:

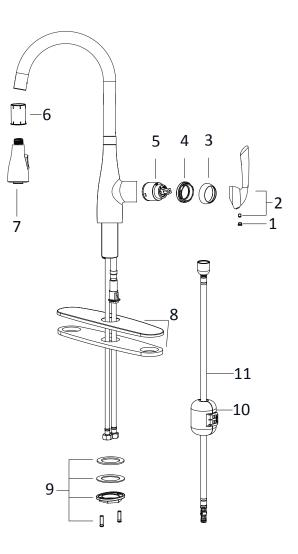
- 1. Rinse with clean water & dry with a soft cloth
- 2. Do not clean with soaps, acid, polish, abrasives or harsh cleaners
- 3. Do not use cloth with a coarse surface
- 4. Unscrew the aerator and clean when necessary



This product is engineered to meet the EPA WaterSense flow requirement. The flow rate is governed by the flow controller. If replacement is ever required, be sure to replace it with a WaterSense compliant flow controller to retain the water conserving flow rate of this product.

PARTS DIAGRAM

No.	Description	Part No.
1	Hot/Cold Indicator	AL4-10
2	Metal Handle	
3	Trim Cap	
4	Cartridge Lock Nut	
5	Ceramic Disc Cartridge (35mm)	AL1-05
6	Hose Guide	
7	Spray Head	AL810
8	Deck Plate (Optional)	
9	Two-Screw Lock Nut	AL4-13
10	Counterweight	AL4-08
11	Spray Hose	AL2-03



IMPORTANT

Register Your Allora USA Product

http://www.allorausa.com/registration

Activate Your Warranty Access Premium Customer Support Get Product Information



REGISTER TODAY