

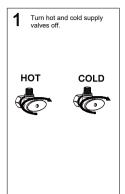


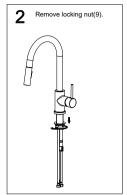
Single Handle Pull-Down Kitchen Faucet A-805

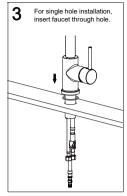


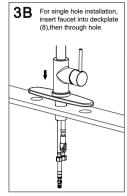
INSTALLATION TIPS

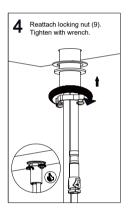
- Allora USA suggests using a locally licensed plumber for installation.
- Check if all the parts are present before beginning the installation.
- Cover your drain during the installation to avoid losing parts.

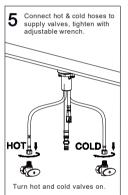


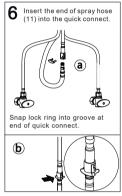




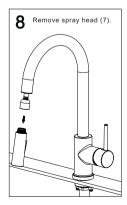


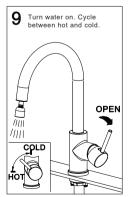


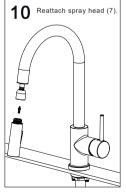












TROUBLESHOOTING

If you've followed the instructions carefully and your faucet still does not work properly, take these corrective steps.

| PROBLEM | CAUSE | ACTION |
|--|---|---|
| Leaks underneath handle. | Retainer nut has come loose. O-ring is dirty or damaged. | Tighten the retainer nut. Clean or replace O-ring. If necessary, replace cartridge. |
| Aerator leaks or has an inconsistent water flow pattern. | Aerator is dirty or misfitted. | Unscrew aerator, remove any debris, check seating of rubber seal then re-assemble aerator. If necessary, replace aerator. |

Need help? For technical assistance or replacement parts, please contact Allora USA Customer Service and one of our representatives will be happy to assist you:

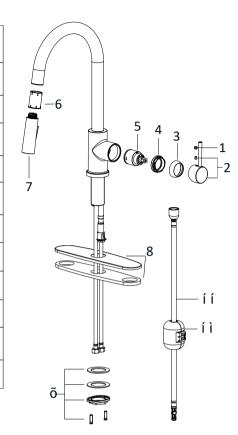
Call 571-291-3484 or email Customerservice@allorausa.com

CARE & MAINTENANCE

To keep the product clean & shining, follow the steps below:

- 1. Rinse with clean water & dry with a soft cloth
- 2. Do not clean with soaps, acid, polish, abrasives or harsh cleaners
- 3. Do not use cloth with a coarse surface
- 4. Unscrew the aerator and clean when necessary

| No. | Description | Part No. |
|-----|-------------------------------|----------|
| 1 | Hot/Cold Indicator | AL4-10 |
| 2 | Metal Handle | |
| 3 | Trim Cap | |
| 4 | Cartridge Lock Nut | |
| 5 | Ceramic Disc Cartridge (35mm) | AL1-05 |
| 6 | Hose Guide | |
| 7 | Spray Head | AL805 |
| 8 | Deck Plate (Optional) | |
| 9 | Two-Screw Lock Nut | AL4-13 |
| 10 | Counterweight | AL4-08 |
| 11 | Spray Hose | AL2-03 |



IMPORTANT

Register Your Allora USA Product

http://www.allorausa.com/registration

Activate Your Warranty
Access Premium Customer Support
Get Product Information



REGISTER TODAY