



# **WADE 6636**

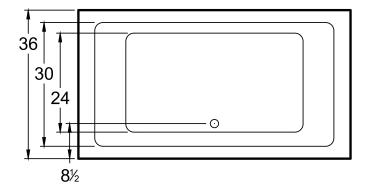


# **DIMENSIONS**

66 x 36 x 22 deep (1676 x 914 x 559 mm) Gallon to Overflow = 65 (Liters = 246)

### **MATERIAL**

Acrylic

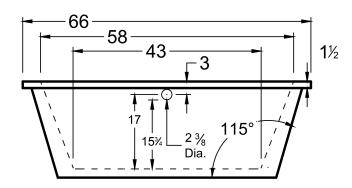


## **TUB FLOOR**

Textured

### **UNDERMOUNT: NO**

This tub is not designed for undermount installation.



# **APPROVALS & COMPLIANCE**

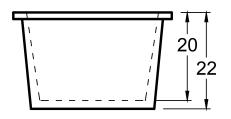


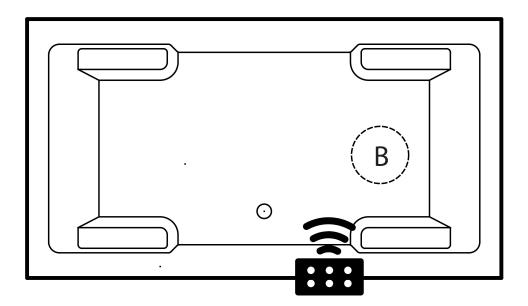


Americh products meet or exceed the following standards:

- Underwriters Laboratories (UL)
- Underwriters Laboratories Canada (cUL)
- ANSI Z124.1 ANSI A112-19.7
- ANSI A112.19.8

Contact Americh for additional approvals.





#### **LEGEND**





# Airbath System III

Blower must be remotely located (Diagram is required for custom blower connection locations)

# **STANDARD EQUIPMENT**

- Americh Remote Control (with AirBath System only)
- Integral Waste & Overflow
- Lift Bag Included

#### **OPTIONAL ACCESSORIES**

- Dual Color (Premium Color Upcharge)
- Linear Waste & Overflow Upgrade
- Pillows: 12" Angle

#### **INSTALLATION TIPS**

- Install according to Owner's Manual and local codes.
- Always consult your local plumber for recommendations as installations will vary.
- The bath must be secured to the floor by applying a bead of silicone around the base.
- Installation must be carried out according to the manufacturer instructions.
- Hot water supply should be 65-75% of tub capacity or greater.
- Tubs with Airsystem may require piping thru the subfloor. Bathrooms on concrete slab may require modification to the tub or installation on a platform to run air piping to the blower in a remote location. (Remote Blower Location Required)

## **ELECTRICAL REQUIREMENTS**

Americh recommends one 20 amp ground fault circuit interrupter (GFCI) for each power supply provided with the bathtub.