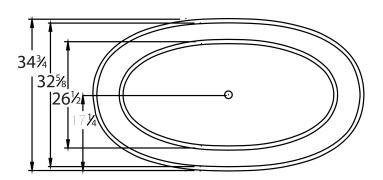
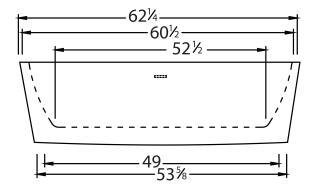
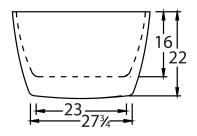


# **ORLEANS 6235**









### **DIMENSIONS**

62 x 35 x 22 deep (1575 x 889 x 559 mm) Weight of tub = 350 lbs (159 kg) Gallons to overflow = 80 (Liters = 303)

## **MATERIAL**

Solid Surface/Mineral Cast

#### **TUB FLOOR**

Non-Textured

## **UNDERMOUNT: NO**

This tub is not designed for undermount installation.

# **APPROVALS & COMPLIANCE**





Americh products meet or exceed the following standards:

- Underwriters Laboratories (UL)
- Underwriters Laboratories Canada (cUL)
- ANSI Z124.1 ANSI A112-19.7
- ANSI A112.19.8

Contact Americh for additional approvals.

#### **FEATURES**

Available in Glossy White and Matte White Integral linear waste & overflow with toe touch drain in PC Lift Bag Included

## **OPTIONAL ACCESSORIES**

Toe Touch Drain Upgrade - (PB,PN,SN,ORB)
Optional Linear Overflow Plate - (PB,PC,PN,SN,ORB)
Other colors available