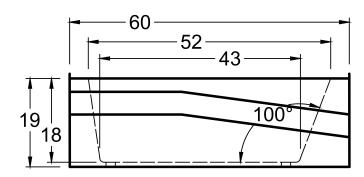
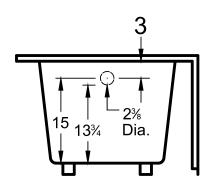
# **MERICH**®

# MALCOLM 6030 LH



# 30 | 22 | 0 | 18 | 18 | 19 |





#### **DIMENSIONS**

60 x 30 x 20 deep (1524 x 762 x 508 mm) Whirlpool Operating Gallons = 45 (Liters = 170) Gallon to Overflow = 55 (Liters = 208) Weight of Bathtub =

#### **MATERIAL**

Acrylic

#### **TUB FLOOR**

**Textured** 

#### **UNDERMOUNT: NO**

- Americh tub decks are designed with a slight pitch toward the bathing well so water will drain into the tub. You must advise Americh if the tub will be undermounted and we will flatten the deck to ease installation.
- If tub has deck mounted controls, advise Americh of undermount and we will ship controls loose for field installation.
- When cutting undermount surface (ie, marble, granite, etc) always take dimensions directly from the unit.

#### **APPROVALS & COMPLIANCE**



Americh products meet or exceed the following standards:

- Underwriters Laboratories (UL)
- Underwriters Laboratories Canada (cUL)
- ANSI Z124.1 ANSI A112-19.7
- ANSI A112.19.8

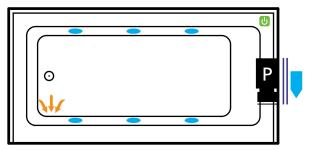
Contact Americh for additional approvals.

#### **STANDARD EQUIPMENT**

Adjustable leveling legs

# AMERICH, MALCOLM 6030 LH

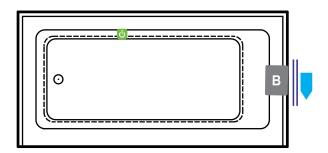
#### **BATHING SYSTEMS**



**Builder Series** 



Platinum Series



Airbath System II

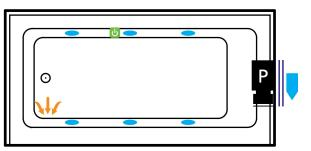
#### **OPTIONAL ACCESSORIES**

- ANEX (Americh Nanobubble Experience) \*
- Chromatherapy \*
- Drop-in Drain Kit
- Grab Bars: 9" \* or 14" or 16"
- High Density Insulation \*
- Inline Heater (whirlpool only)
- Jets: Additional or Rotary
- Linear Overflow w/Toe Touch Drain
- Ozone System (whirlpool and/or Airbath only)
- Pillows: 12" or Angle ?
- Remote Control Upgrade (select series only)
- Serenity Soak (tub only)
- Syllent Pump with Heated Air 1.0HP Upgrade \*
- Syllent Pump with Heated Air 1.5HP Upgrade
- Thermal Comfort System (TCS can not be used with VSM)
- Trim Kit Upgrade \*
- Trim Kit Upgrade
- Trim Plate for Linear Overflow
- Waste & Overflows Upgrades
  - Cable Drive Waste & Overflow \*
  - PVC Waste & Overflow +

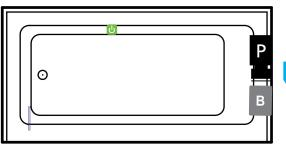
### (\*) Standard on Platinum Series

(+) Standard on Luxury Series

## Made in the USA



**Luxury Series** 



Combination (pump and blower location only)



**LEGEND** 















MFG IDLabel

Airbath SystemV

N/A

#### **INSTALLATION TIPS**

- Install according to Owner's Manual and local codes.
- Always consult your local plumber for recommendations as installations will vary.
- Any tub with whirlpool, Airbath or ANEX system requires an access panel (16"x20" minimum)
- Cut dimensions: 2" smaller than size of tub. It is recommended to wait for the unit before cutting.
- The combination of multiple systems and options may require components to stick out and/or be remotely installed in the field.
- Factory installed aprons may increase the overall height of the tub when ordered with certain accessories (ie. Linear Drain)
- Center Drain tubs with Linear Drain option may not use 9" Grab Bar option. Only 14" or 16" Grab Bar option is available with these units.
- Hot water supply should be 65%-75% of tub capacity or greater.

#### **ELECTRICAL REQUIREMENTS**

Americh recommends one 20 amp ground fault circuit interrupter (GFCI) for each power supply provided with the bathtub.