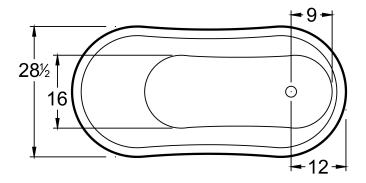
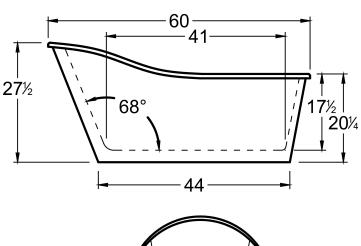


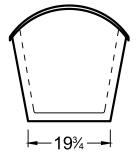
# **MERICH**®

# **EMPEROR 6029**









## **DIMENSIONS**

60 x 29 x 27 deep (1524 x 737 x 686 mm) Weight of tub = 115 lbs (52 kg) Gallons to overflow = 48 (Liters = 182)

#### **MATERIAL**

Acrylic

#### **TUB FLOOR**

Non-Textured

# **UNDERMOUNT: NO**

This tub is not designed for undermount installation.

#### **APPROVALS & COMPLIANCE**





Americh products meet or exceed the following standards:

- Underwriters Laboratories (UL)
- Underwriters Laboratories Canada (cUL)
- ANSI Z124.1 ANSI A112-19.7
- ANSI A112.19.8

Contact Americh for additional approvals.

#### **FEATURES**

- Integral linear waste & overflow with toe touch drain in PC
- Lift Bag Included

## **OPTIONAL ACCESSORIES**

- Color Upcharge
- Matte White Acrylic Upgrade
- Drop-in Drain Kit
- Pillows: 12" \*
- Trim Plate for Linear Overflow