# Kitchen Mixer Series Candycane Stripe





Copyright 2023 NDLPT Designs. All rights reserved. NDLPTDesigns.com

## **Mixer Series Stitch Guide Candycane**

Material List			
Name	Color	Qty	Section
Wiltex			
Pepper Pot	Friscee 226	1	Background
Threadworx			
Threadworx Overdyed Kreinik #12	911221		Silver Bowl and Silver Parts of Mixer
Rainbow Gallery			
Neon Rays +	NP37	1	Background
Neon Rays	N119	1	Candy Cane Stripes
Neon Rays	N01		Silver Bowl and Silver Parts of Mixer
Water-n-lce	N01	1	Silver Bowl and Silver Parts of Mixer
Kreinik			
Kreinik #12	032	1	Candy Cane Stripes
Silk Road Fibers			
Straw Silk	452 Christmas Green	1	Holly
Preciosa or Any Other Bead Supplier			
Preciosa Crystals or any Size 8 or larger bead	Red		Holly
	Background		

#### **First Stitch**

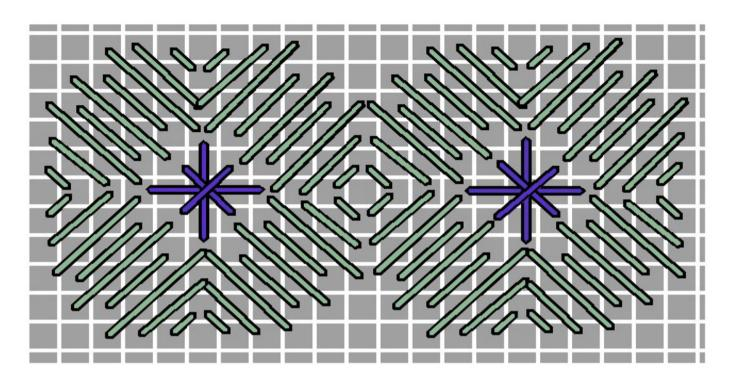
**Chart Color** Green **Thread** Pepper Pot Color Friscee 226 Stitch Scotch Variation

#### **Second Stitch**

**Chart Color Purple Thread** Neon Rays + NP37 Color

Scotch Variation Stitch

<sup>\*\*\*</sup>I like to split the green stitches into the top half and bottom half. First stitch one horizontal row (left to right) of the top half. Then stitch the bottom section from right to left.



### **Candy Cane Stripes**

#### **First Stitch**

Graph Color Red

Thread Kreinik #12

Color 032


Stitch Diagonal Mosaic

#### **Second Stitch**

Graph Color White
Thread Neon Rays
Color N119

Stitch Diagonal Mosaic

\*\*\*On the perimeter of mixer the white areas are painted silver, continue to stitch with white thread, not silver



#### Holly

#### **First Stitch**

Section Leaves
Thread Straw Silk

Color 452 Christmas Green

Stitch Diagonal stitch towards center vein of leaf

#### Second Stitch

Section Berries

Beads Preciosa Crystals or any Size 8 or larger bead

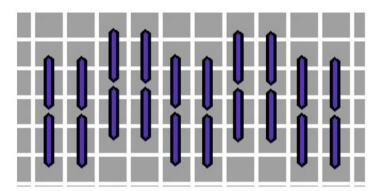
**Color** Red

#### Silver Bowl and Silver Parts of Mixer

#### **First Stitch**

Section Bowl

Thread Double Baby Brick
Color Water-n-Ice
Stitch WT1 & WT15

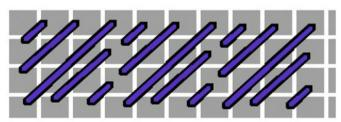


#### **Second Stitch**

Section Arm of side of bowl

Thread Threadworx Overdyed Kreinik #12

Color 911221 Stitch Scotch



#### **Third Stitch**

Section Dark Rim of bowl at top

Thread Tent

Color Threadworx Overdyed Kreinik #12

Stitch 911221

<sup>\*\*\*</sup>at top of bowl stich the two darker rows in Kreinik and the white portion in

#### **Fourth Stitch**

Section Handle of Bowl
Thread Chain stitch

Color Threadworx Overdyed Kreinik #12

Stitch 911221

Fifth Stitch

SectionSilver band at top with black linesThreadThreadworx Overdyed Kreinik #12

**Color** 911221

Stitch Scotch (see graph above)

Sixth Stitch

Section Black Lines
Thread Tent

**Color** Neon Rays

Stitch N01