REY COLLECTION

PRODUCT FACT SHEET





REY COLLECTION

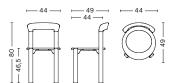
DESIGN BY BRUNO REY FOR DIETIKER, IN COLLABORATION WITH HAY, 2022

Based on the original Rey Collection designed by Swiss designer Bruno Rey in 1971, HAY has teamed up with Dietiker to present the Rey Chair, Stool and Bar Stool, and the Bruno Rey Table and Coffee Table in a new updated form. Developed around the acclaimed stackable chair design – known for its screwless production process – the whole collection is unified by a solid composition and rounded edges. The collection retains the functionality and resilience of the classic designs and has been modified in new dimensions to accommodate contemporary lifestyle requirements and is available both in original colours, as well as new tones and upholstery options selected by HAY. Its uncluttered yet distinct design language makes it suitable for using in a wide variety of domestic, public or corporate settings, from living rooms and halls, to cafés and receptions.

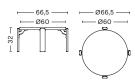
HIGHLIGHTS

- ·Rey Collection designed by Bruno Rey in 1971.
- · A family of chairs, stools, bar stools, tables and coffee tables available in different colours and finishes.
- · Known for its screwless production process, the collection is unified by a solid composition and rounded edges.
- · Available in both original colours, as well as new tones selected by HAY.
- ·The chairs have been modified in new dimensions to accommodate contemporary lifestyle requirements.
- ·The Chair and Bar Stool are available with selected seat upholstery options.
- ·The Chair and Stool are stackable up to 4 pcs.
- ·Suitable for a wide variety of private and public environments.
- · Qualified for contract use.

DIMENSIONS



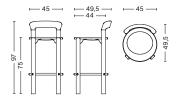
REY CHAIR
WIDTH 44 CM | 17.32"
DEPTH 49 CM | 19.3"
HEIGHT 80 CM | 31.5"
SEAT HEIGHT 46,5 CM | 18.31"
SEAT DEPTH 44 CM | 17.32"



REY COFFEE TABLE
DIAMETER 66,5 CM | 26.18"
DIAMETER TABLETOP 60 CM | 23.62"
HEIGHT 32 CM | 12.6"

MATERIALS

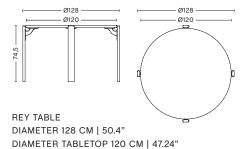
REY CHAIR, BAR STOOL & STOOL Seat and back in moulded plywood with beech top and outer veneer. Legs in solid beech. Bar Stool with chromed steel footrest.



REY BAR STOOL WIDTH 45 CM | 17.72" DEPTH 49,5 CM | 19.5" HEIGHT 97 CM | 38.2" SEAT HEIGHT 75 CM | 29.53" SEAT DEPTH 44 CM | 17.32"



REY STOOL
DIAMETER 46,5 CM | 18.31"
DIAMETER SEAT 41 CM | 16.14"
HEIGHT 46 CM | 18.11"



COFFEE TABLE
Chipboard core with veneer tabletop and veneer edge.

Leas in solid beech.

HEIGHT 74,5 CM | 29.33"

TABLE
Chipboard core with laminate
or veneer tabletop and ABS or
veneer edge. Legs in solid beech.

GLIDER
Plastic. Standard on all variants.
Suitable for all floorings that are

OPTIONS

Felt gliders for wooden floor. Seat upholstery on Chair and Bar stool. CMHR foam (fire retardant).

CONSTRUCTION

Seating | Seat and legs are fastened together by aluminium die cast brackets. Pre-assembled.

Tables | Knock-down frame construction. Legs with aluminium die cast brackets that are mounted with self-tapping screws into the tabletop. Requires assembly.

COUNTRY OF ORIGIN

COLOUR & FINISH

Please note that the colour codes are indicative.

SCARLET REP. WATER ASCED UMSES BROWN WATER ASCED LACOURERD BEECH WATER ASCED LACOURERD WATER ASCED LACOURERD BEECH WATER ASCED WATER ASCED LACOURERD BEECH WATER ASCED LACOURERD BEECH WATER ASCED LACOURERD BEECH WATER ASCED LACOURERD BEECH WATER ASCED WATER ASCED LACOURERD BEECH WATER A	M	ODEL	REY CHAIR	REY BAR STOOL	REY STOOL	REY COFFEE TABLE	
WATER-ASSED DEEP BLACK DEEP BLACK OWATER-ASSED LACQUERED BEECH LACQUERED BEECH DEEP BLACK WATER-ASSED LACQUERED BEECH NCS 3010-8015 FALL GREEN WATER-ASSED LACQUERED BEECH NCS 3010-8015 FALL GREEN WATER-ASSED LACQUERED BEECH NCS 3010-8015 FALL GREEN WATER-ASSED LACQUERED BEECH NCS 3010-8015 MCS 3010-8015 REY TABLE FRAME DEEP BLACK WATER-ASSED LACQUERED BEECH NCS 3010-8015 N	COLOUR & FINISH						
WATER BASE BEECH GOLDEN WATER BASED LACQUERED BEECH DEEP BLUE WATER BASED LACQUERED BEECH NGS \$3000-MS SOLOT-MS SOLOT-MS REY TABLE FRAME DEEP BLACK WATER BASED LACQUERED BEECH NGS \$3000-MS REY TABLE FRAME DEEP BLACK WATER BASED LACQUERED BEECH NGS \$3000-MS REY TABLE FRAME DEEP BLACK WATER BASED LACQUERED BEECH NGS \$3000-MS NCS \$3000-MS	WATER-BASED LACQUERED BEECH		•	•	•		
WATER-BASED LACOUERED BEECH WATER-BASED LACOUERED BEECH NCS & SOUR-MOB B	WATER-BASED LACQUERED BEECH		•	•	•	•	
WATER-BASED LACQUERED BEECH WATER-BASED LACQUERED WATER-BASED	GOLDEN WATER-BASED LACQUERED BEECH		•	•	•		
WATER-BASED LACOUERED BEECH WAS SUDJUNDOS SATE BLUE WATER-BASED LACOUERED WATER-BASED WATER-BASED LACOUERED WATER-BASED LACOUERED WATER-BASED LACOUERED WA	WATER-BASED		•	•	•	•	
FRAME DEEP BLACK WATER-BASED LACQUERED BEECH NCS \$ 5010-R908 REY TABLE FRAME DEEP BLACK WATER-BASED LACQUERED BEECH NCS \$ 5000-R908 REY TABLE FRAME WATER-BASED LACQUERED BEECH NCS \$ 5000-R908 REY TABLE FRAME WATER-BASED LACQUERED BEECH NCS \$ 5000-R908 REY TABLE FRAME WATER-BASED LACQUERED BEECH NCS \$ 5000-R908 NCS \$ 50	WATER-BASED LACQUERED BEECH		•			•	
WATER-BASED LACOURED BEECH NCS S 5010-G10Y REY TABLE FRAME DEED BLACK WATER-BASED LACOURED BEECH NCS S 6030-R20B REY TABLE FRAME DEED BLACK WATER-BASED LACOURED BEECH NCS S 6030-R20B REY TABLE TABLETOP NCS S 6000-N NCS S 6010-R90B NCS S 8010-R90B VUICANO LAMINATE PFLEIDERER U17506 VUICANO LAMINATE PFLEIDERER U17506 VUICANO GOLDEN OUTPELDERER U12011 GOLDEN OUTPELDERER U12011 OUTPELDERER U12011 OUTPELDERER U12011 OUTPELDERER U12011	LACQUERED BEECH		•	•	•	•	
WATER-BASED LACOUERED BEECH NCS S 1010-G007 REY TABLE FRAME DEEP BLACK WATER-BASED LACOUERED BEECH NCS S 6030-R208 REY TABLE FRAME DEEP BLACK WATER-BASED LACOUERED BEECH NCS S 6030-R208 NCS S 6030-R208 NCS S 8010-R30B NCS S 8010-R30B NCS S 8010-R30B NCS S 3010-R30B VULCANO LAMIMATE PFLEIDERER UIT506 VULCANO LAMIMATE PFLEIDERER UIT506 VULCANO LAMIMATE PFLEIDERER UIT501 GOLDEN	WATER-BASED LACQUERED BEECH		•				
REY TABLE FRAME DEEP BLACK WATER-BASED LACQUERED BEECH WATER-BASED LACQUERED BEECH NCS S 9000-N NCS S 9000-N DEEP BLUE WATER-BASED LACQUERED BEECH WATER-B	WATER-BASED LACQUERED BEECH		•			•	
TABLETOP TABLETOP NCS S 9000-N DEEP BLACK WATER-BASED LACQUERED BEECH NCS S 9000-N DEEP BLUE WATER-BASED LACQUERED BEECH NCS S 8010-R90B NCS S 3010-R90B	WATER-BASED LACQUERED BEECH		•				
TABLETOP TABLETOP NCS S 9000-N DEEP BLACK WATER-BASED LACQUERED BEECH NCS S 8010-R90B NCS S 8010-R90B NCS S 3010-R90B	DEV TARI E						
GULL LAMINATE PFLEIDERER U18031 ROYAL BLUE LAMINATE PFLEIDERER U17500 IVORY WHITE LAMINATE PFLEIDERER U11506 VULCANO LAMINATE PFLEIDERER U12011 GOLDEN		RAME	WATER-BASED LACQUERED	WATER-BASED LACQUERED	WATER-BASED LACQUERED	WATER-BASED LACQUERED	
GULL LAMINATE PFLEIDERER U18031 ROYAL BLUE LAMINATE PFLEIDERER U17500 IVORY WHITE LAMINATE PFLEIDERER U11506 VULCANO LAMINATE PFLEIDERER U12011 GOLDEN							
ROYAL BLUE LAMINATE PFLEIDERER U17500 IVORY WHITE LAMINATE PFLEIDERER U11506 VULCANO LAMINATE PFLEIDERER U12011 GOLDEN	TABLETOP		NCS S 9000-N		NCS S 8010-R90B	NCS S 3010-R90B	
IVORY WHITE LAMINATE PFLEIDERER U11506 VULCANO LAMINATE PFLEIDERER U12011 GOLDEN						•	
VULCANO LAMINATE PFLEIDERER U12011 GOLDEN	LAMINATE				•		
LAMINATE PFLEIDERER UI2011 GOLDEN	LAMINATE			•			
GOLDEN	LAMINATE		•				
WATER-BASED LACQUERED BEECH VENEER	WATER-BASED LACQUERED BEECH			•			

FABRIC COMBINATIONS

SEAT UPH **COLOUR & FINISH** SEAT UPH **COLOUR & FINISH** DEEP BLUE UMBER BROWN STEELCUT STEELCUT TRIO WATER-BASED LACQUERED BEECH WATER-BASED LACQUERED BEECH 376 SLATE BLUE FALL GREEN STEELCUT TRIO STEELCUT TRIO WATER-BASED LACQUERED BEECH WATER-BASED LACQUERED BEECH FALL GREEN SCARLET RED STEELCUT TRIO STEELCUT WATER-BASED LACQUERED BEECH WATER-BASED LACQUERED BEECH 935 DEEP BLACK SOFT MINT STEELCUT TRIO STEELCUT WATER-BASED LACQUERED BEECH WATER-BASED LACQUERED BEECH GOLDEN WATER-BASED LACQUERED BEECH GRAPE RED STEELCUT TRIO STEELCUT TRIO WATER-BASED LACQUERED BEECH 416

SUSTAINABILITY

HAY focuses on developing long-lasting products that minimise our environmental impact. We optimise the use of sustainable materials such as recycled materials, FSC-certified wood and water-based lacquer, with a growing number of eco-certified products. We have strict regulatory requirements, and the majority of our products are tested to comply with international standards for strength, durability and safety.

LINK TO ENVIRONMENTAL PROFILE

TESTS SEATING

EN 16139:2013

Furniture – Strength, durability and safety–Requirements for non-domestic seating. L2: Extreme use – Loading according to Test severity L2.

Applies to Chair, Bar Stool & Stool.

ANSI BIFMA X5.1-2017

American National Standard For Office Furnishings - General Purpose Office Chairs - Tests, Type 3. Applies to Bar Stool. ANSI BIFMA X5.4-2020

American National Standard For Office Furnishings - Lounge and Public Seating - Tests. Applies to Chair & Stool.

TESTS TABLES

EN 15372: 2016

Furniture - Strength, durability and safety - Requirements for non-domestic tables. L2: General use.

Applies to Table & Coffee Table.

ANSI BIFMA X5.5-2021

Business + Institutional Furniture Manufacturers Association. Desk Products - Tests.

Applies to Table & Coffee Table.

CARE & MAINTENANCE

Our Care & Maintenance offers guidance for optimal maintenance of your HAY product. It includes advice and instructions on cleaning and caring for specific materials to prolong the life of your furniture. Find the guide at hay.com.

LINK TO CARE & MAINTENANCE

DOWNLOADS

Packshots and lifestyle photos, 2D / 3D files, care and maintenance, instructions, test certificates, product fact sheets, and product presentations are available in our Image Bank at hay.com.

LINK TO IMAGE BANK