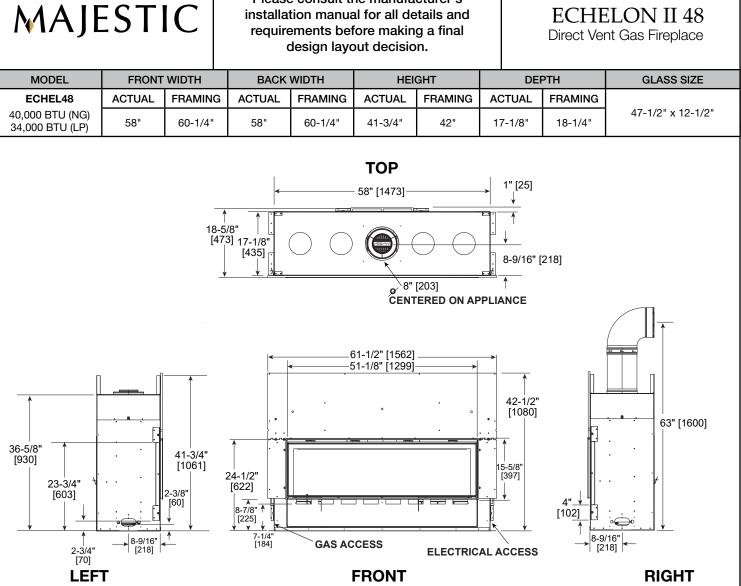
**Specifications** 

## **ECHELON II 48**

**Direct Vent Gas Fireplace** 

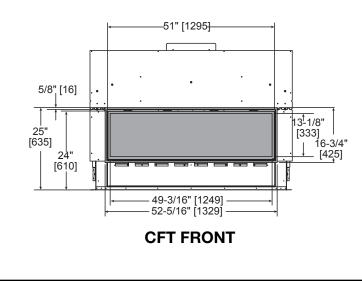


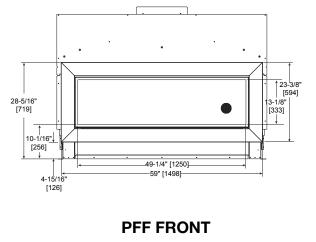
Please consult the manufacturer's

installation manual for all details and

#### **BEFORE FRAMING, PLEASE NOTE:**

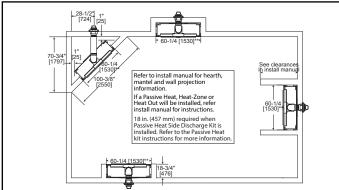
A minimum of 18" of vertical venting is required before attaching any elbow to the appliance.



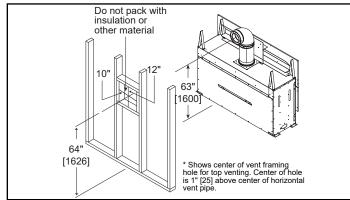


The PFF decorative front has an installed depth of 3/4" [19mm], measured from the front of the non-combustible finishing material to the front of the decorative front.

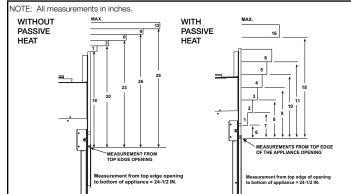
## APPLIANCE LOCATION



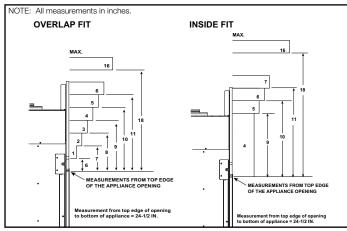
#### WALL PENETRATION



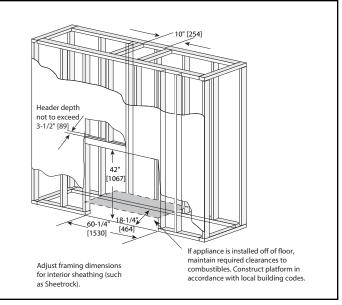
## MANTEL PROJECTIONS - COMBUSTIBLE



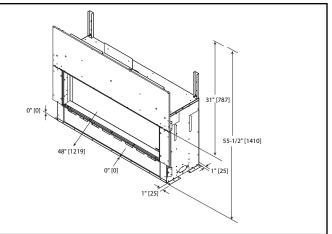
### MANTEL PROJECTIONS - NON-COMBUSTIBLE



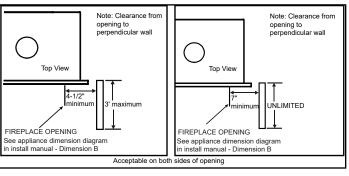
## FRAMING DIMENSION



## **CLEARANCES TO COMBUSTIBLES**



#### MANTEL LEG/WALL PROJECTIONS COMBUSTIBLE OR NON-COMBUSTIBLE



#### PRODUCT LISTING CODES

US	ANSI Z21.88-2017
CAN	CSA 2.33-2017
CUL US LISTED	UL307B

Product information provided is not complete and is subject to change without notice. Product installation must adhere strictly to instructions accompanying product to avoid risk of fire and potential injury.



# MAJESTIC