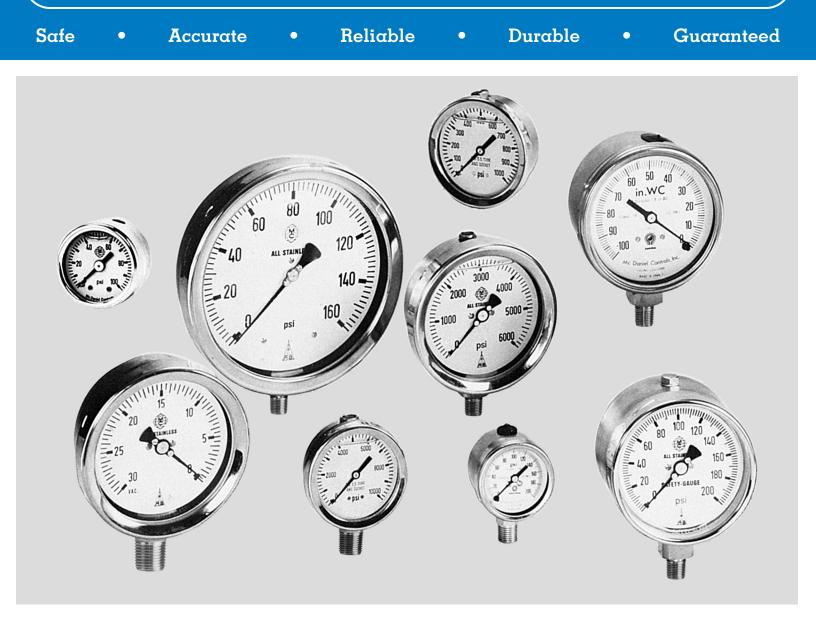
# **McDaniel** All Stainless Gauges 1<sup>1</sup>/<sub>2</sub>", 2", 2<sup>1</sup>/<sub>2</sub>", 4" and 6"



**Ranges:** Pressure, Vacuum, Compound, Receiver 3-15 PSI 1.6 inches of water column up to 60,000 psi

## McDaniel All Stainless Steel Gauges 11/2", 2", 21/2", 4" and 6"

#### Features

All Stainless Construction Laminated Safety Glass Lens Blowout Relief Grommet Fillable Case Accuracy: \*1.5% on 1<sup>1</sup>/<sub>2</sub>" gauges -ASME B40.1 Grade A \*1% on 2" and 2<sup>1</sup>/<sub>2</sub>" gauges -ASME B40.1 Grade 1A

\*<sup>1</sup>/<sub>2</sub>% on 4" and 6" gauges -ASME B40.1 Grade 2A

(\* 10.000 PSI and below) Adjustable pointer standard on 4" and 6" only

#### Safe and Reliable

McDaniel designs and manufactures its gauges to minimize failure and to protect personnel and property. The use of laminated safety glass, rather than plexiglass or single strength glass, prevents dangerous pressure build-up in the case; the 2" glass breaks at 60 psi, the 2 <sup>1</sup>/<sub>2</sub>" at 40 psi, the 4" at 15 psi and the 6" at 8 psi. The brittle glass cracks uniformly and the laminate remains intact. Additionally, the laminated safety glass won't craze or discolor.

### Every All Stainless Steel McDaniel gauge is designed to withstand:

- 300% full scale pressure without rupture of the bourdon tube.
- 130% full scale pressure without loss of accuracy.
- 15,000 cycles of pressure pulsation from 10% to 90% full scale at a rate of 60 times a minute. The gauge is allowed to rest for 5 minutes and then can have no greater error than 1% above it's original accuracy as stated above; at any place on the dial.

#### **Pulse/Vibration Protection**

McDaniel offers liquid-filled gauges for applications involving vibration or pulsation. Glycerin is an excellent damper of bourdon tube movement. Emersion of the entire measuring assembly in a protective liquid envelope provides lubrication and shuts out corrosive or dirty atmospheres — thereby minimizing wear of moving parts and prolonging gauge life significantly.

#### **Choice of Filling**

When you order a McDaniel fillable gauge you may choose to fill it yourself or you may order it factory-filled with the liquid of your choice. Thus, you can maximize inventory utility and minimize inventory cost.

Glycerin filling has a lower operating temperature limit of  $32^{\circ}F(0^{\circ}C)$  undiluted. The mixture of distilled water in proportions up to 35% will lower the limit commensurately, to  $-40^{\circ}F(-40^{\circ}C)$ .

Silicone can extend the lower temperature limit to  $-60^{\circ}F$  (- $50^{\circ}C$ ).

The maximum temperature limit is not determined by the fluid but by the gauge's synthetic case seal. At elevated temperatures the seal may bake and lose its elasticity.

Warning: Glycerin filled gauges should not be used in applications involving strong oxidizing agents such as chlorine, nitric acid or hydrogen peroxide. (Refer to ASME B40.1)

#### **Repair Feature**

If any McDaniel gauge requires repair, downtime can be minimal because all gauges are field-repairable — quickly and easily with only a screwdriver needed for disassembly.

If circumstances permit and factory repair is preferred, we will make the repair at a nominal service charge. See "WARRANTY & REPAIR" for further details.

# Warrants WcDaniel warrants our pressure gauges to be free of defects in material and workmanship: Replacement of any defective gauge will be made at no cost to the purchaser. Gauge failures determined to be caused by abuse, over-range and incompatibility with environment or process media will not be considered under this warranty. Bepair / Refurbish We will REPAIR and/or REFURBISH any regular stock focDaniel gauge for a charge to be determined after the gauge is examined by our Quality Control department. Damaged sockets or bourdon tubes cannot be repaired. Special units contact McDaniel for pricing. Prices are F.O.B. Boutte, Louisiana 70039 U.S.A.

Case Styles		4" (100MM)	Non-Fillable
1 <sup>1</sup> /2" (40MM)	Filled or Fillable Model S - <sup>1</sup> /s" NPT* *STANDARD — Also available in <sup>1</sup> /4" NPT on Request. (Center-Back Conn. Only)	4" (100MM)	Model $\mathbf{A} = \frac{1}{4}$ NPT Model $\mathbf{C} = \frac{1}{2}$ NPT Filled or Fillable
2" (50MM)	Filled or Fillable Model Q3 - 1/4" NPT* *STANDARD — Also available in	6" (160MM)	Model E - <sup>1</sup> /4" NPT Model G - <sup>1</sup> /2" NPT Non-Fillable
2 <sup>1</sup> /2" (63MM)	<sup>1</sup> /s" NPT on Request. <b>Filled or Fillable</b> <b>Model K</b> - <sup>1</sup> / <sub>4</sub> " NPT*	6" (160MM)	Model B $- \frac{1}{4}$ " NPT Model D $- \frac{1}{2}$ " NPT Filled or Fillable
	*STANDARD — Also available in ¹/ଃ" NPT on Request.	, ,	Model F $- \frac{1}{4}$ " NPT Model H $- \frac{1}{2}$ " NPT

#### **Range Selection \***

\* 1.6" inches of water column to 250" wc available. To order wc, mercury or other pressure calibrations, describe desired range, (rather than use a range code) after specifying code for case size.

Range Code	Range (psi)	
3	0 – 3	
5	0 – 5	
6	0 - 6	
10	0 – 10	
A	0 – 15	
В	0-30	
C	0-60	
D	0 - 100	
E	0 - 160	
F	0 – 200	
G	0 - 300	
Н	0 - 400	
I	0 - 600	
J	0 - 800	
K	0 - 1,000	
L	0 – 1,500	
M	0 – 2,000	

Range Code	Range (psi)		
N	0 – 3,000		
0	0 – 5,000		
6k	0 - 6,000		
Р	0 - 10,000		
Q	0 – 15,000		
R	0 – 20,000		
30k	0 – 30,000		
35k	0 – 35,000		
S	30" Hg – 0 Vacum		
Т	Receiver 3-15 psi		
U	Compound 30"Hg-0-15 psi		
V	Compound 30"Hg-0-30 psi		
W	Compound 30"Hg-0-60 psi		
Х	Compound 30"Hg-0-100 psi		
Y	Compound 30"Hg-0-160 psi		
2k	Compound 30"Hg-0-200 psi		
Z	Compound 30"Hg-0-300 psi		

#### **Choice of Mounting Style**

Mountings are specified by using the following suffixes as codes:

- P = Panel mount/center-back connection (Models S and Q3) Panel mount/lower-back connection (Models A, C, E, G, B, D, F, H, K)
- L = Lower-back connection\* (Models A, C, E, G, B, D, F, H, K) Center-back connection (Model S)
- **C**<sup>1</sup> = Center-back connection Model Q3 only
- U = U-Clamp for panel mounting (Center-back on S and Q3)
- R = Rear flange for wall mounting (2<sup>1</sup>/<sub>2</sub>", 4" and 6" gauges only) (Models A, C, E, G, B, D, F, H, K)

(' Model Q3 center-back connection uses "C" to denote centerback connection not "L")

#### Special Configuration Adder Codes

- $\mathbf{B} = \text{psi/Bar} (\text{dual scale})$
- $\mathbf{K} = psi/kPa$  (dual scale)
- $O = O_2$  (cleaned for oxygen service)
- **S** = Solid front/blow-out back case (2<sup>1</sup>/<sub>2</sub>", 4" & 6" gauges only)
- C = Model K available with center-back connection by special order for psi ranges.

(\* inches of water column ranges, 4 inch dial models A & C, have center-back connection and still use "L" to designate, not "C")

#### 12000 12000 9000 3000 3000 9000 21000 24000 24000 3000 951 3000 951 3000 951 3000 951

Standard Bottom Connection



U-Clamp Panel Mount (U)

#### Choice of Scale

McDaniel offers from inventory many dual scale ranges. These include psi/kPa with the psi scale primary and kPa secondary; psi/Bar with the psi scale primary and Bar secondary; psi/kg/cm<sup>2</sup> with psi primary and kg/cm<sup>2</sup> secondary; kg/cm<sup>2</sup>/psi with kilograms per cm<sup>2</sup> primary and psi secondary.

A word about Non-Standard Ranges: McDaniel offers more ranges and special calibrations than any other manufacturer of gauges -- for only a nominal charge if any. Consult your McDaniel distributor.

#### **Choice of Mounting Style**



Solid Front/ Blow-out Back (S)





Rear Flange (R)



Front Flange Panel Mount (P)

#### Back Connection (L)

How to Order by Code Number


1. Select case style.

- 2. Select pressure range (Describe if requesting inches of water column, mercury, etc.).
- 3. Add mounting style if other than a standard bottom connection.
- 4. Add special configurations if needed either by code or by written description.
- 5. Add choice of filling, if appropriate: (GF = Glycerin Filled or SF = Silicone Filled)

Example:	Model	Range Code	Type of Mounting	Special Configuration	Type of Filling
	Е	6k	Р	_	GF

**Order:** A 4" sealed gauge with a scale of 0 – 6000 psi, panel mounted/lower-back <sup>1</sup>/<sub>4</sub>" NPT connection, filled at the factory with glycerin (E6kP-GF).





#### Durable

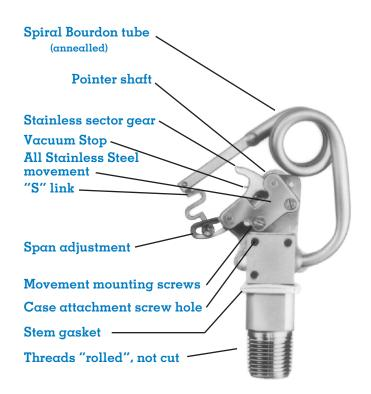
The best-known construction materials available are used in the manufacture of McDaniel gauges:

- A. 304 Stainless Steel Heavy Duty Case
- B. 316 Stainless Steel Heavy Duty Movement
- C. 316 Stainless Steel Heavy Duty Connection, Socket and Bourdon Tube
- D. Neoprene Gaskets
- E. Laminated Safety Glass Lens
- F. Polished 304 Stainless Steel Bayonet Ring

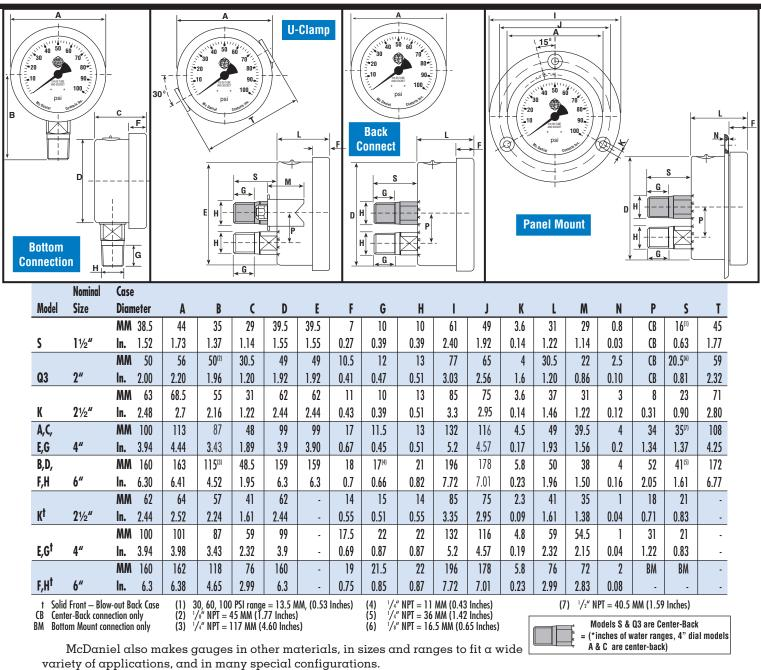
#### Spiral Bourdon Tube

Bourdon tube work hardening can cause premature rupture in a pulsation type service, especially if that service is above 800 psi, where heavy wall thickness of the Bourdon tube is encountered.

McDaniel, therefore, incorporates an annealled spiral bourdon tube as the sensing element of all gauge ranges above 800 psi to minimize bourdon tube failure possibilities.



#### **Dimensional Data** (+/- 1 MM = .04 inches)



Ask your representative about McDaniel gauges with brass internals, gauges with Polyamid B cases, all brass gauges, test gauges, or other requirements.

#### DISTRIBUTED BY

P. O. Box 187, Luling, LA 70070 U.S.A. • 14148 Highway 90, Boutte, LA 70039 U.S.A. (985) 758-2782 • New Orleans (504) 467-1333 • Fax (985) 758-1688 www.mcdanielcontrols.com

## McDaniel Controls, Inc.