

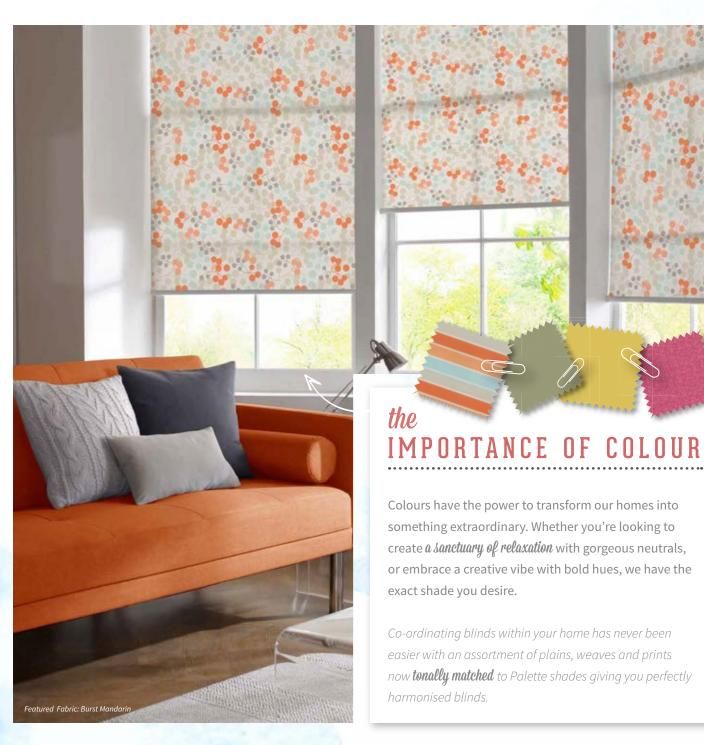
FROM CONCEPTION TO CREATION


We have put together a Roller & Vertical Collection that contains exciting and inspirational fabrics.

The Style Studio Collection encapsulates a **boastful array** of contemporary weaves and designs in trending neutrals, earthy tones and vibrant hues.

All materials have been designed and produced to guarantee you receive only outstanding quality fabrics.









WARM & COOL COLLABORATION

Clever warm and cool collabrations

Trending tip: Pairing warm and cool tones means all other accent colours will respond *exquisitely* ensuring you have an interior base that will last a lifetime.

Pick a warm cream then **combine** it with a deep purple, blue or green for a look that will **command attention**.

Yellow-based creams





NEUTRALS

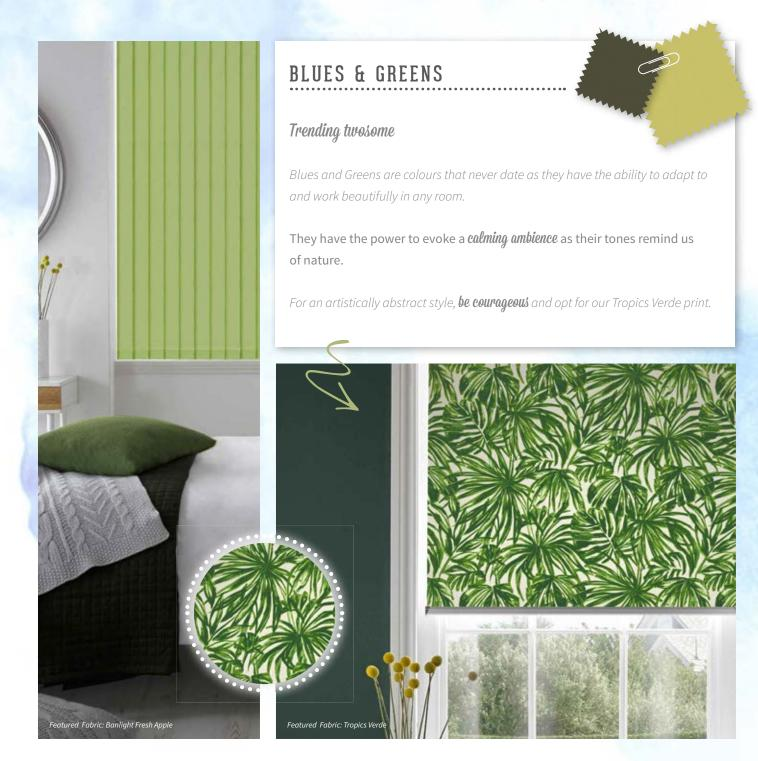
Crisp, clean whites and creams

Capture a fresh and refined look with the use of light creams.

Transform a room's mood and build a *prestigous feel* by infusing lights with stark blacks.













PINKS & PURPLES


Reinvent your vanes and use Luxe Orchid for modern twist on a classic style.

This *delicately woven* fabric blends stunningly with all interiors due to its unassuming nature.











GREYS & BLACKS

Sophisticated Monochrome

Greys and blacks work effortlessly within a home and are versatile to allow you to create a style that is distinctly your own.

Why not try combining complementary fabrics to create a contemporary vibe.















For areas where excessive sunlight is an issue, Banlight is the perfect solution. This high performance blackout fabric provides control over light, giving you a *peaceful night's sleep*.

Coated with a co-ordinating shade on the back ensures your blind is as aesthetically **appealing from the exterior** of your home as it is from the inside.





TEXTURES

Using textures within your home can absorb light and convey a feeling of warmth and comfort.

The Style Studio collection contains a varied selection of raised textures to choose from.

Atlantex/Atlantex asc

Atlantex is a **robust and durable** textured fabric that has fire retardant properties and a stay fresh coating, making it perfect for your kitchen and bathroom.









Linenweave

A classic fabric style available with either warm or cool undernotes depending on the desired look.

BORDERS

Add accent colours with ease.


Border prints provide the perfect opportunity to add a *flash of colour* with minimal effort.

Keep it classic with Morning Glory.

Go delicate and detailed with Vine & Butterfly or contemporary with Skyline.











SHEERS

Vintage inspired

Sheers have the unique capability to induce a *Serene* ambience as they *soften the light* entering a space. The semi-translucent fabric gives a lighter, more expansive feel.

Choose from a variety of coloured and patterned sheers.



CHILDREN'S PRINTS

Ranging from newborn to primary school age, there is a selection of printed designs to suit everyone. All fabrics are blackout giving your children a *quality night's sleep*.

Our vibrant prints have been designed to co-ordinate with Banlight shades for **harmonising blackouts.**



DELIGHTFUL DESIGNS









A flawless finish

With a choice of finishes and a variety of operating methods, the Senses Roller blind is both a stylish and practical choice. Senses Roller combines the most desirable aesthetic features with sleek and innovative design.

Complete your look with one of our *striking finishes* and co-ordinate your blind with our complementary endcap colours.

Look out for our **new** Gunmetal Grey colour coming soon!





Bottomrail/Endcaps: White/White



Bottomrail/Endcaps: Cream/Cream



Bottomrail/Endcaps: Silver/Chrome



Bottomrail/Endcaps: Bronze/Brushed Bronze



Bottomrail/Endcaps: Black/Black Chrome

What works for you?

You have a wide range of operating methods available for your Senses blind.

Chain operated

Select a metal or plastic chain in a variety of colours to complement your blind. Corresponding child safety components are also available.


Slow-Rise

A sophisticated one touch operation allowing you to select the 'rise' speed and 'stop' position of your blind, for simple control at your fingertips.

P O W E R S H A D E

For ultimate luxury and convenience, select the motorised control option using a remote to control your blind. A quiet and smooth operation, the motor and battery are both discreetly contained within the blind to maintain the stylish appearance. Powershade is entirely child safe by design, giving you peace of mind.

Coming soon, Senses Vertical, bringing the same **beautiful style** and colour options.



Featured Fabric: Clara Snowdrop





ACCESSORIES

Make your blind your own!

Why not personalise your blind with our wide range of blind accessories. Whether you're looking to add some sparkle, make a statement with some contrasting colour or add some detail with a decorative pull – there is something for everyone.

View the full selection of accessories in our Roller collection book.















