A comprehensive range of window blind systems designed with unique technical features and to the exacting specifications that active commercial environments demand.

yevdale Defiant[®]

yewdale.co.uk see things differently



A comprehensive range of window blind systems designed with unique technical features and to the exacting specifications that active commercial environments demand.



All YewdaleDefiant[®] blinds are carefully built to exacting standards, giving years of trouble free service. The superior design features and quality components enable them to be confidently specified for the most demanding environments.



YewdaleDefiant® Vertical Blinds

All YewdaleDefiant®blinds are carefully built to exacting standards, to give years of trouble-free service. The superior design features and quality components enable them to be confidently specified for the most demanding applications.

YewdaleDefiant[®]blinds are designed for intensive use and are frequently to be seen in busy public areas such as hospitals and schools, as well as commercial and residential environments.

The YewdaleDefiant[®]vertical blind programme is very comprehensive, ranging from slim premium profiled units to heavy-duty electrically controlled blinds. The YewdaleDefiant[®] fabrics programme encompasses a vast range of fabrics, all of which are flame-retardant to government standards. Fabric types include dim-out, black-out, solar reflective, sunscreen and solar film. All YewdaleDefiant[®]blinds are supplied in a fully made to measure form, completely ready for ease of installation on site. Some systems are also available in a comprehensive individual component form - for ease of use within any in-house manufacturing facility.

The full range is distributed globally through a network of partners providing an unrivalled level of support, and with experienced installation and service teams to exceed your expectations

VL30 Premium Profile	45
VL60 Mono	46
VL64 Crank	47
VL65 Electric 230v AC	48

this vertical blinds range comes with a Full Lifetime Warranty as standard.





VL30 Premium Profile

Features:

The YewdaleDefiant[®] VL30 premium profile vertical blind has a 40 x 25mm premium white aluminium head-rail with top-fix brackets and wheeled carrier trucks. The constant transport of the louvres is guaranteed by the precision made aluminium spindle shaft. Metal control chain operation with built in slip clutch for louvre tilt. Louvres are supplied in 127mm, 89mm, and 63mm widths with weights and white stabilising chain.

Benefits:

Robust and with a high quality level of performance, including smooth and quiet operation, the VL30 remains still visually pleasing to the eye. The comprehensive truck options satisfy the most demanding of environments whether it be residential or commercial. This system has been designed to offer a trouble-free solution throughout its lifetime.

Approved to work with the YewdaleKestrel® Anti-Ligature system.

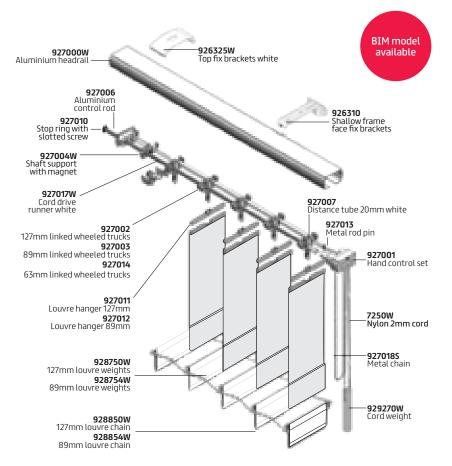
Options:

VL31 wand control; Spring metal trucks; Enclosed weights; VL30S sloping; Face fix brackets.

Specification:

The YewdaleDefiant[®] VL30 premium profile vertical blind with chain control as manufactured by Yewdale, +44 (0)1268 570900. 40 x 25mm white powder-coated aluminium head-rail with tilt control by metal control chain and cord draw operation. Replaceable truck hooks, or spring metal truck hooks, with 127/ 89/ 63mm louvres in flame retardant fabric from the YewdaleDefiant[®] range, complete with louvre weights and white stabilising chain.

Please refer to NBS Plus N10 240.



Vertical Blind Specification Guide

Model	Min Width	Max Width	Max Drop	Max M²
VL30 Premium profile	300	4550	4550	20.7
VL31 Premium profile	300	4550	4550	20.7

Based on fabric weight of 220g/m², e.g. Thames. Use of heavier fabrics may require appropriate reductions.

YewdaleDefiant® Vertical Blinds



VL60 Mono

Features:

The YewdaleDefiant® VL60 vertical blind has a 45 x 36.5mm white aluminium head-rail with top-fix brackets and wheeled carrier trucks. The constant transport of the louvres is guaranteed by a precise aluminium spindle shaft. Mono control operation by metal control chain with built in slip clutch for both louvre tilt and draw. Louvres are supplied in 127mm and 89mm widths with weights and white stabilising chain.

Benefits:

The VL60 offers the ease of mono control - a comfortable change gear mechanism with large chain wheel caters for continuous transport and automatically switches from tilting to traversing. By pulling the metal ball chain the louvres tilt and then traverse. The strong head-rail and the wheeled carrier trucks are designed to withstand the rigours of intensive use, whilst the ingenious mechanism allows precise control of light transmission. A robust, long-lasting blind, and one that is delightfully simple to operate.

Approved to work with the YewdaleKestrel® Anti-Ligature system.

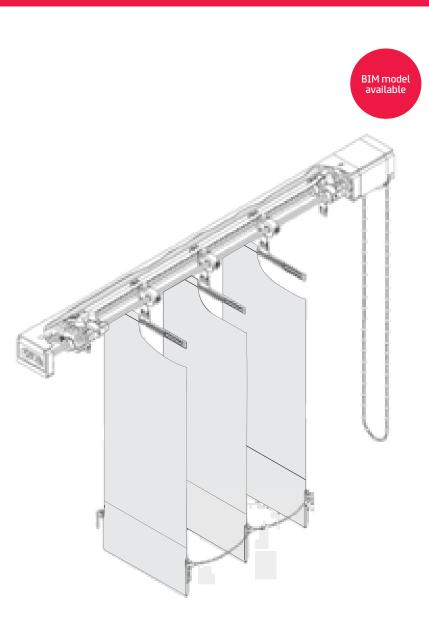
Options:

VL60S sloping head-rail versions; Face fix brackets; Extension brackets; Enclosed weights.

Specification:

The YewdaleDefiant[®] VL60 mono vertical blind with chain control as manufactured by Yewdale, +44 (0)1268 570900. 45 x 36.5mm white powder-coated aluminium head-rail with mono control by metal control chain. 127/ 89mm louvres in flame retardant fabric from the YewdaleDefiant[®] range, complete with louvre weights and white stabilising chain.

Please refer to NBS Plus N10 240.



Vertical Blind Specification Guide

Model	Min	Max	Max	Max
	Width	Width	Drop	M²
VL60 Mono control	300	4550	3200	14.5

Based on fabric weight of 220g/m^2 , e.g. Thames. Use of heavier fabrics may require appropriate reductions.



VL64 Crank

Features:

The YewdaleDefiant[®] VL64 vertical blind has a 45 x 36.5mm white aluminium head-rail with top-fix brackets and wheeled carrier trucks. The constant transport of the louvres is guaranteed by a precise aluminium spindle shaft. Fixed crank operation with built in slip clutch for both louvre tilt and draw. Louvres are supplied in 127mm, and 89mm widths with weights and white stabilising chain.

Benefits:

The VL64 offers the ease of mono control - a comfortable change gear to ensure the continuous transport and automatically switches from tilting to traversing. By turning the crank handle the louvres tilt and then traverse. The strong head-rail and wheeled carrier trucks are designed to withstand the rigours of intensive use, whilst the ingenious mechanism allows a precise control of light transmission. A long-lasting blind, and delightfully simple to operate.

Approved to work with the YewdaleKestrel® Anti-Ligature system.

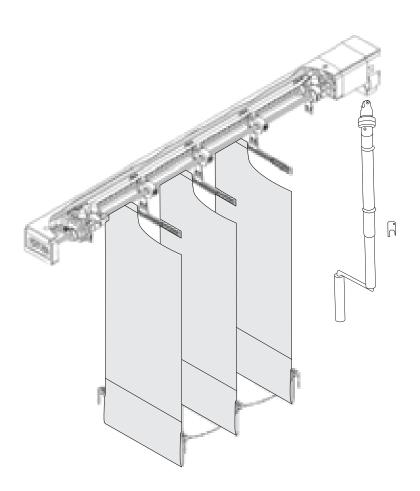
Options:

VL64S sloping head-rail versions; Face fix brackets; Extension brackets; Enclosed weights; Detachable crank.

Specification:

The YewdaleDefiant® VL64 mono vertical blind with crank operation as manufactured by Yewdale, +44 (0)1268 570900. 45 x 36.5mm white powder-coated aluminium head-rail with mono control by crank handle. 127/ 89mm louvres in flame-retardant fabric from the YewdaleDefiant® range, complete with louvre weights and white stabilising chain.

Please refer to NBS Plus N10 240.





have you seen all our fabrics?

All YewdaleDefiant® fabric selectors make choosing easy. Have you got the full set?

Vertical Blind Specification Guide

Model	Min	Max	Max	Max
	Width	Width	Drop	M ²
VL64 Crank control	300	4550	3200	14.5

Based on fabric weight of 220g/m², e.g. Thames. Use of heavier fabrics may require appropriate reductions.

YewdaleDefiant® Vertical Blinds



VL65 Electric 230v AC

Features:

The YewdaleDefiant[®] VL65 vertical blind has a 45 x 36.5mm white aluminium head-rail with top-fix brackets and wheeled carrier trucks. The constant transport of the louvres is guaranteed by a precise aluminium spindle shaft. Electric 230v AC operation with built in slip clutch controls both louvre tilt and draw. Louvres are supplied in 127mm, and 89mm widths with weights and white stabilising chain. Single or split draw.

Benefits:

The VL65 offers the ease of mono control - a precision driven gearbox to ensure continuous transport and one which automatically switches from tilting to traversing. By operating the electric control switch the louvres tilt and then traverse. The strong head-rail and wheeled carrier trucks are designed to withstand the rigours of intensive use, whilst the ingenious mechanism allows precise control of light transmission. Another robust long-lasting blind from Yewdale.

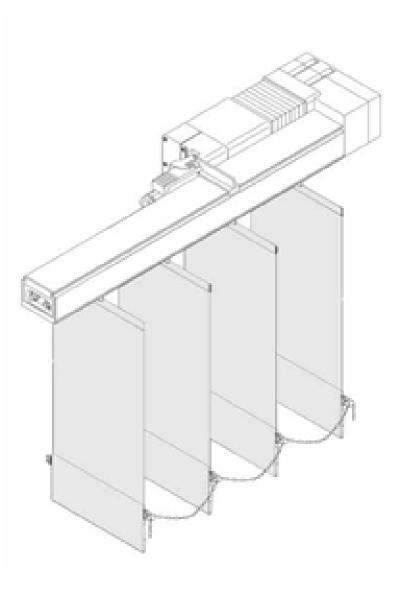
Options:

VL65S sloping head-rail versions; Face fix brackets; Extension brackets; Enclosed weights; Radio remote control; Group control.

Specification:

The YewdaleDefiant[®] VL65 electric vertical blind with 230v AC electric motor as manufactured by Yewdale, +44 (0)1268 570900. 45 x 36.5mm white powder-coated head-rail with mono control by electric operation. 127/89mm louvres in flame retardant fabric from the YewdaleDefiant[®] range, complete with louvre weights and white stabilising chain.

Please refer to NBS Plus N10 240.



Vertical Blind Specification Guide

Model	Min	Max	Max	Max
	Width	Width	Drop	M²
VL65 Electric	400	4550	3200	14.5

Based on fabric weight of 220g/m^2 , e.g. Thames. Use of heavier fabrics may require appropriate reductions.