

Confidentional: A

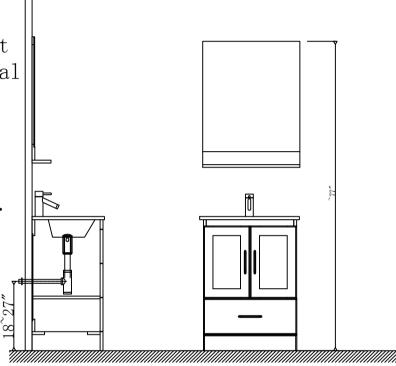
SKU: MS-6724 SIZE:600x460x850

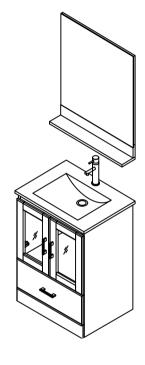
PROHIBIT COPY

. Prior to installation please check received items against the Packing List Please report any missing items to your local dealer immediateloy.

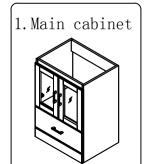
.Protect all surfaces from sharp objects, high heat sources, direct prolonged sunlight and chemical hazards.

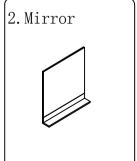
. Professional installation recommended.

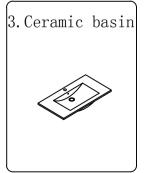


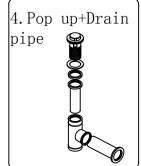



PACKING LIST

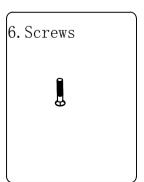
















Confidentional: A


SKU: MS-6724 SIZE:600x460x850


PROHIBIT COPY

. Prior to installation please check received items against the Packing List Please report any missing items to your local dealer immediateloy.


.Protect all surfaces from sharp objects, high heat sources, direct prolonged sunlight and chemical hazards.


. Professional installation recommended.








PACKING LIST
















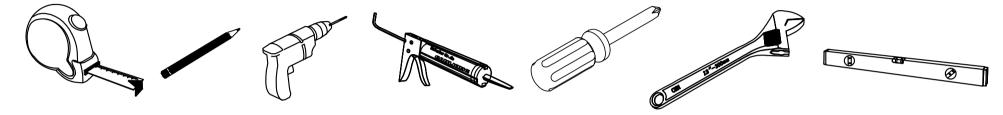


Confidentional: A

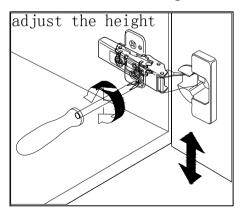
SKU: MS-6724 SIZE:600x460x850

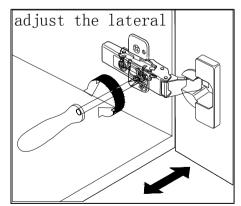
PROHIBIT COPY

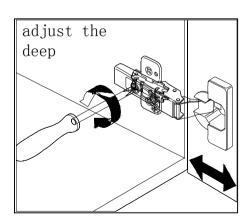
REQUIRED TOOLS



INSTALLATION AND ADJUSTION OF HINGE







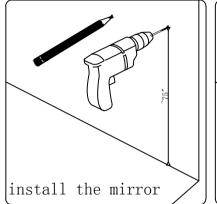


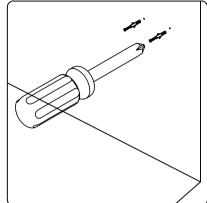
Confidentional: A

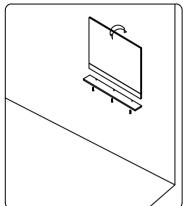
SKU: MS-6724

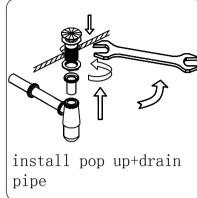
SIZE:600x460x850

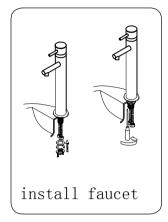
PROHIBIT COPY

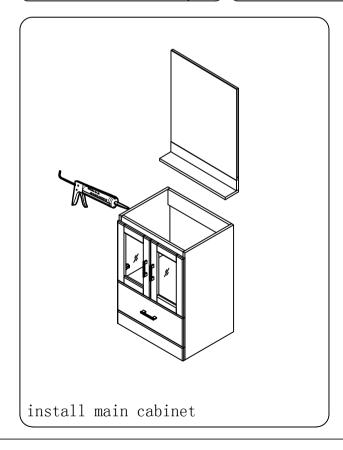


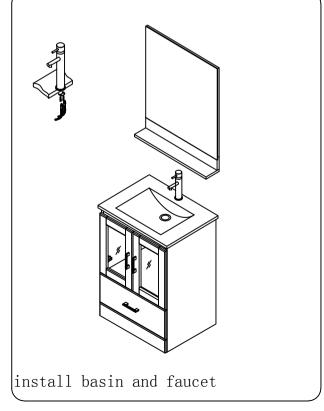


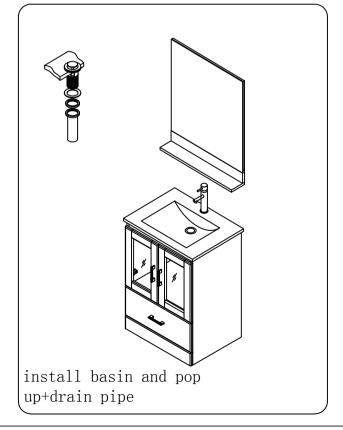














Confidentional: A

SKU: MS-6724

SIZE:600x460x850

PROHIBIT COPY

