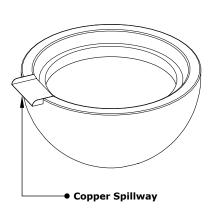
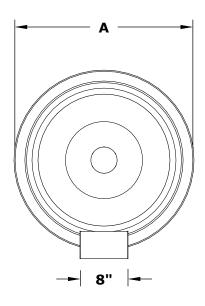
## **LUNA PLANTER & WATER BOWL**

**GFRC CONCRETE** 

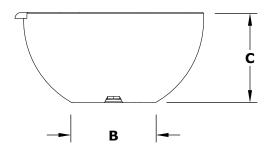




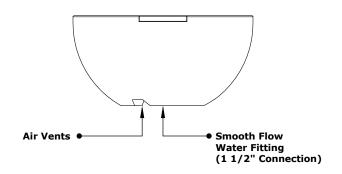
**ISOMETRIC VIEW** 



**TOP VIEW** 



**RIGHT SIDE VIEW** 



**FRONT SIDE VIEW** 

PART NUMBER	Α	В	С	GPM
OPT-LUNPW30	30"	14"	15"	7-10
OPT-LUNPW38	38"	20"	16"	7-10

Bowl Material: GFRC Concrete

Includes: Copper Spillway and Water Fitting Connection



Proprietary & Confidential: The information contained in this drawing is the sole property of The Outdoor Plus. Any reproduction or as a whole without written permission of The Outdoor Plus is prohibited.