

STOVE FAN



EN USER INSTRUCTION & OPERATION MANUAL



Thank you for purchasing this NETTA product.

Please read the user manual carefully before operating this appliance.

We will update our instruction manuals if necessary.

For the most up-to-date user manual, please visit our official website: www.nettadirect.com.

You can download a copy of up to date user manuals at any time in electronic format. We do not supply you with a paper-based user manual after each revision.

Require a larger version of this Instruction Manual?

Please download electronically from our website and use PDF reader on your device to enlarge the text if needed.

www.nettadirect.com



Safety and Warnings

Intended Use

NETTA Design is for domestic and indoor use only. This product is not intended for use by people who have lack of experience and knowledge or have reduced ability, or sensory and mental capabilities.

Regular Check-Ups

Check all the blades are functioning correctly.

General Warnings


- The optimum operating temperature is 80-250°C. Do not use over 350°C.
- A stove fan thermometer is recommended to monitor the temperature to avoid damage to the components due to overheating.
- Never place the fan on an unprotected surface if the fan base is still hot.
- Moving the fan when in use, unless in an emergency, is not advised. On this occasion, remember to wear protective gloves.
- Keep all obstacles at a distance while the fan is in use.
- Please ensure children and pets are supervised around the stove and stove fan.
- The stove fan will start operating at 50°C. It will spin faster as the temperature increases and will slow down as it decreases. The fan base will cool along with the stove once the fuel has burnt.
- Children shall not play with the appliance.
- Cleaning and user maintenance shall not be made by children without supervision.



Operating the Product

Do not position the fan before or near the chimney.

The optimum operating temperatures show are for reference and guide only. They may vary in different environments as they have been tested in controlled laboratory conditions.

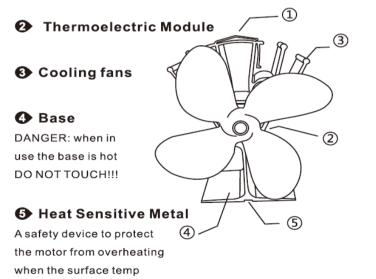


4 Blade Stove Fan

Hold Here

Ensure handle is upright before placing on stove.

exceeds 250°C(482°F)



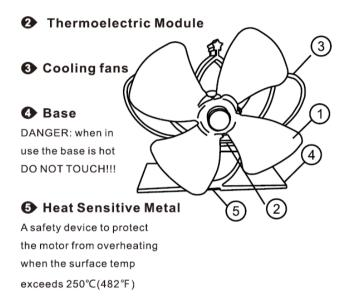
(Please see next page for 'Mini Stove Fan' diagram)



Mini 4 Blade Stove Fan

A Hold Here

Ensure handle is upright before placing on stove.



Cleaning, Maintenance and Storage

The stove fans do not require maintenance in normal operation. Wipe it clean with a damp cloth if required. Do not immerse it in water or any cleaning solution. Safely store the fan in the original packaging during the off seasons.



Your Warranty

If you purchased with NETTADIRECT, or one of our authorised resellers, you will automatically enrol your warranty for 1 (ONE) year. You do not need to register again for your warranty. All warranties will be carried out our terms and conditions including warranty conditions which you can find out from our website at www.nettadirect.com.

Copyrights

NETTA and its logo including images and contents in this manual and website is copyrighted. All intellectual property rights belong to NETTA owner CONSUMABLE DIRECT LIMITED.

ANY UNAUTHORISED USE, MODIFICATION or DISTRIBUTION of the NETTA logo, website image, and its contents (from website, manuals) will violate worldwide copyright, trademark and associated laws.

We reserve the right to proceed with lawsuits to anyone who is found breaching our copyrights policy. For more details, please check our website copyright policy for more information.

Product Dependency Code (PDC)

Your PDC is below:

PDC: YL603 / YL201 / YL602

SKU: 103181 / 103663 / 104089

NETTA is a registered trademark of CONSUMABLE DIRECT LIMITED. Product Produced for CONSUMABLE DIRECT LIMITED M30 0QF U.K.