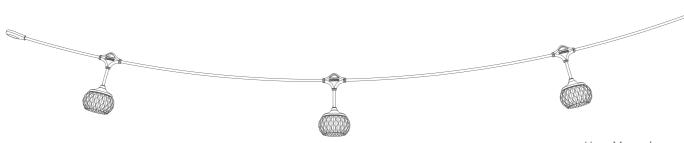
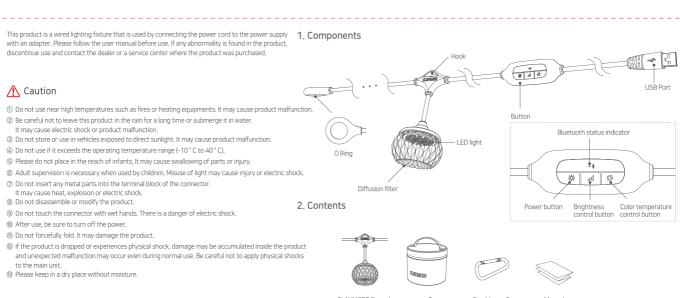
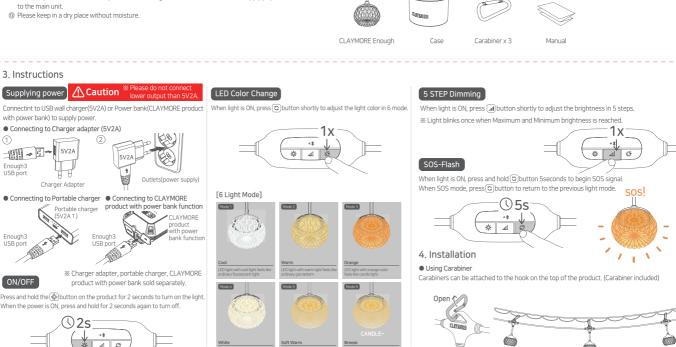


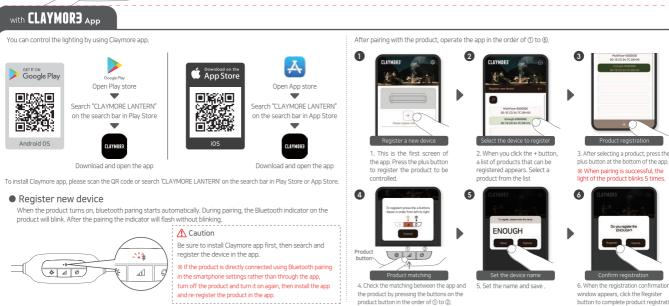
CLAYMORE Enough 3

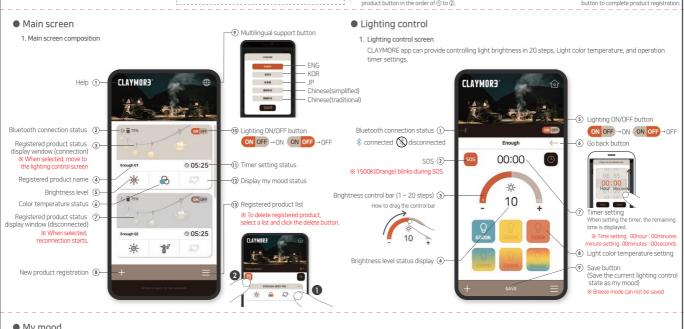


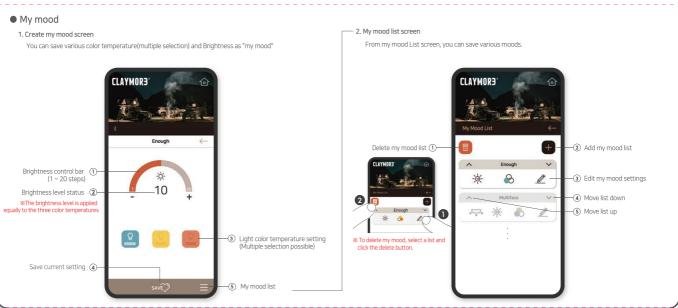
User Manual











5. Specification						
Product name	CLAYMORE Enough3					
Model No.	CLEN-03					
Color tempereture	Cool	Bright	Warm	Soft Warm	Orange	Breeze
	6500K	4500K	3000K	2500K	1500K	1500K~3000K
Blightness	230~2100Lm					
Size	2900×80×159mm					
Weight	401g					
Input	USB 5V 2A					

X Operating time may vary depending on the battery capacity and external environment

Designed by Prism in Korea / Made in China

Top part

Diffusion

Holding 7

Detach

Warranty

Item	CLAYMORE Enough3	
Model No.	CLEN-03	
Seller		
Date of Purchase		

 This product has passed strict quality control tests, If the product is not functioning properly, please contact an authorized service center. Free Service

Failure of the product under normal operating conditions during the warranty period will be repaired by Prism or authorized service center on free of charge Some shipping or handling charges may be involved.

2)Warranty period: 1 year.

Charged Service

Damage caused when the warranty period is over.
 Damage caused due to the user's mishandling, abuse, or improper operation.
 Damage caused by arbitrary or personal repair or disassemble in unauthorized service center.

 Damage from input electricity or cable defect. 5) Damage caused by natural disaste

CLAYMOR3

Prism Co., Ltd. eon-ro, Bupyeong-gu, Incheon, Republic of Korea light.com · www.prismlight.co.kr · info@prismlight.co.kr

[How to replace the diffusion filter]

Detach Hold the top of the filter to fix it, and turn it counterclockwise (to the left) with force.

Attach Insert the diffusion filter and turn it clockwise (to the right).

* If the diffusion filter is not easily detached, wear gloves with strong friction