BRT4000 SERIES

B-VENT GAS FIREPLACES





STANDARD FEATURES

- ♠ Available in 36" and 42" radiant (clean-face) models
- ♠ Both use 6" b-vent
- Millivolt (Remote-ready) or electronic ignition
- Dual tube burner creates dramatic yellow flames with glowing ember bed
- Detailed ceramic fiber "split oak" log set with log grate
- ♠ BRT43 White Stacked Refractory Panel Interior
- BRT45 White Herringbone Refractory Panel Interior
- Screens retract into hidden screen pockets
- Hidden gas controls with damper safety switch
- Durable textured powder coat finish
- ♠ Optional outside air kit for increased performance
- ♠ Optional remote controls available for all models
- ♠ Dual access pre-wired electrical J-box
- 4 20-year limited warranty

LINER






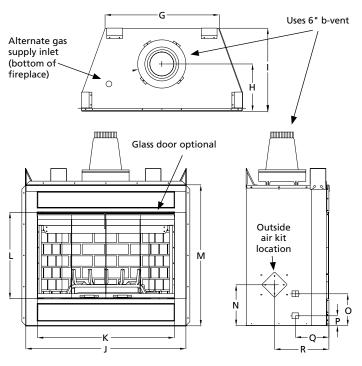
White Stacked

White Herringbone

EXTERIOR OPTIONS

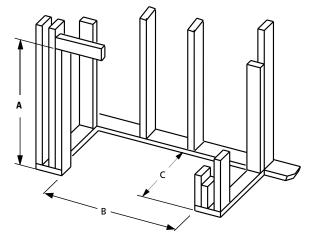


Bi-Fold Glass Doors or Fixed Glass Doors



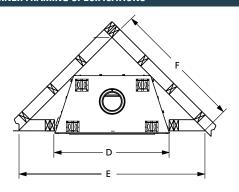
	BRT43/4536	BRT43/4542
G	29"	36"
Н	12"	14"
I	21-1/4"	23"
J	41"	48"
K	34-3/4"	42"
L	21"	24"
М	36"	40"
N	10-1/2"	12-1/2"
0	8-1/8"	8-1/8"
Р	2-1/2"	2-1/2"
Q	8-5/8"	10-1/2"
R	13-7/8"	14"

FINEFLAGE DIO — Listed to Ansi 221.50 as a decorative gas appliance.				
MODEL	FUEL	BTU/HR		
BRT4336	NG	40,000		
BRT4336	LP	40,000		
BRT4536	NG	40,000		
BRT4536	LP	40,000		
BRT4342	NG	45,000		
BRT4342	LP	45,000		
BRT4542	NG	45,000		
BRT4542	LP	45,000		



	BRT43/4536	BRT43/4542
Α	40-3/8"	44-3/8"
В	41-1/4"	48-1/4"
С	21-3/8"	23-1/8"

CORNER FRAMING SPECIFICATIONS



	BRT43/4536	BRT43/4542
D	41-1/4"	48-1/4"
Е	73-7/8"	83-7/8"
F	52-3/16"	59-5/16"

ON THE COVER: BRT4536 with White Herringbone Refractory Panel interior

IMPORTANT NOTES:

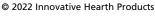
As with any fireplace, this appliance is extremely hot during operation. Read and understand all operating instructions before using this appliance. For further information, consult your dealer.

Local conditions, such as elevation, wind, vent configuration and choice of fuel will affect overall appearance of the fire and heating performance. Performance can also vary with home design and insulation, climate, condition and type of fuel used, appliance location, burn rate, accessories chosen, chimney installation and how the appliance is operated.

Diagrams, illustrations and photographs are not to scale—consult installation instructions. Product designs, materials, dimensions, specifications, colors and prices are subject to change or discontinuance without notice.



FIREPLACE RTIL Listed to ANSI 721 FO



785845M 03/22







